

Chipsmall Limited consists of a professional team with an average of over 10 year of expertise in the distribution of electronic components. Based in Hongkong, we have already established firm and mutual-benefit business relationships with customers from, Europe, America and south Asia, supplying obsolete and hard-to-find components to meet their specific needs.

With the principle of "Quality Parts, Customers Priority, Honest Operation, and Considerate Service", our business mainly focus on the distribution of electronic components. Line cards we deal with include Microchip, ALPS, ROHM, Xilinx, Pulse, ON, Everlight and Freescale. Main products comprise IC, Modules, Potentiometer, IC Socket, Relay, Connector. Our parts cover such applications as commercial, industrial, and automotives areas.

We are looking forward to setting up business relationship with you and hope to provide you with the best service and solution. Let us make a better world for our industry!



Contact us

Tel: +86-755-8981 8866 Fax: +86-755-8427 6832

Email & Skype: info@chipsmall.com Web: www.chipsmall.com

Address: A1208, Overseas Decoration Building, #122 Zhenhua RD., Futian, Shenzhen, China











FEATURES

- Unipolar DC operation
- Low power consumption
- Shock and vibration tolerant
- Captive core option (available on select models)
- AISI 400 Series stainless steel housing
- CE compliant
- Calibration certificate supplied with each unit

APPLICATIONS

- Factory floor automation
- Position feedback
- Data collection
- Process control
- Metrology
- Portable / battery powered measurements
- General industrial

DC-SE SERIES

General purpose DC LVDT

SPECIFICATIONS

- Single-Ended DC operation
- Low 6mA current consumption
- Stroke ranges from 0.1 to 6 inches
- 0.25% linearity
- Stainless steel housing
- Double magnetic shielding
- EMI/ESD protected
- 1 meter long shielded cable
- Captive core option

The DC-SE Series LVDTs operate on a single-ended DC power supply, and provide either a 0 to +5VDC or +1 to +6VDC output signal (wiring dependent) over their full range of displacement. The extremely linear and low noise output makes the DS-SE Series the perfect choice for interfacing to unipolar inputs of analog-to-digital converters, PLC's, and various data collection systems.

The DC-SE is internally regulated, thus providing immunity to line ripple and allowing operation from unregulated power sources of between 8.5 and 28VDC. The very low typical 6mA current draw is ideal for remote or battery powered applications. The highly stable oscillator provides excellent temperature performance throughout the operating temperature range, while synchronous demodulation insures superb noise rejection.

The built-in EMI/ESD protection and the shielded cable permit operation in noisy industrial environments, with double magnetic shielding providing the utmost protection from stray fields.

Like in most of our LVDTs, the DC-SE windings are vacuum impregnated with a specially formulated, high temperature, flexible resin, and the coil assembly is potted inside its housing with a two-component epoxy. This provides excellent protection against hostile environments such as high humidity, vibration and shock.

Available in a variety of stroke ranges from 0.1 to 6 inches, the DC-EC Series can be configured with a number of standard options including metric threaded core, guided core and small diameter/low mass core.

<u>Captive core option:</u> The DC-EC features an optional captive core design (available for most models) that greatly simplifies installation. The core rod and bearing assembly includes a Bronze bearing on the front end for self-alignment, while a PTFE sleeve allows low-friction travel through the stainless steel boreliner (spool tube). The core rod and the bearing assembly are both field serviceable.

PERFORMANCE SPECIFICATIONS

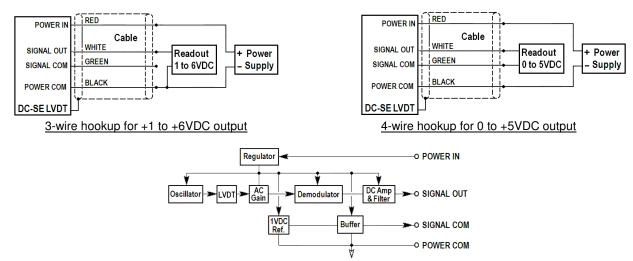
ELECTRICAL SPECIFICATIONS							
Parameter	DC-SE 100 DC-SE 250 DC-SE 500 DC-SE 1000 DC-SE 2000 DC-SE 4000 DC-SE 600						
Stroke range	0.10 [2.54]	0.25 [6.35]	0.50 [12.7]	1.0 [25.4]	2.0 [50.8]	4.0 [101.6]	6.0 [152.4]
Sensitivity, VDC/inch	50	20	10	5	2.5	1.25	0.833
Sensitivity, VDC/mm	1.97	0.787	0.394	0.197	0.098	0.0492	0.0328
Input voltage	+8.5 to +28V	DC					
Line regulation	1mV/VDC, m	aximum; 0.2m	nV/VDC, typic	al			
Input current	10mA maxim	um; 6mA typi	cal				
Output voltage	0 to +5VDC (4 wire), +1 to	+6VDC (3 wir	e) - Increases w	hen the core is o	displaced towards	the cable
Output current	5mA maximum						
Non-linearity	±0.25% of FR, maximum						
Output ripple & noise	10 mVRMS, maximum						
Stability	0.125% of FSO						
Temp. coefficient of sensitivity	0.028%/ºF [0.05%/C], maximum						
Frequency response	200 Hertz @ -3dB						
ENVIRONMENTAL SPECIFICATIONS & MATERIALS							
Temperature range	-13°F to +185°F [-25°C to 85°C] Operating; -65°F to +257°F [-55°C to 125°C] Survival						
Shock survival	250 g (11ms half-sine)						
Vibration tolerance	10 g up to 2kHz						
Housing material	AISI 400 Series stainless steel						
Electrical connection	Cable with 4 conductor, 28AWG, stranded copper, braided shield and polyurethane jacket, 39 inches [1 meter] long. Shield is connected to case.						
IEC 60529 rating	IP61						

Notes:

All values are nominal unless otherwise noted; Dimensions are in inch [mm] unless otherwise noted FR: Full Range is the stroke range, end to end; FR=S for 0 to S stroke range

FSO (Full Scale Output): Largest absolute value of the outputs measured at the ends of the range

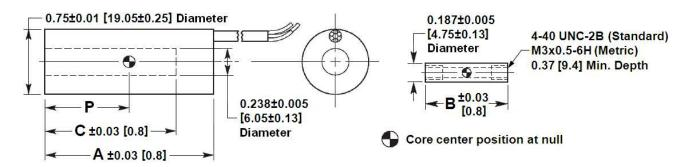
WIRING SCHEMATIC & BLOCK DIAGRAM



Important: NEVER connect SIG COM and PWR COM together; NEVER connect SIG COM to other DC-SE's

MECHANICAL SPECIFICATIONS - NON-CAPTIVE CORE (STANDARD)

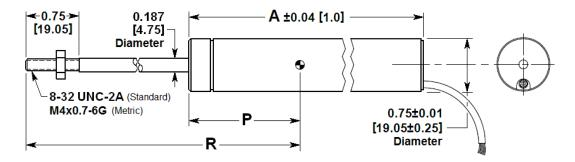
Parameter	DC-SE 100	DC-SE 250	DC-SE 500	DC-SE 1000	DC-SE 2000	DC-SE 4000	DC-SE 6000
Main body length	3.51	4.36	5.20	6.89	8.87	12.25	17.3
"A"	[89.2]	[110.7]	[132.1]	[175.0]	[225.3]	[311.2]	[439.4]
Core length	0.585	1.10	1.80	3.00	3.80	5.30	6.20
"B"	[14.9]	[27.9]	[45.7]	[76.2]	[96.5]	[134.6]	[157.5]
Length of bore	1.21	2.06	2.91	4.59	6.57	9.95	15.06
"C"	[30.7]	[52.2]	[73.8]	[116.7]	[166.8]	[252.8]	[382.5]
Center of core	0.51	0.93	1.35	2.20	3.19	4.88	7.56
position at null "P"	[13.0]	[23.6]	[34.3]	[55.9]	[81.0]	[124.0]	[192.0]
Body weight oz	2.54	3.21	3.39	4.38	6.25	8.33	10.48
[gram]	[72]	[91]	[96]	[124]	[177]	[236]	[297]
Core weight oz	0.035	0.11	0.18	0.28	0.35	0.53	0.64
[gram]	[1]	[3]	[5]	[8]	[10]	[15]	[18]



Dimensions are in inch [mm]

MECHANICAL SPECIFICATIONS - CAPTIVE CORE OPTION

Parameter	DC-SE 100	DC-SE 250	DC-SE 500	DC-SE 1000	DC-SE 2000	DC-SE 4000	DC-SE 6000
Main body length "A"	3.85	4.70	5.54	7.23	9.21	12.59	17.64
	[97.8]	[119.4]	[140.7]	[183.6]	[233.9]	[319.8]	[448.1]
Core rod position at null "R"	3.69	4.28	4.75	6.04	7.90	10.52	15.27
	[93.7]	[108.7]	[120.6]	[153.4]	[200.7]	[267.2]	[387.9]
Center of core position at null "P"	0.85	1.27	1.69	2.54	3.53	5.22	7.90
	[21.6]	[32.2]	[42.9]	[64.5]	[89.7]	[132.6]	[200.7]
Weight, oz [gram]	1.52 [43]	4.09 [116]	4.34 [123]	5.51 [156]	7.62 [216]	10.13 [287]	12.92 [366]



Dimensions are in inch [mm]

ORDERING INFORMATION

Description	Model	Part Number	
0.10 inch LVDT	DC-SE 100	02560990-000	
0.25 inch LVDT	DC-SE 250	02560991-000	
0.50 inch LVDT	DC-SE 500	02560992-000	
1 inch LVDT	DC-SE 1000	02560993-000	

Description	Model	Part Number		
2 inch LVDT	DC-SE 2000	02560994-000		
4 inch LVDT	DC-SE 4000	02560995-000		
6 inch LVDT	DC-SE 6000	02560996-000		

OPTIONS			
Metric threaded core (M3 x 0.5-6H)	xxxxxxxx-006		
Guided core	XXXXXXXX-010		
Small-diameter/low-mass core (consult factory for mass & dimensions)	xxxxxxxx-020		
Captive core	xxxxxxxx-200		

Note: Add multiple option dash numbers together to determine proper ordering suffix Example: DC-SE 1000, 1 inch stroke, with metric threaded and guided core, P/N 02560993-016

ACCESSORIES					
DC power supply (15VDC)	Model PSD 40-15	02291339-000			
Core connecting rod, 6 inches long, 4-40 threads		05282946-006			
Core connecting rod, 12 inches long, 4-40 threads		05282946-012			
Core connecting rod, 24 inches long, 4-40 threads		05282946-024			
Core connecting rod, 36 inches long, 4-40 threads		05282946-036			
Core connecting rod, 6 inches long, M3x0.5 metric threads		05282977-006			
Core connecting rod, 12 inches long, M3x0.5 metric threads		05282977-012			
Mounting block		04560950-000			

NORTH AMERICA

Measurement Specialties, Inc., a TE Connectivity company Tel: 800-522-6752

Email: customercare.frmt@te.com

EUROPE

Measurement Specialties (Europe), Ltd., a TE Connectivity Company Tel: 800-440-5100

Email: customercare.bevx@te.com

ASIA

Measurement Specialties (China) Ltd., a TE Connectivity company Tel: 0400-820-6015

Email: customercare.shzn@te.com

TE.com/sensorsolutions

Measurement Specialties, Inc., a TE Connectivity company.

Measurement Specialties, TE Connectivity, TE Connectivity (logo) and EVERY CONNECTION COUNTS are trademarks. All other logos, products and/or company names referred to herein might be trademarks of their respective owners.

The information given herein, including drawings, illustrations and schematics which are intended for illustration purposes only, is believed to be reliable. However, TE Connectivity makes no warranties as to its accuracy or completeness and disclaims any liability in connection with its use. TE Connectivity's obligations shall only be as set forth in TE Connectivity's Standard Terms and Conditions of Sale for this product and in no case will TE Connectivity be liable for any incidental, indirect or consequential damages arising out of the sale, resale, use or misuse of the product. Users of TE Connectivity products should make their own evaluation to determine the suitability of each such product for the specific application.

© 2015 TE Connectivity Ltd. family of companies All Rights Reserved.