

Chipsmall Limited consists of a professional team with an average of over 10 year of expertise in the distribution of electronic components. Based in Hongkong, we have already established firm and mutual-benefit business relationships with customers from, Europe, America and south Asia, supplying obsolete and hard-to-find components to meet their specific needs.

With the principle of "Quality Parts, Customers Priority, Honest Operation, and Considerate Service", our business mainly focus on the distribution of electronic components. Line cards we deal with include Microchip, ALPS, ROHM, Xilinx, Pulse, ON, Everlight and Freescale. Main products comprise IC, Modules, Potentiometer, IC Socket, Relay, Connector. Our parts cover such applications as commercial, industrial, and automotives areas.

We are looking forward to setting up business relationship with you and hope to provide you with the best service and solution. Let us make a better world for our industry!



Contact us

Tel: +86-755-8981 8866 Fax: +86-755-8427 6832

Email & Skype: info@chipsmall.com Web: www.chipsmall.com

Address: A1208, Overseas Decoration Building, #122 Zhenhua RD., Futian, Shenzhen, China







Mini50™ Unsealed Connector System

Delivering 50% space savings over traditional USCAR 0.64mm connectors with smaller terminals to fit more signals into vehicle interiors, the Mini50™ Unsealed Connector System is approved as the industry's only USCAR 050 interface

Features and Benefits


Addition of 2 circuit-size SMT headers and receptacles	Delivers the only two-circuit connector with a 0.50mm terminal interface in the industry. Tested to full USCAR specifications. Enhances design flexibility
Designed and tested to USCAR 050 specifications	Industry's only interface that meets USCAR 050 specifications. Offers from 4 to 24 circuits. Larger circuit versions also comply with USCAR specifications
50% smaller than USCAR 0.64mm unsealed interfaces	Minimizes PCB footprint for design flexibility and space saving
Independent secondary lock (ISL) terminal-retention feature	Secures terminal inside the housing; one piece design for applied cost savings
Orientation features molded into the header	Provides wire-routing and module-design flexibility for both vertical and right-angle connectors. Retains the header to the PCB during the soldering process
Board alignment and retention features	Simplifies header placement on the PCB and retains the header to the PCB during soldering operation(s). Protects adhesive joints during connector mating and unmating
High-temperature thermoplastic housings	Withstands infrared (IR) and wave lead-free solder processing per ES-40000-5013 Molex specification, up to a maximum temperature of +260°C
Female terminal wire grips for wires 0.35mm2 and smaller	Reduces wire size, and provides weight, space, and cost savings versus 0.64mm interfaces
Three polarization options	Enables limited customization and enforces like-to- like mating via three discrete mechanical, visual, and colored polarizations
CTX50 terminal wire grip design	Offers harness manufacturers the ability to reduce wire gauge sizes while maintaining retention strength
Connector position assurance (CPA) feature available	An optional mating assurance feedback device that prevents accidental un-mating

molex





Mini50™ Two-Circuit SMT Header and Receptacle



Approximate 51% reduction in frontal area for 4-circuit receptacle



Approximate 50% reduction in frontal area for 4-circuit right-angle header






Housing



20 Circuit Polarization A Housing



4 Circuit
Polarization A
SMT Header

Mini50™ Headers*





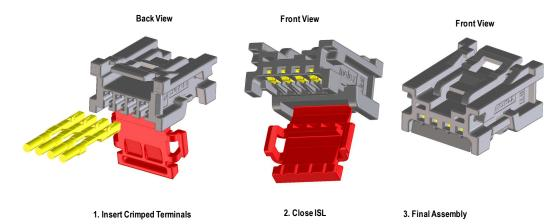


20 Circuit Polarization A Vertical Header

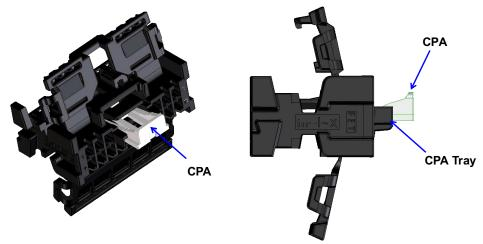
Mini50™ Unsealed Connector System



Mini50 Harness Assembly Complexity Reduction: The independent secondary lock (ISL) is molded as part of the housing, reducing the number of components and cost.

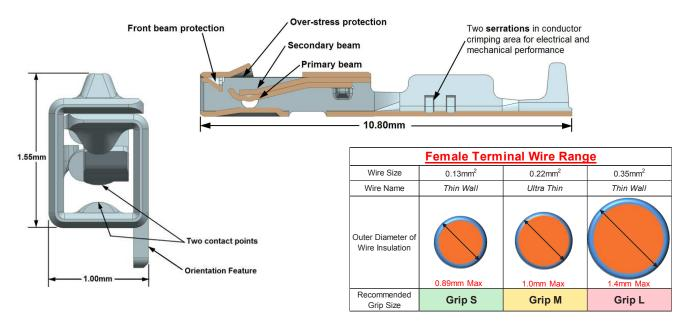


Product Improvements - Optional CPA Addition - this is available on all sizes from 4 to 24 circuits



CPA supporting features added to bridged receptacles

CTX50 Female Receptacle Terminal: All dimensions shown in millimeters



Mini50™ Unsealed **Connector System**

molex

USCAR 050 Specifications

Reference Information

Packaging:

Housings - Bulk pack

Terminals - Reel and loose piece

Mates With:

Receptacles Series: 34791, 34824

Vertical Headers Series: 34792, 34824, 34825

Right-Angle Header Series: 34793, 34912,

34826, 34897

Use With Terminals:

Female Series 560023

Designed in: Millimeters

Physical

Header Housings: High-Temperature Thermoplastic Receptacle Housings: High Temperature Thermoplastic

Contact: Copper (Cu) Alloy

Plating:

Contact Area — Tin (Sn)

Underplating — Nickel (Ni)

Wire Gauge: 0.13 to 0.35mm² (22 to 26 AWG) Insulation Diameter: 0.89 to 1.40mm (0.035 to 0.055")

Operating Temperature: -40 to +105°C

Electrical

Voltage (max.): 500V

Current (max.): 4.0A

Contact Resistance (max.): 20 Milliohms

Dielectric Withstanding Voltage (min.): 1500V AC

Isolation Resistance (min.): 100 Megohms

Electrical / Mechanical

Over-Current Loading: No Degradation

Durability (max.): 20 milliohms

Tin (Sn) Plating - 10 Cycles

High-Temperature Exposure ,1008 hours

(USCAR-2, GMW3191):

Post test resistance (max.) – 20 Milliohms @ 500V DC

Isolation resistance (max.) − 100 Megohms

Connector Retention Force (min.) = 60N

Temp / Humidity Cycling, 240 hours

(USCAR-2, GMW3191):

Post test resistance (max.) – 20 Milliohms @ 500V DC Isolation resistance (max.) - 100 Megohms

Connector Retention Force (max) = 60N

Terminal Retention (min.) = 30N

Thermal Shock; class 2, 300& 600 cycles (USCAR-2):

Post test resistance (max.) – 20 Milliohms @ 500V DC

Isolation resistance (max.) – 100 Megohms Connector Retention Force (max.) = 60N

Terminal Retention (min.) = 30N

Chemical Resistance: (RSA 36-05-019):

Post test resistance (max.) – 20 Milliohms @ 500V DC Isolation resistance (max.) - 100 Megohms Connector

Terminal Retention (min.) = 30N

Current Capability: (USCAR-2, Fiat 7-Z8260):

Temperature rise over ambient < 55C

Post test resistance (max.) – 20 Milliohms @ 500V DC

Terminal Retention (min.) = 30N

Terminal – Connector Insertion Force (USCAR-2, GMW3191):

Insertion Force (max.) = 5N

Primary Retention Force (min.) = 10N

Secondary Retention Force (min.) = 50N

Electrical / Mechanical

Mating Force (USCAR-2) (max.): 22N

Unmating Force (USCAR-2) (max.): 22N

Connector Drop Test: (USCAR-2, RSA 36-05-019):

Post test visual inspection

Connector Pry Resistance: (USCAR-2):

Post test resistance (max.) - 20 Milliohms @ 500V DC

Repetitive Mating / Unmating : (USCAR-2):

Post test resistance (max.) - 30 Milliohms @ 500V DC

Polarization Feature Effectiveness (USCAR-2):

min = 3* avg. mate force

Header Pin Retention (min.): 15N

Solderability Requirements: (SMES-152):

Dip Coat Method-min 95% coverage

Connector Heat Resistance: (ES-40000-5013):

Lead-free IR reflow processing = 3 cycles, max

temperature +260°C

Random Vibration with Thermal Cycling / Mechanical

Shock (Not Coupled to Engine): (USCAR-2,

GMW3191, RSA 36-05-019)

Random vibration with Thermal Cycling:

Post test resistance (max.) – 20 Milliohms @ 500V DC

Connector Retention Force (min.) = 60N

Corrosion Resistance: (USCAR-2, GMW3191, RSA 36-05-019) :

Post test resistance (max.) – 20 Milliohms @ 500V DC

Isolation resistance (max.) – 100 Megohms Connector

Connector Retention Force (min.) = 60N Terminal Retention (min.) = 30N

Applications

Automotive and Commercial Vehicle Transportation

Headliners

Clusters and Navigation

Radios

Cameras and Sensors

HVAC

Switches

Lighting Mirrors



Mirrors/Cameras



Interior Lighting



Cluster/Navigation



HVAC

Mini50™ Unsealed Connector System



Ordering Information

Receptacles

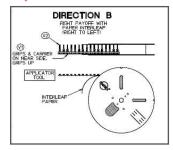
Series No.	Component	Row	Circuit Sizes
<u>34791</u>	Receptacles	Single	2, 4 and 8
<u>34824</u>		Dual	12, 16, 20 and 24
<u>34959</u>		Triple	34 and 38

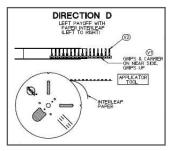
CTX50 Terminals

Series No.	Plating	Wire Gauge (mm²)	Wound Direction / Payoff Direction
<u>560023</u>	Receptacles	0.13, 0.22, 0.35	D=Left; B=Right *D-wound parts are maintained in sample plant

Note: Reference PS-34791-000 for all validated wire types.

Pay-Off Direction





Headers

Series No.	Component	Row	Circuit Sizes	Termination Style	Circuit Sizes
<u>34792</u>	-	Single	Vertical	Through-Hole	4 and 8
<u>34793</u>			Right Angle		
<u>34912</u>				SMT	2, 4 and 8
<u>34825</u>		Dual Headers Right An	Vertical	Through-Hole 12, 16, 20 and 24	
<u>34826</u>	Hoodere		Dight Anglo		12, 16, 20 and 24
34897	Headers		night Angle	SMT	
<u>34958</u>		Triple	Vertical	Through-Hole	34 and 38
<u>34961</u>			Right Angle		
<u>34960</u>			Two-Bay Stacked		68, 72 and 76
			Three-Bay Stacked		102, 106, 110 and 114

www.molex.com/link/mini50.html