

Chipsmall Limited consists of a professional team with an average of over 10 year of expertise in the distribution of electronic components. Based in Hongkong, we have already established firm and mutual-benefit business relationships with customers from, Europe, America and south Asia, supplying obsolete and hard-to-find components to meet their specific needs.

With the principle of "Quality Parts, Customers Priority, Honest Operation, and Considerate Service", our business mainly focus on the distribution of electronic components. Line cards we deal with include Microchip, ALPS, ROHM, Xilinx, Pulse, ON, Everlight and Freescale. Main products comprise IC, Modules, Potentiometer, IC Socket, Relay, Connector. Our parts cover such applications as commercial, industrial, and automotives areas.

We are looking forward to setting up business relationship with you and hope to provide you with the best service and solution. Let us make a better world for our industry!



Contact us

Tel: +86-755-8981 8866 Fax: +86-755-8427 6832

Email & Skype: info@chipsmall.com Web: www.chipsmall.com

Address: A1208, Overseas Decoration Building, #122 Zhenhua RD., Futian, Shenzhen, China










0603L Series





Agency Approvals

AGENCY	AGENCY FILE NUMBER						
c '%L °us	E183209						
A	R50119118						

Additional Information











Description

The 0603L Series PTC provides surface mount overcurrent protection for applications where space is at a premium and resettable protection is desired.

Features

- RoHS compliant, lead-free and halogen free
- Fast response to fault currents
- Compact design saves board space
- Low resistance
- Low-profile
- Compatible with high temperature solders

Applications

- USB peripherals
- Disk drives
- CD-ROMs
- Plug and play protection for motherboards and peripherals
- PDAs / digital cameras
- Game console port protection

Electrical Characteristics

Part Number	Marking	l hold	l trip	V _{max}	ax I max by the		200 AV		Maximum Time To Trip		Resist	tance	Agency Approvals	
rait Nullibel	Ivialking	(A)	(A)	(Vdc)	(A)	typ. (W)	Current (A)	Time (Sec.)	R _{min} (Ω)	R _{1max} (Ω)	c '91 2'us	Д TÜV		
0603L004	-	0.04	0.12	24	20	0.5	0.20	1.00	4.00	40.00	Х	Х		
0603L010	С	0.10	0.30	15	40	0.5	0.50	1.00	0.900	6.000	Х	Х		
0603L020	Н	0.20	0.50	9	40	0.5	1.00	0.60	0.550	3.500	X	Х		
0603L025	I	0.25	0.55	9	40	0.5	8.00	0.08	0.500	3.000	X	Х		
0603L035	F	0.35	0.75	6	40	0.5	8.00	0.10	0.200	1.000	X	Х		
0603L050	J	0.50	1.00	6	40	0.5	8.00	0.10	0.100	0.680	X	X		

I = Hold current: maximum current device will pass without tripping in 20°C still air.

Caution: Operation beyond the specified rating may result in damage and possible arcing and flame.

WARNING

- Users shall independently assess the suitability of these devices for each of their applications
- Operation of these devices beyond the stated maximum ratings could result in damage to the devices and lead to electrical arcing and/or fire
- These devices are intended to protect against the effects of temporary over-current or over-temperature conditions and are not intended to perform as protective devices where such conditions are expected to be repetitive or prolonged in duration
- Exposure to silicon-based oils, solvents, electrolytes, acids, and similar materials can adversely affect the performance of these PPTC devices
- These devices undergo thermal expansion under fault conditions, and thus shall be provided with adequate space and be protected against mechanical stresses
- Circuits with inductance may generate a voltage (L di/dt) above the rated voltage of the PPTC device.

I trip = Trip current: minimum current at which the device will trip in 20°C still air.

V max = Maximum voltage device can withstand without damage at rated current (I max)

 I_{max} = Maximum fault current device can withstand without damage at rated voltage (V_{max})

 P_d = Power dissipated from device when in the tripped state at 20°C still air.

R min = Minimum resistance of device in initial (un-soldered) state.

R _{1max} = Maximum resistance of device at 20°C measured one hour after tripping or reflow soldering of 260°C for 20 sec.

POLY-FUSE® Resettable PTCs

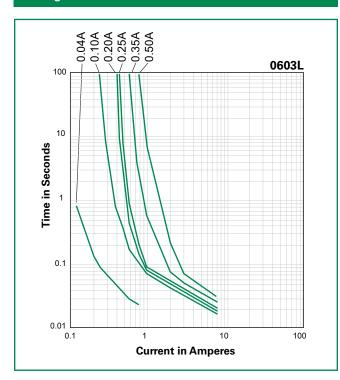
Surface Mount > 0603L Series

Temperature Reratir	ıg								
			Ambient (Operation Te	mperature				
	-40°C	-20°C	0°C	20°C	40°C	50°C	60°C	70°C	85°C
Part Number	Hold Current (A)								
0603L004	0.052	0.048	0.044	0.040	0.032	0.028	0.024	0.020	0.012
0603L010	0.13	0.12	0.11	0.10	0.08	0.07	0.06	0.05	0.03
0603L020	0.27	0.25	0.23	0.20	0.17	0.14	0.12	0.10	0.07
0603L025	0.32	0.29	0.27	0.25	0.21	0.18	0.16	0.14	0.10
0603L035	0.47	0.41	0.38	0.35	0.29	0.26	0.24	0.20	0.14

0.50

Average Time Current Curves

0603L050



0.67

0.59

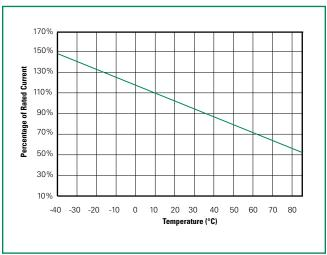
0.54

The average time current curves and Temperature Rerating curve performance is affected by a number or variables, and these curves provided as guidance only. Customer must verify the performance in their application.

Temperature Rerating Curve

0.37

0.41



0.34

0.29

0.20

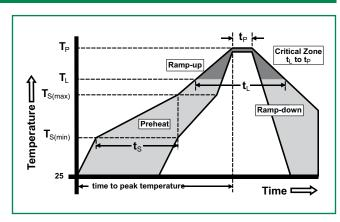
Note:

Typical Temperature rerating curve, refer to table for derating data



Soldering Parameters

Profile Feature	Pb-Free Assembly			
Average Ramp-Up	3°C/second max			
	Temperature Min (T _{s(min)})	150°C		
Pre Heat:	Temperature Max (T _{s(max)})	200°C		
	Time (Min to Max) (t _s)	60 – 180 secs		
Time Maintained	Temperature (T _L)	217°C		
Above:	Temperature (t _L)	60 – 150 seconds		
Peak / Classification	on Temperature (T _P)	260 ^{+0/-5} °C		
Time within 5°C of Temperature (t _p)	20 - 40 seconds			
Ramp-down Rate	6°C/second max			
Time 25°C to pea	8 minutes Max.			



- All temperature refer to topside of the package, measured on the package body surface
- If reflow temperature exceeds the recommended profile, devices may not meet the performance requirements
- Recommended reflow methods: IR, vapor phase oven, hot air oven, N₂ environment for lead
- Recommended maximum paste thickness is 0.25mm (0.010inch)
- Devices can be cleaned using standard industry methods and solvents
- Devices can be reworked using the standard industry practices

Physical Specifications

Terminal Material	Solder-Plated Copper (Solder Material: Matte Tin (Sn))
Lead Solderability	Meets EIA Specification RS186-9E, ANSI/J-STD-002, Category 3.

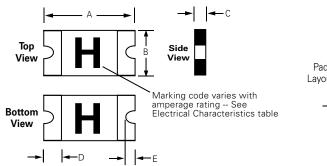
Environmental Specifications

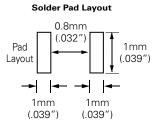
Operating/Storage Temperature	-40°C to +85°C
Maximum Device Surface Temperature in Tripped State	125°C
Passive Aging	+85°C, 1000 hours -/+10% typical resistance change
Humidity Aging	+85°C, 85% R.H.,100 hours -/+15% typical resistance change
Thermal Shock	MIL-STD-202, Method 107 +85°C/-40°C 20 times -30% typical resistance change
Solvent Resistance	MIL-STD-202, Method 215 No change
Vibration	MIL-STD-883, Method 2007, Condition A No change
Moisture Sensitivity Level	Level 1, J-STD-020

POLY-FUSE® Resettable PTCs

Surface Mount > 0603L Series

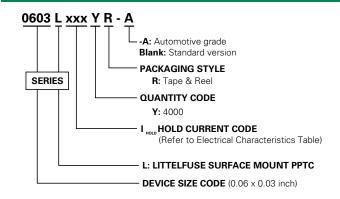
Dimensions





		A	4		В			С			D				Е					
Part Number	In	ch	m	m	ln	ch	m	m	In	ch	m	m	In	ch	m	m	In	ch	m	m
r tarrisor	Min	Max																		
0603L004	.055	.071	1.40	1.80	.024	.039	0.60	1.00	.016	.030	0.40	0.75	.006	.020	0.15	0.50	.004	.016	0.10	0.40
0603L010	.055	.071	1.40	1.80	.024	.039	0.60	1.00	.016	.030	0.40	0.75	.006	.020	0.15	0.50	.004	.016	0.10	0.40
0603L020	.055	.071	1.40	1.80	.024	.039	0.60	1.00	.016	.030	0.40	0.75	.006	.020	0.15	0.50	.004	.016	0.10	0.40
0603L025	.055	.071	1.40	1.80	.024	.039	0.60	1.00	.016	.030	0.40	0.75	.006	.020	0.15	0.50	.004	.016	0.10	0.40
0603L035	.055	.071	1.40	1.80	.024	.039	0.60	1.00	.030	.061	0.75	1.55	.006	.020	0.15	0.50	.004	.016	0.10	0.40
0603L050	.055	.071	1.40	1.80	.024	.039	0.60	1.00	.030	.061	0.75	1.55	.006	.020	0.15	0.50	.004	.016	0.10	0.40

Part Ordering Number System



Packaging

Part Number	Ordering Number	Halogen Free	I _{hold} (A)	I _{hold} Code	Packaging Option	Quantity	Quantity & Packaging Codes
0603L004	0603L004YR	Yes	0.04	004	Tape and Reel	4000	YR
0603L010	0603L010YR	Yes	0.10	010	Tape and Reel	4000	YR
0603L020	0603L020YR	Yes	0.20	020	Tape and Reel	4000	YR
0603L025	0603L025YR	Yes	0.25	025	Tape and Reel	4000	YR
0603L035	0603L035YR	Yes	0.35	035	Tape and Reel	4000	YR
0603L050	0603L050YR	Yes	0.50	050	Tape and Reel	4000	YR



Tape and Reel Specifications

TAPE SPECIFICATIONS: EIA-481-1 (mm)								
	0603L004 0603L010 0603L020 0603L025	0603L035 0603L050						
W	8.0+/- 0.30	8.0+/- 0.30						
F	3.5+/- 0.05	3.5+/- 0.05						
E,	1.75+/- 0.10	1.75+/- 0.10						
D _o	1.55+/- 0.05	1.55+/- 0.05						
Т	0.20+/- 0.10	0.20+/- 0.10						
K _o	0.72+/- 0.10	0.96+/- 0.10						
Leader min.	390	390						
Trailer min.	160	160						

	DIMENSIONS: 481-1 (mm)
С	Ø178+/-1.0
D	Ø60.2+/- 0.5
Н	11.0+0.5
w	9.0+/-1.5

Tape and Reel Diagram

