

Chipsmall Limited consists of a professional team with an average of over 10 year of expertise in the distribution of electronic components. Based in Hongkong, we have already established firm and mutual-benefit business relationships with customers from, Europe, America and south Asia, supplying obsolete and hard-to-find components to meet their specific needs.

With the principle of "Quality Parts, Customers Priority, Honest Operation, and Considerate Service", our business mainly focus on the distribution of electronic components. Line cards we deal with include Microchip, ALPS, ROHM, Xilinx, Pulse, ON, Everlight and Freescale. Main products comprise IC, Modules, Potentiometer, IC Socket, Relay, Connector. Our parts cover such applications as commercial, industrial, and automotives areas.

We are looking forward to setting up business relationship with you and hope to provide you with the best service and solution. Let us make a better world for our industry!



Contact us

Tel: +86-755-8981 8866 Fax: +86-755-8427 6832

Email & Skype: info@chipsmall.com Web: www.chipsmall.com

Address: A1208, Overseas Decoration Building, #122 Zhenhua RD., Futian, Shenzhen, China









SlimSeal SSL Connector

The SlimSeal SSL connectors are low profile, single row connectors developed for indoor and outdoor LED lighting applications. These connectors provide low power, sealed solutions for free hanging, wire-to-wire interconnects and for robust, stable electrical and mechanical wire-to-board connections used in solid state lighting.



SlimSeal SSL Connector



LIGHTING APPLICATIONS





Channel/Sign

Emergency





Digital Signage

Architectural





Street & Stadium

Commercial Refrigeration

KEY FEATURES

- Available in 1, 2, 3 & 4 positions for use in various lighting and control applications
- 1 position designed for daisy chaining adjacent LED modules in a single fixture
- SMT and thru hole versions permits assembly to SMT metal clad & FR4 thru hole pc boards
- Polarized connections eliminates the possibility of mis-mating connectors
- Positive integral latching prevents inadvertent unmating of connectors
- Pre-assembled seals & wire guides reduces assembly time
- IP67 seal rating for outdoor and commercial refrigeration lighting applications

ELECTRICAL

Operating Current: 5 AMPS (18-20 AWG) & 3.5 AMPS (22-24 AWG)

Maximum Operating Voltage: 400VAC / 400VDC

Dielectric Withstanding Voltage: 1800 VAC

MECHANICAL

Number of positions: 1, 2, 3 and 4

Operating Temperature: -40°C to 105°C

Seal Rating: IP67

Durability: 30 mating cycles

MATERIALS

Housings: UL 94 VO rated high temperature resistant thermoplastic

Receptacle Contacts: Tin Plated Copper Alloy

Tab Contacts : Tin Plated Brass Integral Seals : Silicone Rubber

STANDARDS AND SPECIFICATIONS

UL 1977, CSA C22.2 No. 182.3

TE Application Specification: 114-13261

TE Product Specification: 108-2391

Exposure: UL 746C F1 (suitable for outdoor use, wire-to-wire only)

APPLICATION TOOLING

18-20 AWG Tab and Receptacle Terminals

PART NUMBER	Hand Tool HDI Applicator-Bench Terminator			
2063957-1	Hand Tool			
1530177-2	HDI Applicator-Bench Terminator			
1530177-1	HDI Applicator-Leadmaker			

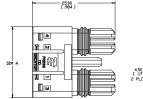
22-24 AWG Tab and Receptacle Terminals

PART NUMBER	DESCRIPTION			
2063956-1	Hand Tool			
1530178-2	HDI Applicator-Bench Terminator			
1530178-1	HDI Applicator-Leadmaker			

PRODUCT DIMENSIONS cont.

Free Hanging Plug Assembly





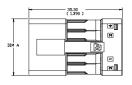


Exploded View	
INTERFACE— SEALS	
HOUSING—	
VIRE SEALS	
WIRE GUIDE	
PLUG ASSEMBLY EXPLIDED VIEV	

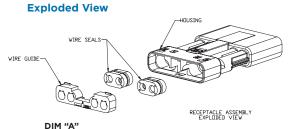
PART NUMBER	POSITION SIZE	DESCRIPTION	DIM "A"	
NEW 2154854-1 1		Plug Assembly	6.52 [.257]	
2106135-2 2		Plug Assembly	14.40 [.567]	
2106135-3 3		Plug Assembly	17.90 [.705]	
2106135-4	4	Plug Assembly	21.40 [.843]	

Free Hanging Receptacle Assembly





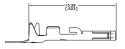




PART NUMBER POSITION SIZE		DESCRIPTION	DIM "A"
NEW 2154852-1 1		Receptacle Assembly	6.52 [.257]
2106136-2 2		Receptacle Assembly	14.40 [.567]
2106136-3	2106136-3 3		17.90 [.705]
2106136-4 4		Receptacle Assembly	21.40 [.843]

DESCRIPTION

Receptacle Contact



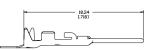
PART NUMBER	DESCRIPTION
2106123-1	18-20 AWG Receptacle Terminal
2106123-2	18-20 AWG Receptacle Terminal (Loose Piece)
1-2106123-1	22-24 AWG Receptacle Terminal
1-2106123-2	22-24 AWG Receptacle Terminal (Loose Piece)

Cable Assemblies

PART NUMBER POSITION

1	101.60 [4.000] Plug Cable Assembly
2	101.60 [4.000] Plug Cable Assembly
3	101.60 [4.000] Plug Cable Assembly
4	101.60 [4.000] Plug Cable Assembly
	1 2 3 4

Tab Contact



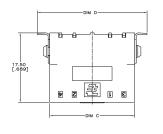
PART NUMBER	DESCRIPTION
2106124-2	18-20 AWG Tab Terminal
2106124-9	18-20 AWG Tab Terminal (Loose Piece)
2-2106124-2	22-24 AWG Tab Terminal
2-2106124-7	22-24 AWG Tab Terminal (Loose Piece)

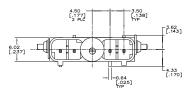
	PART NUMBER POSITION		DESCRIPTION
NE	<u>V</u> 2106391-1	1	101.60 [4.000] Receptacle Cable Assembly
	2106391-2	2	101.60 [4.000] Receptacle Cable Assembly
	2106391-3	3	101.60 [4.000] Receptacle Cable Assembly
-	2106391-4	4	101.60 [4.000] Receptacle Cable Assembly

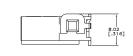


PRODUCT DIMENSIONS

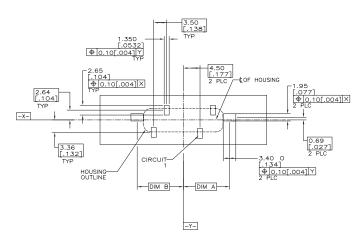
Vertical SMT Header





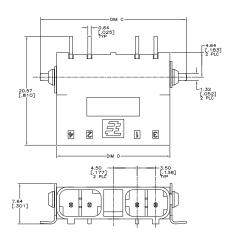


Recommended PCB Layout

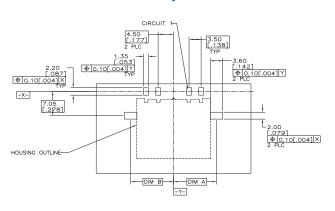


PART NUMBER	POSITION SIZE	DESCRIPTION	DIM "A"	DIM "B"	DIM "C"	DIM "D"
2106053-2	2	SMT Vertical Header	8.96 [.353]	8.96 [.353]	14.40 [.567]	20.65 [.813]
2106053-4	3	SMT Vertical Header	12.46 [.491]	8.96 [.353]	17.90 [.705]	24.15 [.951]
2106053-6	4	SMT Vertical Header	12.46 [.491]	12.46 [.491]	21.40 [.843]	27.65 [1.089]

Right Angle SMT Header



Recommended PCB Layout

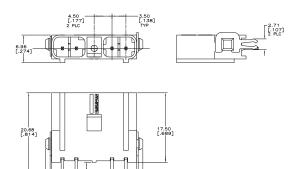


PART NUMBER	POSITION SIZE	DESCRIPTION	DIM "A"	DIM "B"	DIM "C"	DIM "D"
2106056-2	2	SMT Right Angle Header	8.96 [.353]	8.96 [.353]	20.61 [.811]	14.40 [.567]
2106056-5	3	SMT Right Angle Header	12.46 [.491]	8.96 [.353]	24.11 [.949]	17.90 [.705]
2106056-8	4	SMT Right Angle Header	12.46 [.491]	12.46 [.491]	27.61 [1.087]	21.40 [.843]

PRODUCT DIMENSIONS cont.

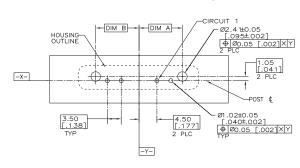
Vertical Thru Hole Header

3.18 [.125] TYP



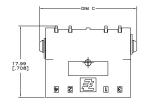
L_{2.88} [.113] 2 PLC

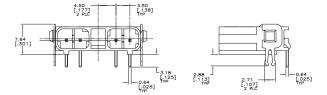
Recommended PCB Layout



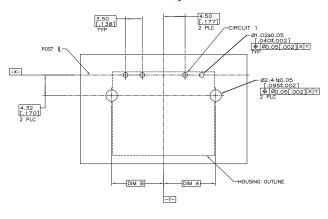
PART NUMBER	POSITION SIZE	DESCRIPTION	DIM "A"	DIM "B"	DIM "C"
2106112-2	2	Vertical Thru Hole Header	7.42 [.292]	7.42 [.292]	17.54 [.691]
2106112-4	3	Vertical Thru Hole Header	10.92 [.430]	7.42 [.292]	21.04 [.828]
2106112-6	4	Vertical Thru Hole Header	10.92 [.430]	10.92 [.430]	24.54 [.966]

Right Angle Thru Hole Header





Recommended PCB Layout



PART NUMBER	POSITION SIZE	DESCRIPTION	DIM "A"	DIM "B"	DIM "C"
2106111-2	2	Right Angle Thru Hole Header	7.42 [.292]	7.42 [.292]	17.54 [.691]
2106111-4	3	Right Angle Thru Hole Header	10.92 [.430]	7.42 [.292]	21.04 [.828]
2106111-6	4	Right Angle Thru Hole Header	10.92 [.430]	10.92 [.430]	24.54 [.966]

Questions to ask at design in

What wire gauge and insulation type will you be using?

The connectors accepts 18 -20 AWG and 22 - 24 AWG stranded wire with a wire varying maximum insulation outside diameters per wire gauge.

What special retention mechanisms are available to ensure stability on the printed circuit board?

The vertical and right angle SMT headers have surface mount hold downs whereas the vertical and right angle thru hole headers have board locks to provide stability during mating and un-mating.

What prevents the connectors from being disconnected unintentionally?

The connectors are snag resistant and have an integral, flush mounted, actuated latch that prevents inadvertent un-mating of the connectors

Is your manufacturing process automated?

The SMT headers are manufactured in high temperature material for reflow processing and tape and reel packaged for high speed SMT processing.

What application tooling options are available?

Hand tools are available for product evaluation and/or low volume production using loose piece terminals. Applicators are available for mid to high volume production terminals on reel using bench top semi-automatic presses or fully automated lead makers.

What mechanical and electrical testing has the connectors been subjected to?

The TE Product Specification 108-2391 provides a summary of the test groups, sequences and results that the product was subjected to during product qualification testing.

What version of the header assemblies, vertical or right angle, are more widely accepted?

Right angle surface mount headers are more often chosen because they provide a more robust, low profile connection to the printed circuit board. Vertical headers are chosen if limited space is available to mate the plug connection in the final assembly

FOR MORE INFORMATION: te.com/lighting

TE Technical Support Center

interner: te.com/help USA: +1 (800) 522-6752 +1 (905) 475-6222 Canada: +52 (0) 55-1106-0800 Latin/S. America: +54 (0) 11-4733-2200 Germany: +49 (0) 6251-133-1999 UK: +44 (0) 800-267666 +33 (0) 1-3420-8686 France: Netherlands: +31 (0) 73-6246-999 China: +86 (0) 400-820-6015

Part numbers in this brochure are RoHS Compliant*, unless marked otherwise.

*as defined www.te.com/leadfree

te.com

© 2014 TE Connectivity Ltd. family of companies. All Rights Reserved 4-1773455-9 PDF JG8 06/2014

TE Connectivity, TE connectivity (logo) and TE (logo) are trademarks. Other logos, product and/or company names might be trademarks of their respective owners.

