imall

Chipsmall Limited consists of a professional team with an average of over 10 year of expertise in the distribution of electronic components. Based in Hongkong, we have already established firm and mutual-benefit business relationships with customers from, Europe, America and south Asia, supplying obsolete and hard-to-find components to meet their specific needs.

With the principle of "Quality Parts, Customers Priority, Honest Operation, and Considerate Service", our business mainly focus on the distribution of electronic components. Line cards we deal with include Microchip, ALPS, ROHM, Xilinx, Pulse, ON, Everlight and Freescale. Main products comprise IC, Modules, Potentiometer, IC Socket, Relay, Connector. Our parts cover such applications as commercial, industrial, and automotives areas.

We are looking forward to setting up business relationship with you and hope to provide you with the best service and solution. Let us make a better world for our industry!



Contact us

Tel: +86-755-8981 8866 Fax: +86-755-8427 6832 Email & Skype: info@chipsmall.com Web: www.chipsmall.com Address: A1208, Overseas Decoration Building, #122 Zhenhua RD., Futian, Shenzhen, China



ethertronics°

PRODUCT BRIEF: 802.11a

Part No. 1001430, 1001388

Prestta[™] Standard 802.11a 5GHz



Ethertronics' Prestta series of Isolated Magnetic Dipole™ (IMD) embedded antennas address the challenges facing today's product designers. IMD's high performance and isolation characteristics offer better connectivity and minimal interference. Prestta antennas can be used in a variety of applications in-cluding:

- Handsets
- Video Bridges
- Gateway, Access Points
- Tablets
- M2M
- Automatic Meter Reading
- Healthcare
- Point of Sale

TECHNOLOGY ADVANTAGES



Stays in Tune

IMD antenna technology provides superior RF field containment, resulting in less interaction with surrounding components. Ethertronics IMD antennas **resist de-tuning**; providing a robust radio link regardless of the usage position.

Prestta antennas use patented IMD technology in a stamped metal configuration to provide high performance. IMD antennas requires a smaller design keep-out area, carry lower program development risk which yields a quicker time-to-market, without sacrificing RF performance.



KEY BENEFITS

DESIGN ADVANTAGES

Reduced Costs and Time-to-Market

• Standard antenna eliminates design fees and cycle time associated with a custom solution; getting products to market faster.

Greater Flexibility with Unique Form Factors

- Ethertronics' IMD technology helps you deliver more advanced ergonomic designs without adverse impact on product performance.
- SMD mountable design enables faster and lower cost manufacturing.

RoHS Compliant

• Ethertronics' antennas are fully compliant with the European RoHS Directive 2011/65/EU.

END USER ADVANTAGES

Unique Form Factors Support Advanced Industrial Designs

• Smaller, more efficient IMD embedded antennas break through restrictive design rules and provide new freedom in component placement.

Superior Range

 Better antenna function means longer range and greater sensitivity to critically precise signals delivering greater customer satisfaction while building brand loyalty.

SERVICE AND SUPPORT

Extensive RF Experience

• Our Prestta antennas are supported by documentation, and when needed, by the expertise of RF engineers who have integrated hundreds of antenna designs into wireless devices.

Global Operations & Design Support

• Ethertronics' global operations supports an integrated network of design centers that can take projects from concept to production.

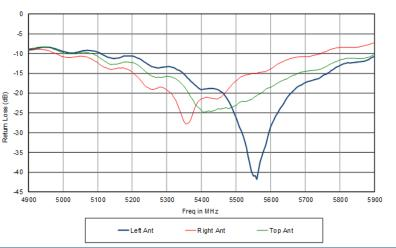
PRELIMINARY PRODUCT BRIEF: 802.11a Antenna

Ethertronics' 802.11a Internal (Embedded) Antenna Specifications. Below are the typical specs for a 802.11a MiMo 2x2 application.

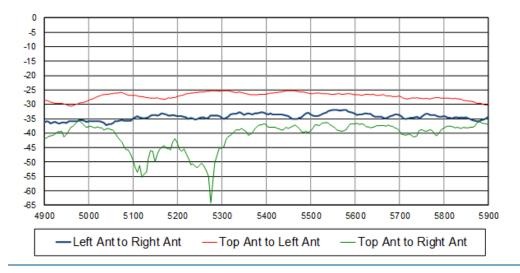
Electrical Specifications Typical Characteristics Measurements taken on a 3"x3" ground plane.		Top Antenna P/N 1001430 4900-5900 MHz	Left Antenna P/N 1001430 4900-5900 MHz	Right Antenna P/N 1001388 4900-5900 MHz
	Peak Gain	< 7dBi	< 6 dBi	< 5dBi
	Average Efficiency	70%	65 %	60 %
	Return Loss in dB	-8dB max	-8dB max	-8dB max
	Feed Point Impedance	50 ohms unbalanced	50 ohms unbalanced	50 ohms unbalanced
	Power Handling	2 Watt CW	2 Watt CW	2 Watt CW
	Polarization	Linear	Linear	Linear
Mechanical Specifications	Maximum Dimensions	Antenna Assembly is Surface Mounted onto main PCB.		
	Mechanical Mounting			
	RF Mounting			

Typical Board Setup and Return Loss in dB





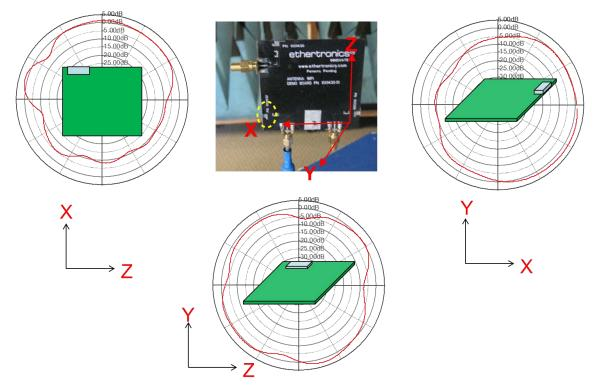
Typical Isolation in dB between each antenna



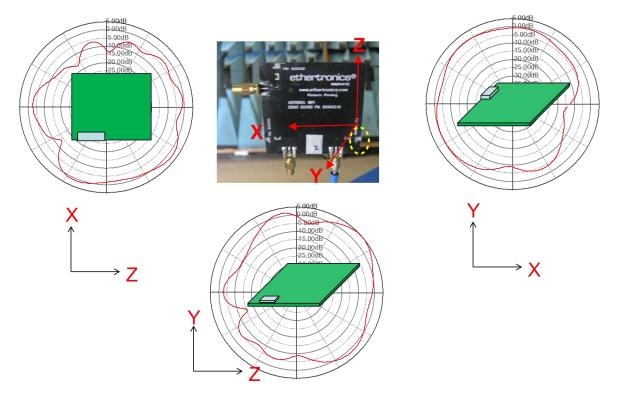
Isolation between each of the three antennas is below –25dB.

ETHERTRONICS

LEFT Antenna Radiation Patterns @ 5250MHz, Demo board PCB size is 3" x 3"

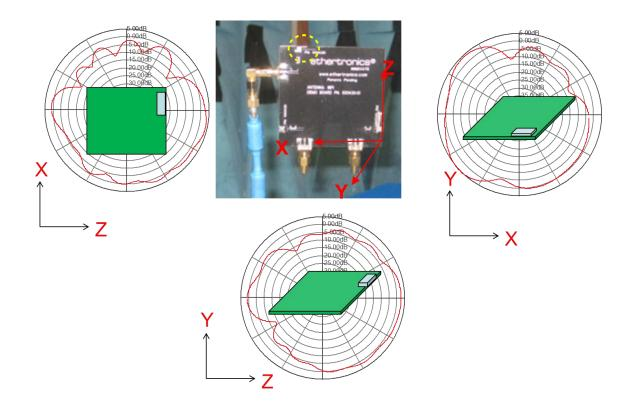


RIGHT Antenna Radiation Patterns @ 5250MHz, Demo board PCB size is 3" x 3"

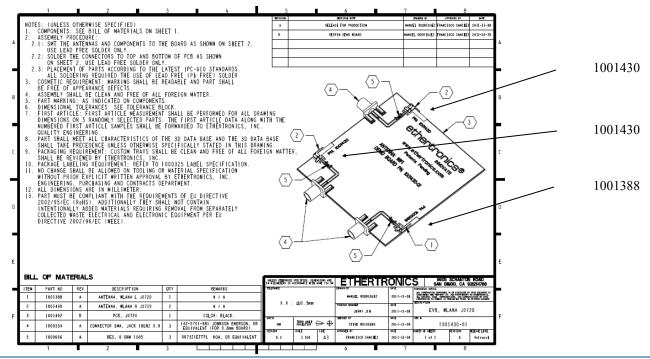


ETHERTRONICS

TOP Antenna Radiation Patterns @ 5250MHz, Demo board PCB size is 3" x 3"

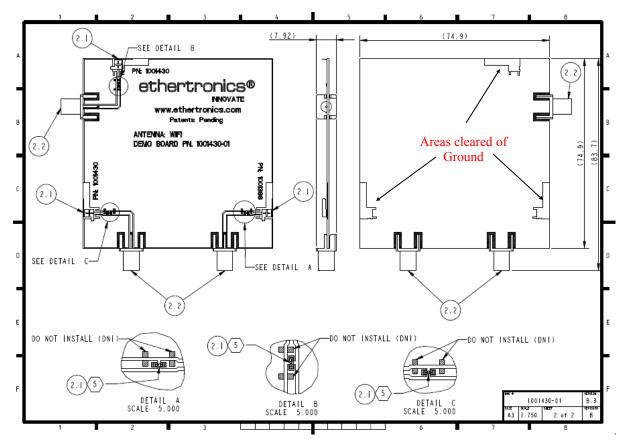


Antenna Set Configuration



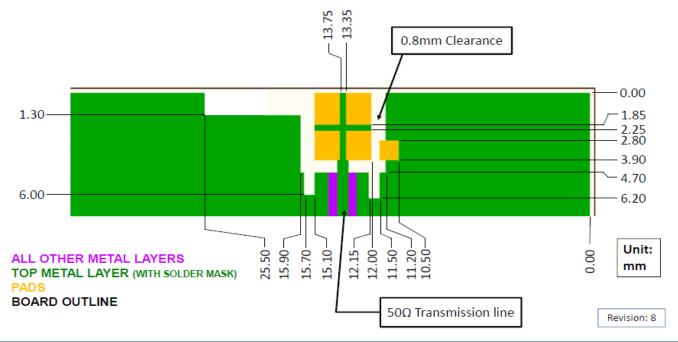
ETHERTRONICS

Dimensions on the Demo Board and Clearance areas



PCB Layout Dimensions

PCB Layout for PN 1001388 (Mirror image apply for PN 1001430)

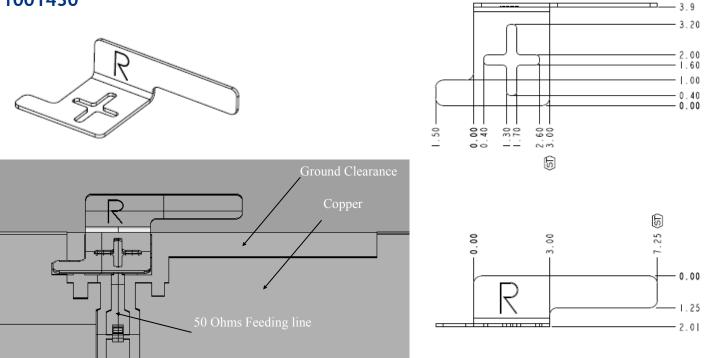


ETHERTRONICS

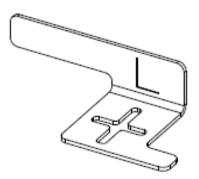
PRODUCT: 802.11a Antenna

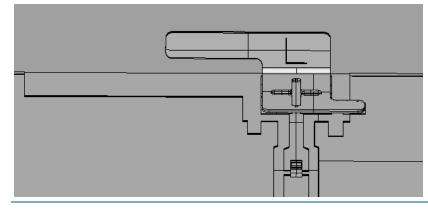
Antenna Dimensions

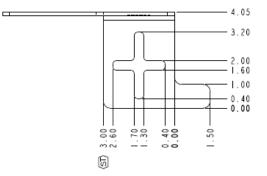
1001430

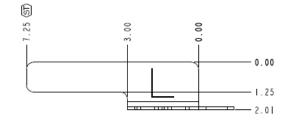


1001388









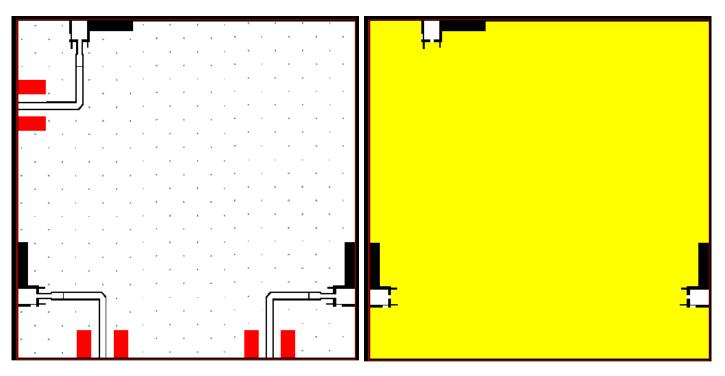
ETHERTRONICS

PRODUCT: 802.11a Antenna

To optimize designs using Ethertronics' Prestta[™] Application antenna, the PCB should use the recommended land pattern shown in the Figures below. The land patterns are composed of a 50 ohm line connected to each antenna feed point (1 feed, 1 ground). The feed line can either be connected to a 50 ohm transmission line or a 50 ohm coaxial cable. Ground clearance around and under the antenna, as shown in the PCB layout below, is recommended in order

TOP Metallic Layer Layout

BOTTOM Metallic Layer Layout



© 2015 Ethertronics. All rights reserved. Ethertronics, the Ethertronics logo, shaping antenna technology, Presta, Isolated Magnetic Dipole and the iMD logo are trademarks of Ethertronics. All other trademarks are the property of their respective owners. Specifications subject to change and are dependent upon actual implementation. 1001430 1001388 16Dec2015