

Chipsmall Limited consists of a professional team with an average of over 10 year of expertise in the distribution of electronic components. Based in Hongkong, we have already established firm and mutual-benefit business relationships with customers from, Europe, America and south Asia, supplying obsolete and hard-to-find components to meet their specific needs.

With the principle of "Quality Parts, Customers Priority, Honest Operation, and Considerate Service", our business mainly focus on the distribution of electronic components. Line cards we deal with include Microchip, ALPS, ROHM, Xilinx, Pulse, ON, Everlight and Freescale. Main products comprise IC, Modules, Potentiometer, IC Socket, Relay, Connector. Our parts cover such applications as commercial, industrial, and automotives areas.

We are looking forward to setting up business relationship with you and hope to provide you with the best service and solution. Let us make a better world for our industry!



# Contact us

Tel: +86-755-8981 8866 Fax: +86-755-8427 6832

Email & Skype: info@chipsmall.com Web: www.chipsmall.com

Address: A1208, Overseas Decoration Building, #122 Zhenhua RD., Futian, Shenzhen, China









# Flavus 2.4 GHz Snap-In Antenna

**Product Specification** 

### 1 Features

- Designed for 2.4 GHz applications [Bluetooth™, WiFi™ (802.11b/g), Zigbee™, WiMedia™ etc.]
- · Intended for Snap-In mounting
- · Supplied in trays

# 2 Description

The Flavus antenna is intended for use with all 2.4 GHz applications. The antenna is a halfwave type and this makes the antenna less sensitive to ground and surrounding components and facilitates easy antenna placement on the PCB. The antenna uses plastic snap ins to attach to the PCB, no need for soldering.

# 3 Application

- · Industrial applications
- · Network nodes
- · Access points
- Portable PCs
- · Wireless cable modems





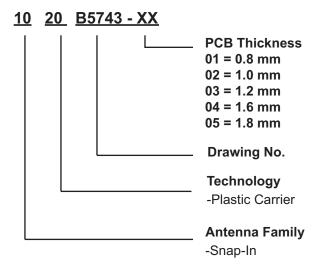


# **Contents**

1 Features	1
2 Description	1
3 Application	1
4 Model name	3
5 General data	3



### 4 Model name



## 5 General data

Product Name	Flavus 2.4 GHz	
Article No.	1020B5743-0105	
Frequency	2.4-2.5 GHz	
Polarization	Linear	
Operating temperature	-40 to + 85 degC	
Impedance	50 Ohm	
Weight	0.6 gram	
Antenna type	Snap-in	

### **6 Electrical characteristics**

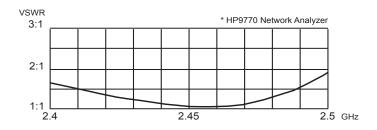
	Characteristics			Conditions*
	Min	Тур	Max	Conditions
Peak Gain	3.5 dBi	4.0 dBi	4.3 dBi	Frequency 2.4-2.5 GHz,
Efficiency	62%	65%	66%	Measured in 3D chamber (near field)
VSWR	1.2:1	1.5:1	2.1:1	Frequency 2.4-2.5 GHz, Measured in Network Analyzer

<sup>\*</sup>Note all data provided in this table are based on the Antenova reference board

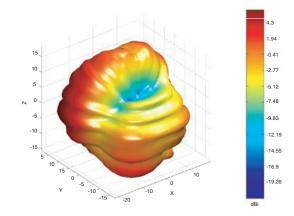


# 7 Electrical performance

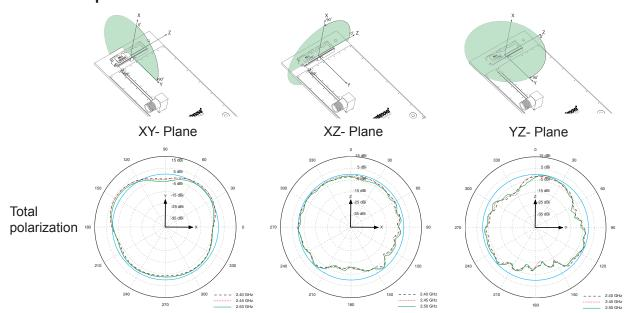
## 7.1 Voltage Standing Wave Ratio



### 7.2 3D-Radiation

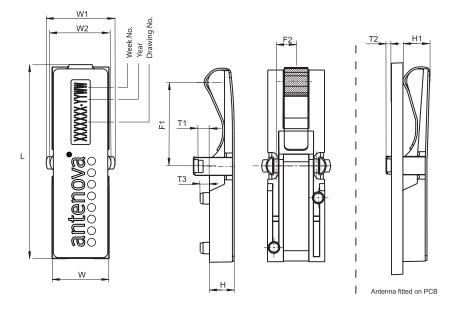


### 7.3 Radiation patterns





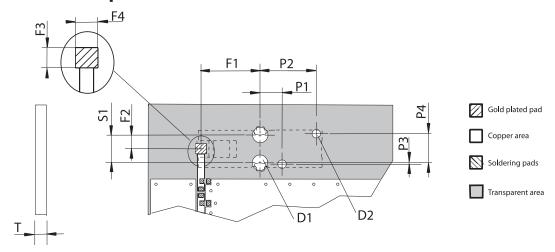
### **8 Antenna Dimensions**



L	W	W1	W2	Н	H1	F1	F2	T1	T2	Т3
Length	Width	Width	Width	Height	Height	Feed	Feed	PCB		
27.3 ±0.2	7.9 ±0.2	9.6±0.2	8.5±0.2	3.45±0.1	3.85±0.1	11.85±0.2	2.8±0.1	T1±0.05	1.35±0.2	1.3±0.1

Dimensions in millimeters

# 9 Antenna Footprint



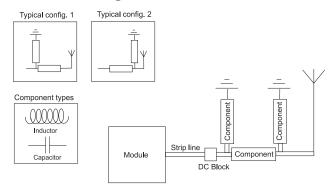
F1	F2	F3	F4	S1	P1	P2	P3	P4	D1	D2	T*
Feed	Feed	Feed	Feed	Snap-In	Position	Position	Position	Position	Diameter	Diameter	PCB
11.85±0.1	2.8±0.1	2±0.05	2.25±0.05	5.6±0.1	4.5±0.1	11.5±0.1	0.3±0.1	5.9±0.1	3.05±0.1	1.75±0.1	0.8, 1.0, 1.2, 1.6, 1.8

Dimensions in millimeters

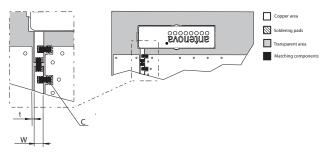


### 10 Electrical interface

### 10.1 Transmission line and matching



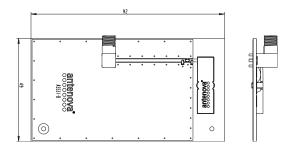
The matching network has to be individually designed using one, two or three components.



t, w = Unique dimensioning according to your PCB \*

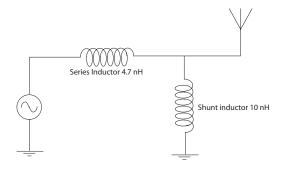
C = Inductor and capacitor values according to your specific device\*

### 10.2 Test board dimensions



The testboard is designed for evaluation purposes for the Flavus 2.4 GHz antenna. The card has the same size as a typical PCMCIA card and is fitted with an SMA connector.

### 10.3 Test board matching



<sup>\*</sup> Antenova provides this service upon request



The testboard is matched with above specified component.

# Note! The component value(s) will vary depending on size of PCB, surrounding components etc.

# 11 Reliability

### 11.1 Temperature and Humidity

Item	Standard	Low	High	Duration
Operating temperature	EN/IEC 60068-2-2, Test Bd: Dry heat	-30 degC	+90 degC	-
Temperature cycling	EN/IEC 60068-2-14, Test Na: Change of temperature	-30 degC	+90 degC	100cycles / 10min
Storage life Humidity	EN/IEC 60068-2-1, Test Ca: Damp heat	+40 degC	/ 93% RH	96 h
Storage life Low temperature	EN/IEC 60068-2-1, Test Ad: Cold	-25 degC	-	200 h
Storage life High temperature	EN/IEC 60068-2-2, Test Bb: Dry heat	-	+ 90 degC	1000 h

#### 11.2 Mechanical

Item	Standard	Specification	Duration
Contact force		Antenna is mounted on reference board. and a pressure gauge is applied to antenna contact.	
Drop test		Dummy weight: 150g Height: 170cm	One drop at each side, total drops: 6
Vibration	EN/IEC 60068-2-6, Test Fc (sinusoidal)	Acceleration spectral density:10-1000Hz Acceleration: 20m/s2 Number of axes: 3 mutually perpendicular	5 cycles per axis

### 11.3 Miscellaneous

Item	Standard	Specification		Duration
Contact pad Corrosion	ASTM B117	SO2 Concentration: Temperature : RH:	25 ppm 25 Deg C 93%	96 hours

### 11.4 Judgement standard

The judgement of the above tests should be made as follows:

- 1. Visual inspection Normal appearance with no obvious deformation
- 2. Electrical inspection The antenna satisfies the VSWR specification throughout the 2.4-2.5 GHz band
- 3. Mechanical inspection Acceptable contact force min. 0.5 N



# 12 Hazardous Material Regulation Conformance

Cadmium and cadmium compound.

Organic brominated compound (PBB, PBDE)

Polychlorinated biphenyl (PCB)

Polychlorinated naphthalene (PCN)

Organic tin compound

Asbestos

Azo compound

Lead and lead compound

Mercury and mercury compound

Sexivalent chrome compound

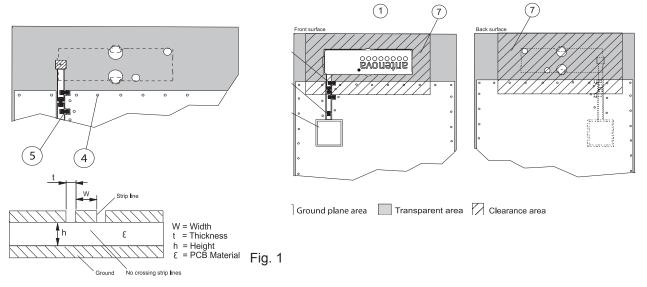
Chlorinated paraffin (CP)

Mirex

Formaldehyde

Tetra-bromo-bisphenol-A-bis (TBBP-A-bis)

# 13 Application example



#### 1. Placement of antenna

The antenna shall preferably be placed at the edge of the PCB oriented as above. Other placements and orientations and size of groundplanes are possible, but will affect the performance. Avoid active components near the antenna.

### 2. Placement of 2.4 GHz module

To avoid losses the module shall be placed as close to the antenna as possible.

#### 3. Strip line

The strip line must be dimensioned according to your specific PCB. (see fig 1). No crossing strip lines are allowed between the strip line and its ground plane.

#### 4. Via connections

To avoid spurious effects, via connections must be made to analogue ground.

#### 5. Component matching

Component values are depending on antenna placement, PCB dimensions and location of other components.

#### 6. DC Block

Might be needed depending on RF Module configuration.

### 7. Clearance area

Avoid components and parts close to the antenna.

Note! Incorrect implementation of the antenna will affect the performance.

Contact Antenova for implementation services.



# 14 Packaging

### 14.1 Shelf storage recommendation

Temperature	-10 to +40 degree C
Humidity	Less than 75% RH
Shelf Life	12 Months
Storage place	Away from corrosive gas and direct sunlight

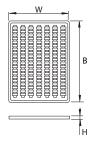
### 14.2 Packaging characteristics

Quantity	Number of trays	Tray quantity
840 pcs / box	6 / box	140 pcs

### 14.3 Tray dimension


Material: Anti static plastic tray

Width [mm] W: 290
Breadth [mm] B: 390
Height [mm] H: 14



### 14.4 Box dimension

Material: Paper
Width [mm] W: 296
Breadth [mm] B: 396
Height [mm] H: 75



#### 14.5 Label information

antenova

Antenova Article number: XXXXXAXXXX-XX
Description: Product name, Frequenzy Hz
Reel Quantity: XXXX Pcs.
Order No: Customer PO number
Date: YYMMDD



#### www.antenova.com

#### **Corporate Headquarters**

#### Antenova Ltd.

Far Field House Albert Road Stow-cum-Quy Cambridge CB9 5AR

Tel: +44 (0) 1223 810600 Fax: +44 (0) 1223 810650 Email: info@antenova.com

#### **Asia Headquarters**

#### Antenova Asia Ltd.

3F, No 10, Alley 6, Lane 45 Poa Shing Road Hsin Tien City Taipe County ROC 23145

Tel: +886 (0) 2 2917 6536 Fax: +886 (0) 2 2910 6546 Email: info@antenova.com

#### **Sales Offices**

#### **Europe**

Charlotta Olander

UK/EU Sales Manager

Tel: +46 702 913731

#### **America**

**David Nuti** 

NA Sales Manager

Tel: +1 214 668 0357

Email: Lotta.Olander@antenova.com Email: David.Nuti@antenova.com

### Asia

**CL Lim** 

VP Sales Asia

Tel: +886 (0) 931 201 318 Email: CL.Lim@antenova.com

