imall

Chipsmall Limited consists of a professional team with an average of over 10 year of expertise in the distribution of electronic components. Based in Hongkong, we have already established firm and mutual-benefit business relationships with customers from, Europe, America and south Asia, supplying obsolete and hard-to-find components to meet their specific needs.

With the principle of "Quality Parts, Customers Priority, Honest Operation, and Considerate Service", our business mainly focus on the distribution of electronic components. Line cards we deal with include Microchip, ALPS, ROHM, Xilinx, Pulse, ON, Everlight and Freescale. Main products comprise IC, Modules, Potentiometer, IC Socket, Relay, Connector. Our parts cover such applications as commercial, industrial, and automotives areas.

We are looking forward to setting up business relationship with you and hope to provide you with the best service and solution. Let us make a better world for our industry!



Contact us

Tel: +86-755-8981 8866 Fax: +86-755-8427 6832 Email & Skype: info@chipsmall.com Web: www.chipsmall.com Address: A1208, Overseas Decoration Building, #122 Zhenhua RD., Futian, Shenzhen, China





Product manual

Piezo Keypad

Contents

Con	tents	. 1
1	PRODUCT DESCRIPTION	. 2
2	TECHNICAL DATA AND DIMENSIONAL DRAWINGS	. 3
	2.1 Technical Data	. 3
	2.2 Layout of 12 key keypad	. 5
	2.3 Layout of 16 key keypad	. 6
	2.4 Circuit diagram	. 7
3	ORDER NUMBERS	. 8
4	ACCESSORIES	. 8
	4.1 Accessory Kit	. 8
	4.2 Dimensions Accessory Kit	. 9
5	PACKAGING	11
6	QUALIFICATION TEST	11
	6.1 Degree of Protection	11
	6.2 EMC Protection	11
7	APPROVALS	12
8	ROHS COMPLIANT	12

	Changes that contribute to technical improvement are subject to alternations.										
page Issue date: created by: amendment date: released by: amendment no.: datasheet no.: inde											
1 of 12	27.08.2008	M. Fischer	20.07.2009	H-P. Friedrich	500007028	0105.9539.200	С				
	Print date: 20/07/2009 11:29:00										

1 PRODUCT DESCRIPTION



With the new piezo keypads SCHURTER provides input systems that are impervious to all kinds of dirt and fluids. The keypads are particularly suitable for use in outdoor applications due to their ability to resist extreme ambient conditions such as negative temperatures, ice and snow. The keypads fulfil the IP 69K protection class and have a reliable operating temperature from -25°C to +85°C. The mounting accessories from SCHURTER enable the keypad to be sealed into the housing with the IP 68 protection class. The piezo keypads can be mounted into the housing from the front or the rear.

As a standard, the keypads are available as a number block with 12 or 16 keys and with an aluminium front. Point illumination may be integrated into the individual key fields as

optical feedback or for user navigation. The operating panel can be designed in several colours in both the aluminium and stainless steel versions. In addition, the keypads can be adapted to customer requirements with respect to the outer geometry as well as to the number and arrangement of the keys.

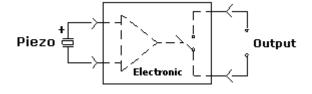
By using the piezo principle, the keypads are free of mechanical parts and therefore have an extremely long lifetime of more than 20 million actuations. The completely sealed operating panel is easy to clean and is resistant to common cleaning agents. The metal surface with an IK 05 impact strength renders the keypads highly resistant to impacts from outside. The piezo keypads have lower maintenance costs than other input systems while still providing a high level of functionality and reliability.

Operation principle:

The piezo keypad is based on the principle of the piezoelectric effect. By pressing, a piezoceramic generates a voltage pulse. The power of the voltage pulse is amplified from the integrated electronic circuit to a bipolar switching output.

During the voltage pulse the electronic is switching for the specified pulse duration. The The switching time of the electronic switching output depends on the actuation force and the operation speed.

Connection diagram of a single switch NO (Normally Closed):



In the unactuated condition, the piezo ceramic is in a high-impedance state and the switch has an output resistance greater than 10 MOhms. If the piezo-ceramic is actuated, the output resistance is reduced to a value smaller than 20 ohms.

This corresponds largely to the functionality of a conventional mechanical switch.

	Changes that contribute to technical improvement are subject to alternations.										
page	page Issue date: created by: amendment date: released by: amendment no.: datasheet no.: index										
2 of 12	27.08.2008	M. Fischer	20.07.2009	H-P. Friedrich	500007028	0105.9539.200	С				
	-						11.00.00				

2 TECHNICAL DATA AND DIMENSIONAL DRAWINGS

2.1 <u>Technical Data</u>

Electrical Data									
Rated Voltage max.	[VDC]	50							
Rated Current max.	[mA]	200							
Contact Resistance ON	[Ω]	< 7.5<							
Contact Resistance OFF	[MΩ]	> 5							
Electrical Strength	[V]	2500							
Contact Bounce Time	[ms]	< 1							
Rated Breaking Capacity	[mW]	600							

Mechanical Data		
Actuation Force	[N]	1 – 3 *
Lifetime	[mill.]	> 20
Shock Resistance (DIN EN 50102)	[IK]	Aluminum: 05 Stainless Steel: 04

* At ambient temperatures less than -10°C the actuating force may increase.

Climatical Data								
Operating Temperature	[°C]	-25 to +85						
Storage Temperature	[°C]	-40 to +85						
Degree of Protection *	[IP]	IP 69K						

* Note: The degree of protection depends on the mounting.

	Changes that contribute to technical improvement are subject to alternations.										
page	page Issue date: created by: amendment date: released by: amendment no.: datasheet no.: index										
3 of 12	27.08.2008	M. Fischer	20.07.2009	H-P. Friedrich	500007028	0105.9539.200	С				
						Print data: 20/07/2000	11.20.00				

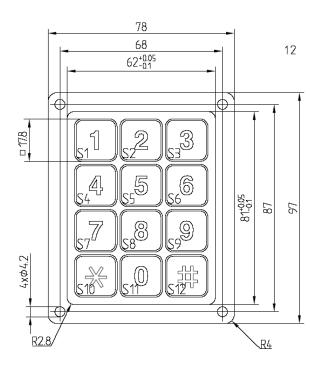


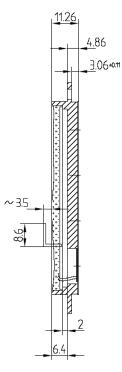
Material								
Part	Material	UL-Listing						
Assembling plate	Ultradur	UL94, V-0						
Upper spacer		File: PGGU2.MH26206						
Insulating disc	FR4	UL94, V-0						
PCB	FR4	UL94, V-0						
Adhesive		no listing						
Casting compound		no listing						
Piezo disc	PZT							
Front plate	Aluminium							

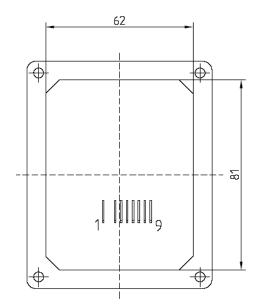
Changes that contribute to technical improvement are subject to alternations.											
page	Issue date:	created by:	amendment date:	released by:	amendment no.:	datasheet no .:	index				
4 of 12 27.08.2008 M. Fischer 20.07.2009 H-P. Friedrich 500007028 0105.9539.200											

2.2 Layout of 12 key keypad

Front-design can be varied.





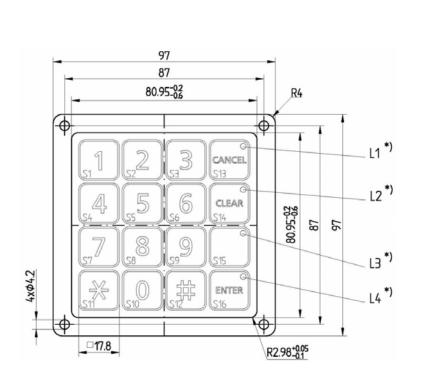


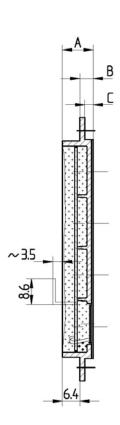
				PIN							
			1	2	3	4	5	6	7	8	9
	1	1									
	2	2									
	3	3									
	4	4									
Gaphic	5	5									
tap	6	6									
œ	7	7									
	8	8									
	9	9									
	10	*									
	11	0									
	12	#									

Changes that contribute to technical improvement are subject to alternations.										
page	Issue date:	created by:	amendment date:	released by:	amendment no.:	datasheet no .:	index			
5 of 12	27.08.2008	M. Fischer	20.07.2009	H-P. Friedrich	500007028	0105.9539.200	С			
Print date: 20/07/2000 11:20:0										

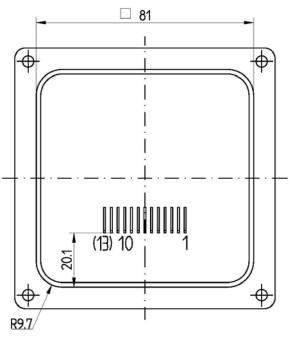
2.3 Layout of 16 key keypad

Front-design can be varied.

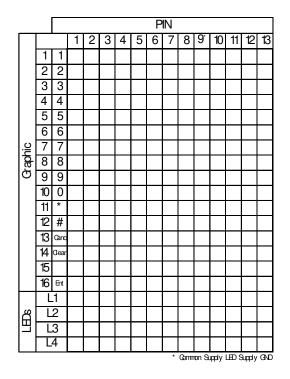




Measures	A	В	C
Piezo Keypad 1068.1016.1110001	11.33	4.93	3.13 +/-0.11
Piezo Keypad 1068.1016.2110001	11.23	4.83	3.03 +/-0.11



PIN 11-13 for Point-Illumination

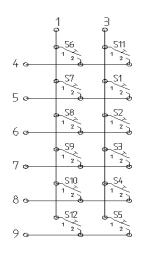


*) The standard color of the point illumination is green, other colors are available upon request.

	Changes that contribute to technical improvement are subject to alternations.						
page	Issue date:	created by:	amendment date:	released by:	amendment no .:	datasheet no .:	index
						0105.9539.200	С
	Detail date: 00/07/0000 44:00.0						

2.4 Circuit diagram

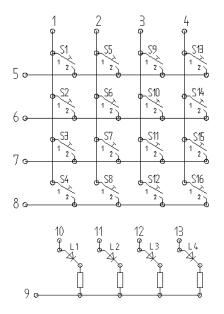
12 key keypad



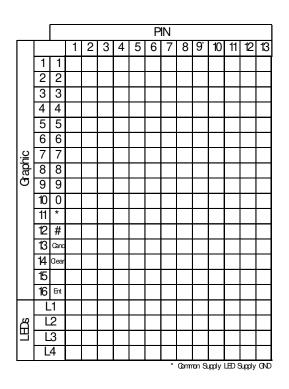


							PIN	I			
			1	2	3	4	5	6	7	8	9
	1	1									
	2	2									
	3	3									
	4	4									
jc.	5	5									
Gaphic	6	6									
Ð	7	7									
	8	8									
	9	9									
	10	*									
	11	0									
	12	#									

16 key keypad



Pin 9 Led-Supply common GND



	Changes that contribute to technical improvement are subject to alternations.							
page Issue date: created by: amendment date: released by: amendment no.: datasheet no.: index							index	
7 of 12	27.08.2008	M. Fischer	20.07.2009	H-P. Friedrich	500007028	0105.9539.200	C	
	Print date: 20/07/2009 11:29:00							



3 ORDER NUMBERS

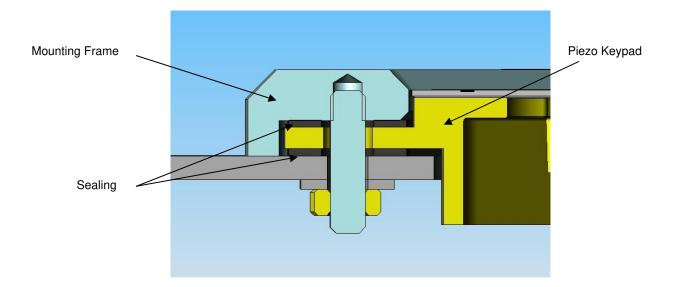
	piezo keypad 12 keys	piezo keypad 16 keys
front aluminum, multi pin connector, standard lettering*	1068.1012.1110001	1068.1016.1110001

* Note: The lettering corresponds to the standard layout as described under point 2.2 and 2.3.

4 ACCESSORIES

4.1 Accessory Kit

	accessory kit for piezo keypad 12 keys	accessories kit for piezo keypad 16 keys
Mounting Frame + Sealing frontside	1068.1012.340	1068.1016.340

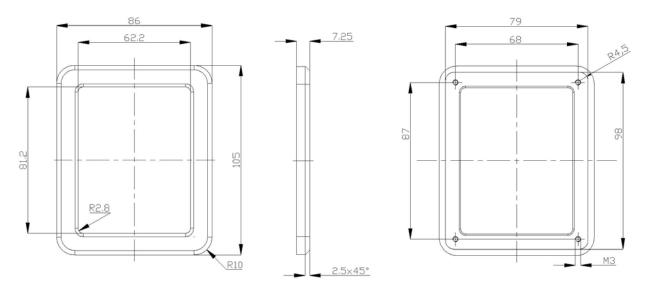


		Changes that co	ontribute to technical im	provement are subject	to alternations.		
page Issue date: created by: amendment date: released by: amendment no.: datasheet no.: in							index
8 of 12	27.08.2008	M. Fischer	20.07.2009	H-P. Friedrich	500007028	0105.9539.200	С
						Print date: 20/07/2000	11.20.00

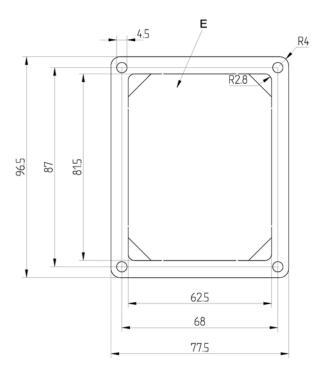
4.2 Dimensions Accessory Kit

Piezo Keypad 12 keys

Mounting Frame



Sealing



Legend

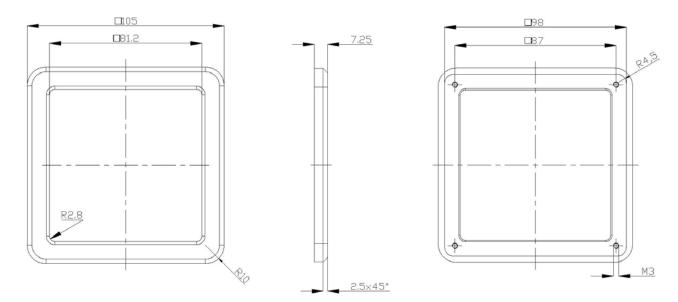
• *E* = Inner part falls out after mounting

	Changes that contribute to technical improvement are subject to alternations.							
page	page Issue date: created by: amendment date: released by: amendment no.: datasheet no.: index							
9 of 12	27.08.2008	M. Fischer	H-P. Friedrich	500007028	0105.9539.200	С		
	Print date: 20/07/2009 11:29							

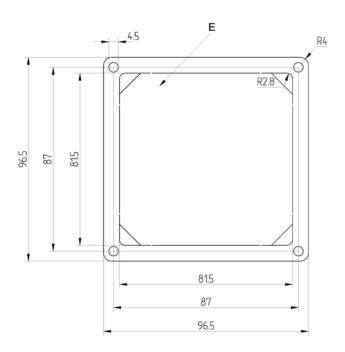


Piezo Keypad 16 keys

Mounting Frame



Sealing



Legende

• *E* = Inner part falls out after mounting

	Changes that contribute to technical improvement are subject to alternations.						
page Issue date: created by: amendment date: released by: amendment no.: datasheet no.: inc							index
10 of 12	27.08.2008	M. Fischer	20.07.2009	H-P. Friedrich	500007028	0105.9539.200	C
						Print data: 20/07/2000	11.20.00



5 PACKAGING

	Packaging Unit	Type of Packaging
Piezo keypad 12 keys with protective foil	6	Reusable packaging
Piezo keypad 16 keys with protective foil	6	Reusable packaging

Note: Transport, storage and handling of piezo keypads should be in accordance with ESD guidelines.



6 QUALIFICATION TEST

6.1 Degree of Protection

IP Protection IEC/DIN/EN/ 60529	Piezo Keypad: IP 69K Mounting to the housing: IP 68 *
	Mounting to the housing. IF oo

* The accessory kit from SCHURTER enables the keypad to be sealed into the housing with the IP 68 protection class.

6.2 EMC Protection

	1 kV contact discharge
EMC test	4 kV contact discharge
DIN EN 61000-4-3 (2000)	8 kV air discharge

	Changes that contribute to technical improvement are subject to alternations.								
page Issue date: created by: amendment date: released by: amendment no.: datasheet no.:							index		
11 of 12	27.08.2008	M. Fischer	20.07.2009	H-P. Friedrich	500007028	0105.9539.200	C		
	Print date: 20/07/2009 11:20								



7 APPROVALS

CE compliant

8 ROHS COMPLIANT



Changes that contribute to technical improvement are subject to alternations.							
page	Issue date:	created by:	amendment date:	released by:	amendment no.:	datasheet no .:	index
12 of 12	27.08.2008	M. Fischer	20.07.2009	H-P. Friedrich	500007028	0105.9539.200	С
Drint data: 20/07/2000 11:20:00							