

Chipsmall Limited consists of a professional team with an average of over 10 year of expertise in the distribution of electronic components. Based in Hongkong, we have already established firm and mutual-benefit business relationships with customers from, Europe, America and south Asia, supplying obsolete and hard-to-find components to meet their specific needs.

With the principle of "Quality Parts, Customers Priority, Honest Operation, and Considerate Service", our business mainly focus on the distribution of electronic components. Line cards we deal with include Microchip, ALPS, ROHM, Xilinx, Pulse, ON, Everlight and Freescale. Main products comprise IC, Modules, Potentiometer, IC Socket, Relay, Connector. Our parts cover such applications as commercial, industrial, and automotives areas.

We are looking forward to setting up business relationship with you and hope to provide you with the best service and solution. Let us make a better world for our industry!



Contact us

Tel: +86-755-8981 8866 Fax: +86-755-8427 6832

Email & Skype: info@chipsmall.com Web: www.chipsmall.com

Address: A1208, Overseas Decoration Building, #122 Zhenhua RD., Futian, Shenzhen, China









Catalog: 1654001 Issue Date: 06.2011

100 \/\

3-phase WYE RFI Power Line Filters for High Noise Applications

AYC Series



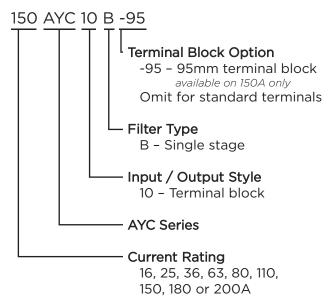
UL Recognized*



AYC Series

- For 3-phase, four wire, WYE applications
- Very high attenuation
- Low leakage current
- Ideal for EMC troubleshooting and refurbishing in the field
- Touch safe terminals provide easy connections and prevent inadvertent contact for safety in the most demanding applications

Ordering Information



Available Part Numbers

16AYC10B	110AYC10B
25AYC10B	150AYC10B
36AYC10B	150AYC10B-95
63AYC10B	180AYC10B
80AYC10B	200AYC10B

Specifications

Maximum leakage current each Line to Ground:

	120 VAC 60Hz	277 VAC 50Hz
16A	62 mA	106 mA
25 & 36A	68 mA	118 mA
63A	74 mA	128 mA
80, 100 & 150A	74 mA	129 mA
180, 200A	111 mA	192 mA

Hipot rating (one minute):

Line to Ground:	1850 VDC
Line to Line:	1850 VDC
Line to Neutral:	1450 VDC

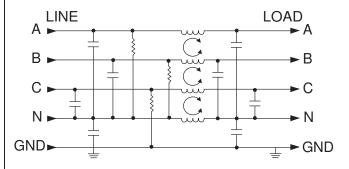
Rated Voltage (max):

Phase to Ground:	277 VAC
Operating Frequency:	50/60 Hz
Rated Current:	16 to 200A

Operating Ambient Temperature Range

(at rated current I_r): -10°C to +40°C In an ambient temperature (T_a) higher than +40°C the maximum operating current (I_o) is calculated as follows: $I_o = I_r \sqrt{(85-T_a)/45}$

Electrical Schematic



*All except 200AYC10B

Catalog: 1654001

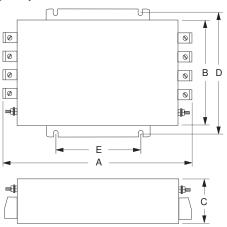
Issue Date: 06.2011



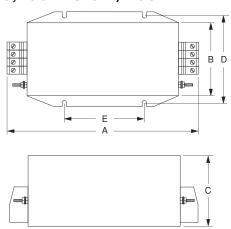
3-phase WYE RFI Filters for High Noise Applications (continued)

AYC Series

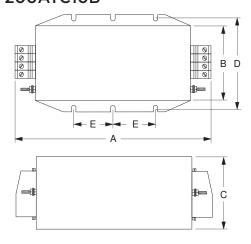
Case Styles 16, 25, 36, 63AYC10B



80, 110, 150AYC10B / -95



180, 200AYC10B



Case Dimensions

Davit Na	Α	В	С	D	E	
Part No.	(max.)	(max.)	(max.)	(max.)	± .078 ± .2	
16 AV(C10 D	6.69	4.37	2.56	4.92	2.76	
16AYC10B	170.0	111.0	65.0	125.0	70.0	
0F AV(010 D	9.96	5.08	2.52	5.71	4.53	
25AYC10B	246.0	129.0	64.0	145.0	115.0	
76.41/0105	10.35	5.08	2.52	5.71	4.53	
36AYC10B	263.0	129.0	64.0	145.0	115.0	
63AYC10B	10.98	5.08	2.95	5.71	4.53	
	279.0	129.0	75.0	145.0	115.0	
80, 110 &	12.09	5.55	5.55	6.10	4.53	
150AYC10B	307.0	141.0	141.0	155.0	115.0	
150 4)/6100 05	12.59	5.55	5.55	6.10	4.53	
150AYC10B-95	320.0	141.0	141.0	155.0	115.0	
180AYC10B	15.71	5.55	5.55	6.10	3.25	
200AYC10B	399.0	141.0	141.0	155.0	82.5	

Terminals

Part No.	Terminal	Size	Torque max. lbf-in [N-m]
10.41/010.0	Ground	M5	26.58 [<i>3.0</i>]
16AYC10B	Line / Load	4mm² terminal block	7.08 [<i>0.8</i>]
05 AV610 B	Ground	M5	26.58 [<i>3.0</i>]
25AYC10B	Line / Load	6mm² terminal block	15.93 [<i>1.8</i>]
76 AV(010 D	Ground	M5	26.58 [<i>3.0</i>]
36AYC10B	Line / Load	10mm² terminal block	15.93 [<i>1.8</i>]
67 AV(010 D	Ground	M6	53.1 [<i>6.0</i>]
63AYC10B	Line / Load	16mm² terminal block	20.35 [<i>2.3</i>]
80, 110,	Ground	M10	177.0 [20.0]
150AYC10B	Line / Load	50mm² terminal block	70.80 [<i>8.0</i>]
150AYC10B-95	Ground	M10	177.0 [<i>20.0</i>]
180AYC10B 200AYC10B	Line / Load	95mm² terminal block	177.0 [20.0]



Catalog: 1654001 Issue Date: 06.2011

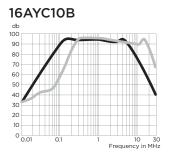
3-phase WYE RFI Filters for High Noise Applications (continued)

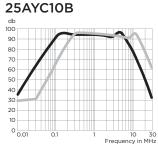
AYC Series

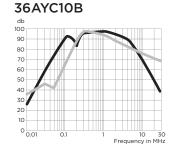
Performance Data

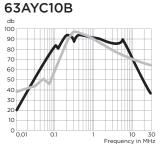
Typical Insertion Loss

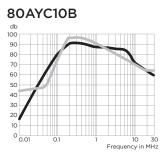
Measured in closed 50 Ohm system

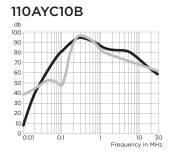


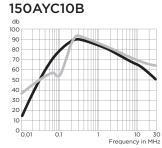


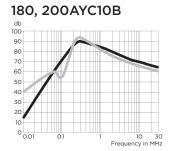












Common Mode / Asymmetrical (L-G)Differential Mode / Symmetrical (L-L)

Minimum Insertion Loss

Measured in closed 50 Ohm system

Common Mode / Asymmetrical (Line to Ground)

	,							
		Frequency –MHz						
Part No.	.01	.05	.1	.5	1	5	10	30
16AYC10B	23	66	82	88	82	79	55	21
25AYC10B	26	68	83	93	88	68	45	4
36AYC10B	18	61	78	96	91	71	49	7
63AYC10B	11	57	72	90	86	68	44	4
80AYC10B	10	57	75	84	77	75	62	45
110AYC10B	10	51	60	88	84	74	50	12
150AYC10B	-	50	57	82	79	75	51	7
150AYC10B-95	1	51	55	85	82	84	51	11
180, 200AYC10B	3	53	55	97	89	81	56	20

Differential Mode / Symmetrical (Line to Line)

	Frequency -MHz							
Part No.	.01	.05	.1	.5	1	5	10	30
16AYC10B	21	32	54	90	86	73	72	47
25AYC10B	23	33	60	100	95	87	70	38
36AYC10B	25	37	51	94	87	69	58	17
63AYC10B	27	45	41	84	77	63	61	43
80AYC10B	37	42	67	87	80	66	60	50
110AYC10B	27	35	39	75	72	51	44	31
150AYC10B	28	37	42	74	67	52	45	30
150AYC10B-95	28	40	42	73	66	51	44	31
180, 200AYC10B	30	41	50	70	64	49	42	26