

Chipsmall Limited consists of a professional team with an average of over 10 year of expertise in the distribution of electronic components. Based in Hongkong, we have already established firm and mutual-benefit business relationships with customers from, Europe, America and south Asia, supplying obsolete and hard-to-find components to meet their specific needs.

With the principle of "Quality Parts, Customers Priority, Honest Operation, and Considerate Service", our business mainly focus on the distribution of electronic components. Line cards we deal with include Microchip, ALPS, ROHM, Xilinx, Pulse, ON, Everlight and Freescale. Main products comprise IC, Modules, Potentiometer, IC Socket, Relay, Connector. Our parts cover such applications as commercial, industrial, and automotives areas.

We are looking forward to setting up business relationship with you and hope to provide you with the best service and solution. Let us make a better world for our industry!



Contact us

Tel: +86-755-8981 8866 Fax: +86-755-8427 6832

Email & Skype: info@chipsmall.com Web: www.chipsmall.com

Address: A1208, Overseas Decoration Building, #122 Zhenhua RD., Futian, Shenzhen, China










Cradle Relay Accessories and Mounting

Sockets for cradle relays in 2 different versions

- **■** Sockets with hand solder terminals
- **■** Sockets with PCB terminals
- Available in 3 different sizes



Technical Data			
ROHS compliant (Directive 2002/95/EC) as per product date code 050			
Sockets with hand solder terminals			
Weight: size I / II / III	approx. 3.5 / 4.5 / 5.5 g		
Sockets with PCB terminals			
Weight: size I / II / III	approx. 4.5 /5.5 / 6.5 g		
Terminal material			
	CuSn8 FB 390 plated with min.		
	3µrm silver or min. 1 µm gold		

Technical Data (continued)

Socket material hand solder terminals

Phenolformaldehyde type 31 (DIN 7708, part 2)

Socket material PCB terminals

Makrolom (polycarbonate)

Maximum continuous current at 70°C 5 A

Sizes Hand Solder Terminals








PCB Terminals







07-2012, Rev. 0712



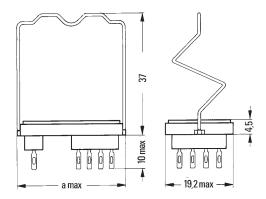
Cradle Relay Accessories and Mounting (Continued)

Dimensions

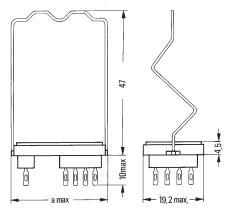
Socket	Size I	Size II	Size III
Dimension a	26.6mm	32.5mm	38mm

Sockets with hand solder terminals

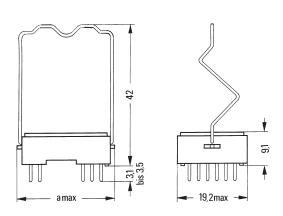
with hold-down spring for cradle relays N, S and P

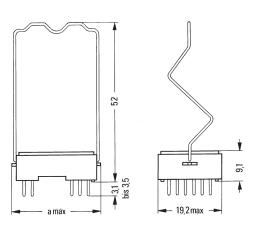


with hold-down spring for cradle relay W



Sockets with PCB terminals





Ordering Code*)

Version	Size	Ordering Code	Part Number
Sockets			
for printed circuit mounting, terminals silver-plated with earth terminal	 	V23154-Z1001 V23154-Z1002 V23154-Z1028	1393824-1 9-1393809-1 1-1393824-0
for solder terminals, hand solder terminals, silver-plated	 	V23154-Z1005 V23154-Z1006 V23154-Z1015	1393824-4 1393824-5 1393824-8
Hold-down springs			
for cradle relays N, S and P	I II III	V23154-Z1021 V23154-Z1022 V23154-Z1034	1393827-1 1393827-2 1393760-2
for cradle relay W	l II	V23154-Z1023 V23154-Z1024	1393827-3 1393760-1

^{*)} Please note that hold down springs have to be ordered separately.



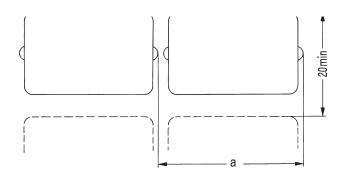
Cradle Relay Accessories and Mounting (Continued)

Dimensions

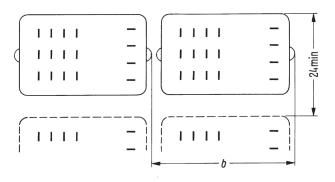
Minimum spacings between sockets

Socket	Size I	Size II	Size III
Dimension a and b	27mm	33mm	39mm
Dimension c	42mm	48mm	54mm

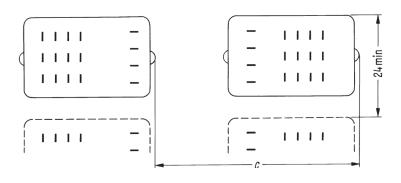
with hold-down spring for cradle relays N, S and P



for cradle relay P Relays oriented in the same direction



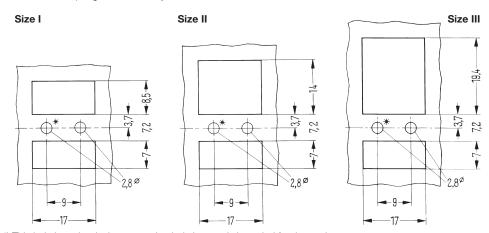
Relays oriented inversely to each other



When mounting cradle relay P consideration should be given to magnetic fields. Strong DC magnetic fields, possibly caused by adjacent relays, and large iron masses are the most common causes of interference. Experience has shown that under normal operating conditions the minimum spacings specified for cradle relay P are sufficient to prevent cross interference.

Mounting hole layout for cradle relays and sockets with hand solder terminals

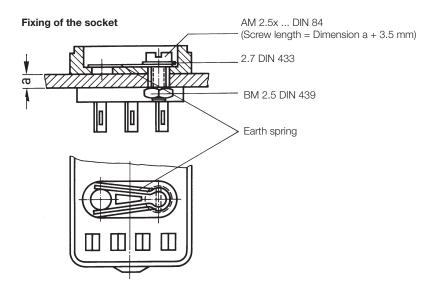
with hold-down spring for cradle relays N, S and P



 $^{\star}\!)$ This hole is omitted when mounting hole layouts is intended for the socket



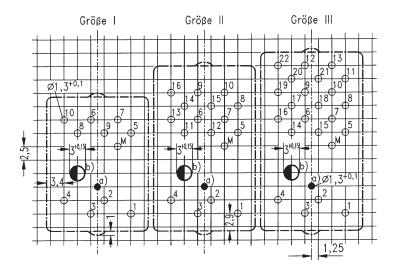
Cradle Relay Accessories and Mounting (Continued)



Direct mounting of relays without socket requires a fixing nut M2.5 DIN 934-m6AU. Ordering code: D00934-A0025-S001

Dimensions Mounting hole layout for sockets with PCB terminals

View on the terminals, basic grid 2.5mm according to EN 60097



M = Earth terminal

- a) Hole for mechanical armature actuation, if required
- b) Hole for the socket mounting with screw M1.6

Fixing of the socket

