

Chipsmall Limited consists of a professional team with an average of over 10 year of expertise in the distribution of electronic components. Based in Hongkong, we have already established firm and mutual-benefit business relationships with customers from, Europe, America and south Asia, supplying obsolete and hard-to-find components to meet their specific needs.

With the principle of "Quality Parts, Customers Priority, Honest Operation, and Considerate Service", our business mainly focus on the distribution of electronic components. Line cards we deal with include Microchip, ALPS, ROHM, Xilinx, Pulse, ON, Everlight and Freescale. Main products comprise IC, Modules, Potentiometer, IC Socket, Relay, Connector. Our parts cover such applications as commercial, industrial, and automotives areas.

We are looking forward to setting up business relationship with you and hope to provide you with the best service and solution. Let us make a better world for our industry!



Contact us

Tel: +86-755-8981 8866 Fax: +86-755-8427 6832

Email & Skype: info@chipsmall.com Web: www.chipsmall.com

Address: A1208, Overseas Decoration Building, #122 Zhenhua RD., Futian, Shenzhen, China









Please be informed that the data shown in this PDF Document is generated from our Online Catalog. Please find the complete data in the user's documentation. Our General Terms of Use for Downloads are valid (http://download.phoenixcontact.com)



Network cable, Ethernet CAT5 (100 Mbps), Ethernet CAT5e (100 Mbps), 4-position, PUR, water blue RAL 5021, shielded, Plug Straight RJ45 Push Pull / IP67, on Socket Straight M12 SPEEDCON / IP67, Coding: D, Cable length: 1 m



Key commercial data

Packing unit	1 pc
Custom tariff number	85444210
Country of origin	Poland

Technical data

Dimensions

Length of cable	1 m
-----------------	-----

Ambient conditions

Degree of protection	IP65 (M12 connector)
	IP67 (M12 connector)
	IP67 (RJ45 connector)

General data

Rated current at 40°C	1 A
Rated voltage	50 V
Number of positions	4
Signal type/category	Ethernet CAT5 (IEC 11801:2002), 100 Mbps
	Ethernet CAT5e (TIA 568B:2001), 100 Mbps
Standards/regulations	M12 connector IEC 61076-2-101

Characteristics head 1

Head type	Plug Straight RJ45 Push Pull / IP67
No. of positions (pin connector pattern)	4 (8)



Technical data

Characteristics head 1

Color	black
Material (component)	CuSn (Contact)
	Ni/Au (Contact surface)
	PC (Contact carriers)
	PA GF (Housing)
Insertion/withdrawal cycles	≥ 750
Ambient temperature (operation)	-40 °C 70 °C

Characteristics head 2

Head type	Socket Straight M12 SPEEDCON / IP67
No. of positions (pin connector pattern)	4
Coding	D (Data)
Color	black
Material (component)	CuZn (Contact)
	Ni/Au (Contact surface)
	TPU GF (Contact carriers)
	TPU, hardly inflammable, self-extinguishing (Grip)
	Zinc die-cast, nickel-plated (Screw connection)
Contact resistance	$\leq 5 \text{ m}\Omega$
Insulation resistance	\geq 100 M Ω
Insertion/withdrawal cycles	≥ 100
Torque	0.4 Nm
Ambient temperature (operation)	-25 °C 90 °C

Cable

Cable type	PUR ETHERNET 2x2 FLEX
Cable type (abbreviation)	93E
UL AWM style	20963 (80°C/30 V)
Signal type/category	Ethernet CAT5 (IEC 11801:2002), 100 Mbps
	Ethernet CAT5e (TIA 568B:2001), 100 Mbps
Cable structure	2x2xAWG26/7; SF/UTP
Conductor cross section	2x 2x 0.14 mm²
AWG signal line	26
Conductor structure signal line	7x 0.16 mm
Core diameter including insulation	0.98 mm
Wire colors	white/orange-orange, white/green-green
Twisted pairs	2 cores to the pair
Overall twist	Two pairs with two fillers to the core



Technical data

Cable

External sheath, color water blue RAL 5021 External cable diameter D 6.4 mm ±0.2 mm Minimum bending radius, fixed installation 4 x D Minimum bending radius, flexible installation 8 x D Tensile strength short-term/long-term ≤ 80N Cable weight 42 kg/km Outer sheath, material PUR Material conductor insulation Foamed PE Conductor material Bare Cu litz wires Insulation resistance ≥ 500 MΩ*km (at 20 °C) Conductor resistance ≤ 290000000 Ω/km (at 20 °C) Working capacitance 45 nF (At 1 kHz) Wave impedance 100 Ω ± 5 Ω (at 100 MHz) Signal runtime 5.3 ns/m Nominal voltage, cable ≤ 100 V 300 V (Outer cable sheath) 700 V (50 Hz, 1 min.) Test voltage Core/Core 700 V (50 Hz, 1 min.) Flame resistance IEC 6032-1-2 Halogen-free According to IEC 60754-1	Shielding	Aluminum-coated foil, tinned copper braided shield
External cable diameter D 6.4 mm ±0.2 mm Minimum bending radius, fixed installation 4 x D Minimum bending radius, flexible installation 8 x D Tensile strength short-term/long-term ≤ 80N Cable weight 42 kg/km Outer sheath, material PUR Material conductor insulation Foamed PE Conductor material Bare Cu litz wires Insulation resistance ≥ 500 MΩ*km (at 20 °C) Conductor resistance ≤ 290000000 Ω/km (at 20 °C) Working capacitance 45 nF (At 1 kHz) Wave impedance 100 Ω ±5 Ω (at 100 MHz) Signal runtime 5.3 ns/m Nominal voltage, cable ≤ 100 V 300 V (Outer cable sheath) 700 V (50 Hz, 1 min.) Test voltage Core/Shield 700 V (50 Hz, 1 min.) Flame resistance IEC 60332-1-2 Halogen-free According to IEC 60754-1	Optical shield covering	70 %
Minimum bending radius, fixed installation 4 x D Minimum bending radius, flexible installation 8 x D Tensile strength short-term/long-term ≤ 80N Cable weight 42 kg/km Outer sheath, material PUR Material conductor insulation Foamed PE Conductor material Bare Cu litz wires Insulation resistance ≥ 500 MΩ*km (at 20 °C) Conductor resistance ≤ 290000000 Ω/km (at 20 °C) Working capacitance 45 nF (At 1 kHz) Wave impedance 100 Ω ± 5 Ω (at 100 MHz) Signal runtime 5.3 ns/m Nominal voltage, cable ≤ 100 V 300 V (Outer cable sheath) Test voltage Core/Core 700 V (50 Hz, 1 min.) Test voltage Core/Shield 700 V (50 Hz, 1 min.) Flame resistance IEC 60332-1-2 Halogen-free According to IEC 60754-1	External sheath, color	water blue RAL 5021
Minimum bending radius, flexible installation 8 x D Tensile strength short-term/long-term ≤ 80N Cable weight 42 kg/km Outer sheath, material PUR Material conductor insulation Foamed PE Conductor material Bare Cu litz wires Insulation resistance ≥ 500 MΩ*km (at 20 °C) Conductor resistance ≤ 290000000 Ω/km (at 20 °C) Working capacitance 45 nF (At 1 kHz) Wave impedance 100 Ω ±5 Ω (at 100 MHz) Signal runtime 5.3 ns/m Nominal voltage, cable ≤ 100 V 300 V (Outer cable sheath) Test voltage Core/Core 700 V (50 Hz, 1 min.) Test voltage Core/Shield 700 V (50 Hz, 1 min.) Flame resistance Halogen-free According to IEC 60754-1	External cable diameter D	6.4 mm ±0.2 mm
Tensile strength short-term/long-term ≤ 80 N Cable weight 42 kg/km Outer sheath, material PUR Material conductor insulation Foamed PE Conductor material Bare Cu litz wires Insulation resistance ≥ 500 MΩ*km (at 20 °C) Conductor resistance ≤ 290000000 Ω/km (at 20 °C) Working capacitance 45 nF (At 1 kHz) Wave impedance 100 Ω ±5 Ω (at 100 MHz) Signal runtime 5.3 ns/m Nominal voltage, cable ≤ 100 V 300 V (Outer cable sheath) 700 V (50 Hz, 1 min.) Test voltage Core/Core 700 V (50 Hz, 1 min.) Test voltage Core/Shield 700 V (50 Hz, 1 min.) Flame resistance IEC 60332-1-2 Halogen-free According to IEC 60754-1	Minimum bending radius, fixed installation	4 x D
Cable weight 42 kg/km Outer sheath, material PUR Material conductor insulation Foamed PE Conductor material Bare Cu litz wires Insulation resistance ≥ 500 MΩ*km (at 20 °C) Conductor resistance ≤ 290000000 Ω/km (at 20 °C) Working capacitance 45 nF (At 1 kHz) Wave impedance 100 Ω ±5 Ω (at 100 MHz) Signal runtime 5.3 ns/m Nominal voltage, cable ≤ 100 V 300 V (Outer cable sheath) 700 V (50 Hz, 1 min.) Test voltage Core/Core 700 V (50 Hz, 1 min.) Test voltage Core/Shield 700 V (50 Hz, 1 min.) Flame resistance IEC 60332-1-2 Halogen-free According to IEC 60754-1	Minimum bending radius, flexible installation	8 x D
Outer sheath, material PUR Material conductor insulation Foamed PE Conductor material Bare Cu litz wires Insulation resistance ≥ 500 MΩ*km (at 20 °C) Conductor resistance ≤ 290000000 Ω/km (at 20 °C) Working capacitance 45 nF (At 1 kHz) Wave impedance 100 Ω ±5 Ω (at 100 MHz) Signal runtime 5.3 ns/m Nominal voltage, cable ≤ 100 V 300 V (Outer cable sheath) 700 V (50 Hz, 1 min.) Test voltage Core/Core 700 V (50 Hz, 1 min.) Flame resistance IEC 60332-1-2 Halogen-free According to IEC 60754-1	Tensile strength short-term/long-term	≤ 80N
Material conductor insulation Foamed PE Conductor material Bare Cu litz wires Insulation resistance ≥ 500 MΩ*km (at 20 °C) Conductor resistance ≤ 290000000 Ω/km (at 20 °C) Working capacitance 45 nF (At 1 kHz) Wave impedance 100 Ω ±5 Ω (at 100 MHz) Signal runtime 5.3 ns/m Nominal voltage, cable ≤ 100 V 300 V (Outer cable sheath) 700 V (50 Hz, 1 min.) Test voltage Core/Core 700 V (50 Hz, 1 min.) Flame resistance IEC 60332-1-2 Halogen-free According to IEC 60754-1	Cable weight	42 kg/km
Conductor material Bare Cu litz wires Insulation resistance ≥ 500 MΩ*km (at 20 °C) Conductor resistance ≤ 290000000 Ω/km (at 20 °C) Working capacitance 45 nF (At 1 kHz) Wave impedance 100 Ω ±5 Ω (at 100 MHz) Signal runtime 5.3 ns/m Nominal voltage, cable ≤ 100 V 300 V (Outer cable sheath) Test voltage Core/Core 700 V (50 Hz, 1 min.) Test voltage Core/Shield 700 V (50 Hz, 1 min.) Flame resistance IEC 60332-1-2 Halogen-free According to IEC 60754-1	Outer sheath, material	PUR
Insulation resistance ≥ 500 MΩ*km (at 20 °C) Conductor resistance ≤ 290000000 Ω/km (at 20 °C) Working capacitance 45 nF (At 1 kHz) Wave impedance 100 Ω ±5 Ω (at 100 MHz) Signal runtime 5.3 ns/m Nominal voltage, cable ≤ 100 V Test voltage Core/Core 700 V (50 Hz, 1 min.) Test voltage Core/Shield 700 V (50 Hz, 1 min.) Flame resistance IEC 60332-1-2 Halogen-free According to IEC 60754-1	Material conductor insulation	Foamed PE
Conductor resistance≤ 290000000 Ω/km (at 20 °C)Working capacitance45 nF (At 1 kHz)Wave impedance $100 Ω ±5 Ω (at 100 MHz)$ Signal runtime $5.3 ns/m$ Nominal voltage, cable≤ $100 V$ 300 V (Outer cable sheath)Test voltage Core/Core $700 V (50 Hz, 1 min.)$ Test voltage Core/Shield $700 V (50 Hz, 1 min.)$ Flame resistanceIEC 60332-1-2Halogen-freeAccording to IEC 60754-1	Conductor material	Bare Cu litz wires
Working capacitance 45 nF (At 1 kHz)Wave impedance $100 \Omega \pm 5 \Omega$ (at 100 MHz)Signal runtime 5.3 ns/m Nominal voltage, cable≤ 100 V300 V (Outer cable sheath)Test voltage Core/Core 700 V (50 Hz, 1 min.)Test voltage Core/Shield 700 V (50 Hz, 1 min.)Flame resistanceIEC 60332-1-2Halogen-freeAccording to IEC 60754-1	Insulation resistance	\geq 500 M Ω *km (at 20 °C)
Wave impedance $100 Ω ±5 Ω (at 100 MHz)$ Signal runtime 5.3 ns/m Nominal voltage, cable $≤ 100 V$ 300 V (Outer cable sheath)Test voltage Core/Core $700 V (50 \text{ Hz}, 1 \text{ min.})$ Test voltage Core/Shield $700 V (50 \text{ Hz}, 1 \text{ min.})$ Flame resistanceIEC 60332-1-2Halogen-freeAccording to IEC 60754-1	Conductor resistance	≤ 290000000 Ω/km (at 20 °C)
Signal runtime 5.3 ns/m Nominal voltage, cable ≤ 100 V 300 V (Outer cable sheath) 300 V (50 Hz, 1 min.) Test voltage Core/Core 700 V (50 Hz, 1 min.) Test voltage Core/Shield 700 V (50 Hz, 1 min.) Flame resistance IEC 60332-1-2 Halogen-free According to IEC 60754-1	Working capacitance	45 nF (At 1 kHz)
Nominal voltage, cable ≤ 100 V 300 V (Outer cable sheath) 700 V (50 Hz, 1 min.) Test voltage Core/Shield 700 V (50 Hz, 1 min.) Flame resistance IEC 60332-1-2 Halogen-free According to IEC 60754-1	Wave impedance	100 Ω ±5 Ω (at 100 MHz)
300 V (Outer cable sheath) Test voltage Core/Core	Signal runtime	5.3 ns/m
Test voltage Core/Core 700 V (50 Hz, 1 min.) Test voltage Core/Shield 700 V (50 Hz, 1 min.) Flame resistance IEC 60332-1-2 Halogen-free According to IEC 60754-1	Nominal voltage, cable	≤ 100 V
Test voltage Core/Shield 700 V (50 Hz, 1 min.) Flame resistance IEC 60332-1-2 Halogen-free According to IEC 60754-1		300 V (Outer cable sheath)
Flame resistance IEC 60332-1-2 Halogen-free According to IEC 60754-1	Test voltage Core/Core	700 V (50 Hz, 1 min.)
Halogen-free According to IEC 60754-1	Test voltage Core/Shield	700 V (50 Hz, 1 min.)
· · · · · · · · · · · · · · · · · · ·	Flame resistance	IEC 60332-1-2
	Halogen-free	According to IEC 60754-1
Resistance to oil in accordance with DIN EN 60811-2-1	Resistance to oil	in accordance with DIN EN 60811-2-1
Ambient temperature (operation) -40 °C 80 °C (cable, fixed installation)	Ambient temperature (operation)	-40 °C 80 °C (cable, fixed installation)
-20 °C 80 °C (cable, flexible installation)		-20 °C 80 °C (cable, flexible installation)
Ambient temperature (installation) -20 °C 80 °C	Ambient temperature (installation)	-20 °C 80 °C
Ambient temperature (storage/transport) -20 °C 80 °C	Ambient temperature (storage/transport)	-20 °C 80 °C

Classifications

eCl@ss

eCl@ss 4.0	27060306
eCl@ss 4.1	27060306
eCl@ss 5.0	27061801
eCl@ss 5.1	27061801
eCl@ss 6.0	27061801
eCl@ss 7.0	27061801



Classifications

eCl@ss

eCl@ss 8.0	27061801
ETIM	
ETIM 3.0	EC001855
ETIM 4.0	EC001855

EC001855

ETIM 5.0 UNSPSC

UNSPSC 6.01	31251501
UNSPSC 7.0901	31251501
UNSPSC 11	31251501
UNSPSC 12.01	31251501
UNSPSC 13.2	31251501

Drawings

Schematic diagram




Pin assignment M12 socket, 4-pos., D-coded, female side

Schematic diagram



Connector pin assignment plug RJ45

Circuit diagram



Contact assignment of the M12 socket and the RJ45 plug

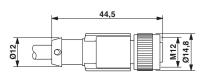
Cable cross section



PUR ETHERNET 2x2 FLEX [93E]

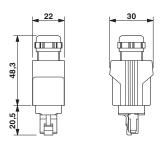


Dimensioned drawing



M12 x 1 socket, straight, shielded

Dimensioned drawing



RJ45 Push-Pull connector, IP67

Phoenix Contact 2014 © - all rights reserved http://www.phoenixcontact.com