imall

Chipsmall Limited consists of a professional team with an average of over 10 year of expertise in the distribution of electronic components. Based in Hongkong, we have already established firm and mutual-benefit business relationships with customers from, Europe, America and south Asia, supplying obsolete and hard-to-find components to meet their specific needs.

With the principle of "Quality Parts, Customers Priority, Honest Operation, and Considerate Service", our business mainly focus on the distribution of electronic components. Line cards we deal with include Microchip, ALPS, ROHM, Xilinx, Pulse, ON, Everlight and Freescale. Main products comprise IC, Modules, Potentiometer, IC Socket, Relay, Connector. Our parts cover such applications as commercial, industrial, and automotives areas.

We are looking forward to setting up business relationship with you and hope to provide you with the best service and solution. Let us make a better world for our industry!



Contact us

Tel: +86-755-8981 8866 Fax: +86-755-8427 6832 Email & Skype: info@chipsmall.com Web: www.chipsmall.com Address: A1208, Overseas Decoration Building, #122 Zhenhua RD., Futian, Shenzhen, China





VARIOSUB D-SUB 25 Contact Inserts, Sleeve Housings

Introduction

VARIOSUB is a range of plug connectors specially designed for signal and data technology in an industrial environment with high degrees of protection, temperatures and mechanical stress. The range is characterized by the simple Push-Pull locking mechanism, use of conventional D-SUB contact inserts, IP 67 protection and EMC protection.

The VARIOSUB housings offer the space and time-saving Push-Pull locking, which snaps in with a noticeable click. Two integrated lamellar cable screw connections for cable diameters of 5 - 13 mm provide high cable strain relief.

When locked, the housings fulfill the requirements of IP 67 protection, and require only little operating force thanks to a special profile gasket.

Red snap-in profiles offer up to 16 coding possibilities to avoid incorrect plugging. Marker labeling is also provided for. An internal metal sleeve and shroud on the panel mounting base provide optional EMC protection. Simple logistics due to the small number of individual components and high functionality of the housings help to save costs and increase availability. Mounting flanges on the panel mounting base accept the contact inserts. This allows internal and external wall mounting of the contact inserts.

The male and female inserts in D-SUB 25 format enable 25 data lines up to 0.35 mm^2 conductor cross section or 15 lines with 0.5 mm^2 conductor cross section to be connected. The connection points are clearly numbered. This facilitates any start-up under field conditions.

Industrial connectors are available for the sleeve and mounting side. They are made with screw connection, for soldering onto printed circuit boards, with a flatribbon cable connection and for crimp contacts. For currents up to 40 A or in combination with signal lines, two versions are available as male and female connectors. The use of these plug connectors saves space on the inside of the device. The contacts are equipped with U-grooves for manual solder connection and cover the maximum possible cross section range.



VARIOSUB D-SUB 25 Contact Inserts Screw Connection



Description		Туре	Order No.	Pcs./Pkt.
Male contact inserts, with PCB and 25 x MPT 0,5 screw connections		VS-25-ST-DSUB/25-MPT-0,5	16 89 78 9	10
Female contact inserts, with PCB and 25 x MPT 0,5 screw connections		VS-25-BU-DSUB/25-MPT-0,5	16 89 77 6	10
Technical data				
Mechanical data				
Insertion force per signal contact	[N]	≤ 3.3		
Extraction force per signal contact	[N]	≤ 2.2		
Insertion/withdrawal cycles		≥ 200		
Material and surfaces				
Insulating body		PBTP		
Contact material		Cu alloy		
Contact surface		Ni/Au		
Electrical data				
Max. amperage	[A]	1		
Operating voltage	[V]	63		
Contact resistance per contact pair	[mΩ]	≤ 2.5		
Insulation resistance	[MΩ]	≥ 5000		
Thermal and climatice data	-			
Temperature range	[°C]	- 20 to + 7	0	

VARIOSUB D-SUB 25 Contact Inserts Solder Connection







Description		Туре	Order No.	Pcs./Pkt.
Male contact inserts, solder connection, 25-pos., with straight solder pins, with hole		VS-25-ST-DSUB-EG	16 89 89 9	10
Female contact inserts, solder connection, 25-pos., with straight solder pins, with hole		VS-25-BU-DSUB-EG	16 89 90 9	10
Male contact inserts, solder connection, 25-pos., with angled solder pins, with thread		VS-25-ST-DSUB-ER	16 89 87 3	10
Female contact inserts, solder connection, 25-pos., with angled solder pins, with thread		VS-25-BU-DSUB-ER	16 89 88 6	10
Technical data				
Mechanical data	[h 1]			
Insertion force per signal contact Extraction force per signal contact	[N] [N]		3.3 2.2	
Insertion/withdrawal cycles	[14]		200	
Material and surfaces				
Insulating body		PE	BTP	
Contact material		Cu	alloy	
Contact surface		Ni	/Au	
Electrical data				
Max. amperage	[A]		1	
Operating voltage	[V]		3	
Contact resistance per contact pair	[mΩ]		2.5	
Insulation resistance	[MΩ]	≥ 5	000	
Thermal and climatice data			105	
Temperature range	[°C]	55 to	o + 125	

Phoenix Contact page 3 of 12

VARIOSUB D-SUB 25 Contact Inserts Flat-Ribbon Cable Connection



Description	Туре	Order No.	Pcs./Pkt.
Male contact inserts, flat-ribbon cable connection, 25-pos., with holes	VS-25-ST-DSUB-FK	16 89 91 2	10
Female contact inserts, flat-ribbon cable connection, 25-pos., with holes	VS-25-BU-DSUB-FK	16 89 92 5	10
Technical data			
Mechanical data			
Insertion force per signal contact [N			
Extraction force per signal contact [N			
Insertion/withdrawal cycles	≥ 200		
Material and surfaces			
Insulating body	PBTP		
Contact material	Cu alloy		
Contact surface	Ni/Au		
Electrical data			
Max. amperage [A			
Operating voltage [V			
Contact resistance per contact pair [mΩ			
Insulation resistance [MG] ≥ 5000		
Thermal and climatice data		_	
Temperature range [°C	55 to + 12	5	

VARIOSUB D-SUB 25 Contact Inserts Crimp Connection



Description		Туре	Order No.	Pcs./Pkt.
Male contact carrier, crimp contact carriers, 25-pos., with thread		VS-25-ST-DSUB-CD-G	16 89 93 8	10
Female contact carrier, crimp contact carriers, 25-pos., with thread		VS-25-BU-DSUB-CD-G	16 89 94 1	10
Male contact carrier, crimp contact carriers, 25-pos., with holes		VS-25-ST-DSUB-CD-B	16 89 95 4	10
Female contact carrier, crimp contact carriers, 25-pos., with holes		VS-25-BU-DSUB-CD-B	16 89 96 7	10
Accessories				
Turned male crimp contacts, surface gold-plated	AWG 24-20 AWG 28-24	VS-ST-CD-1,0/14,8/0,5 VS-ST-CD-1,0/14,8/0,2	16 88 96 8 16 88 97 1	30
Turned female crimp contacts, surface gold-plated	AWG 24-20 AWG 28-24	VS-BU-CD-1,0/14,4/0,5 VS-BU-CD-1,0/14,4/0,2	16 88 98 4 16 88 99 7	30
Technical data				
Mechanical data Insertion force per signal contact Extraction force per signal contact Insertion/withdrawal cycles Electrical data	[N] [N]	<	\$ 3.3 \$ 2.2 \$ 200	
Max. amperage Operating voltage Insulation resistance Thermal and climatice data	[A] [V] [ΜΩ]		1 63 5000	
Temperature range	[°C]	- 55	to + 125	

Phoenix Contact page 5 of 12

VARIOSUB D-SUB 25 Contact Inserts with High Current Contacts Solder Connection





Description		Туре	Order No.	Pcs./Pkt.
Male contact carrier, for power contacts, 5-pos.		VS-25-ST-DSUB-5P	16 89 97 0	10
Female contact carrier, for power contacts, 5-pos.		VS-25-BU-DSUB-5P	16 89 98 3	10
Accessories				
Male power contact for 20 A, with U-groove solder connection		VS-ST-LK-3,6/22,4/2,6	16 88 24 3	30
Female power contact for 20 A, with U-groove solder connection		VS-BU-LK-3,6/22,8/2,6	16 88 25 6	30
Male power contact for 40 A, with U-groove solder connection		VS-ST-LK-3,6/22,4/4,6	16 88 26 9	30
Female power contact for 40 A, with U-groove solder connection		VS-BU-LK-3,6/22,8/4,6	16 88 27 2	30
Technical data				
Mechanical data Insertion/withdrawal cycles Material and surfaces		≥ 50	0	
Insulating body Housing Housing surface Contact material		PBTP GV (U Stee Tin-pla Cu all	l ted oy	
Contact surface Electrical data		0.8 μm gold c	ver nickel	
Max. amperage, power contacts Operating voltage Contact resistance per contact pair Insulation resistance Specific contact resistance Specific internal insulation resistance	[A] [V] [mΩ] [ΜΩ] [Ωcm] [KV/mm]	20 or 125 ≤ 2.5 ≥ 500 10 ¹¹ 50	5	
Thermal and climatice data Temperature range	[°C]	- 20 to -	⊦ 80	

Note: The power contacts must be ordered separately since they are not included in the scope of supply of the contact carriers of combi contact inserts.

VARIOSUB D-SUB 25 Contact Inserts with High Current and Signal Contacts **Solder Connection**



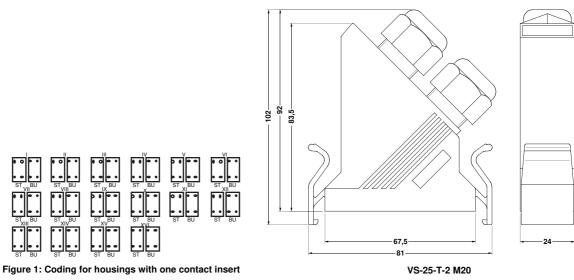
Description		Туре	Order No.	Pcs./Pkt.
Male contact carrier, for 3 power contacts, with 10 signal contacts, U-groove solder connection		VS-25-ST-DSUB-3P-10S	16 89 99 6	10
Female contact carrier, for 3 power contacts, with 10 signal contacts, U-groove solder connection		VS-25-BU-DSUB-3P-10S	16 90 00 8	10
Accessories				
Male power contact for 20 A, with U-groove solder connection		VS-ST-LK-3,6/22,4/2,6	16 88 24 3	30
Female power contact for 20 A, with U-groove solder connection		VS-BU-LK-3,6/22,8/2,6	16 88 25 6	30
Male power contact for 40 A, with U-groove solder connection		VS-ST-LK-3,6/22,4/4,6	16 88 26 9	30
Female power contact for 40 A, with U-groove solder connection		VS-BU-LK-3,6/22,8/4,6	16 88 27 2	30
Technical data				
Mechanical data Insertion/withdrawal cycles Material and surfaces		≥ 500		
Insulating body Housing		PBTP GV (UL 9 Steel	4 V0)	
Housing surface Contact material		Tin-plated Cu alloy	ł	
Contact surface		0.8 μm gold ove	r nickel	
Electrical data	[4]	5		
Max. amperage, signal contacts Max. amperage, power contacts	[A] [A]	5 20 or 40		
Operating voltage	[A] [V]	125		
Thermal and climatice data	[v]	123		
Temperature range	[°C]	- 20 to + 8	0	
<u> </u>	[-]		~	

Note: The power contacts must be ordered separately since they are not included in the scope of supply of the contact carriers of combi contact inserts.

VARIOSUB D-SUB 25 Sleeve Housings



Description	Туре	Order No.	Pcs./Pkt.
Plastic sleeve housing, with Push-Pull locking for panel mounting base, with 2 inclined M 20 lamellar screw connections, with 2 screws for fastening the contact inserts	VS-25-T-2 M20	16 89 79 2	5
Accessories			L
M 20 cap nut with seal for conductor diameters from 5-13 mm	VS-M20 (5-13)	16 52 12 7	5
Cover cap, for vacant M 20 screw connections	VC-PG 11 BS	16 88 14 6	10
Coding profile, made of red plastic, mounted in the panel mounting base and sleeve housing (4 profiles for each plug connector) see Fig. 1	CP-HCC 4	16 00 02 7	100
Marker labels, for snapping in	ZBN 18: UNBEDRUCKT	28 09 12 8	10
EMC internal sleeve, with connection clamp and screw for contacting 2 conductor screens	VS-25-TI-2EMV	16 89 80 2	5
Protective cover , for covering the contact insert in the panel mounting frame or sleeve housing	VS-25-SD	16 52 21 1	5
Technical data			
Insulation material		PA	
Inflammability class acc. to UL 94		V0	
Degree of protection		P 67	
Temperature range [°C]	- 20	to + 80	

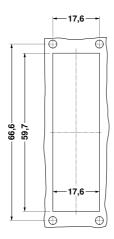


Phoenix Contact page 8 of 12

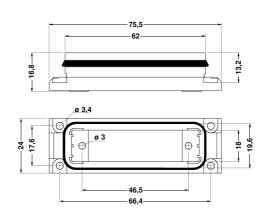
VARIOSUB D-SUB 25 Panel Mounting Frames



Description	Туре	Order No	Pcs./Pkt.
Plastic panel mounting frame, with radially-acting profile gasket mounted, with enclosed self-adhesive flat gasket (without mounting screws on the device side)	VS-25-A	16 89 75 () 5
Accessories			
EMC shroud, for contacting a D-SUB contact insert on the mounting side with the outer wall of the housing	VS-25-A-EMV-S	16 89 76 3	3 5
Protective cover , for covering the contact insert in the panel mounting frame or sleeve housing	VS-25-SD	16 52 21	5
Technical data			
Insulation material		PA	
Inflammability class acc. to UL 94		VO	
Degree of protection		IP 67	
Temperature range [°C]		- 20 to + 80	



Panel cutout: VS-25-A



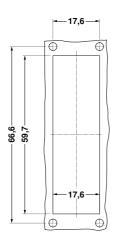
Dimensional drawing: VS-25-A Phoenix Contact page 9 of 12

VARIOSUB D-SUB 25 Panel Mounting Frames with Gender Changer

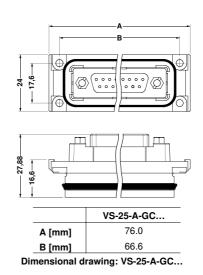


The illustration shows the 9-pos. version

Description		Туре	Order No.	Pcs./Pkt.
Panel mounting frame, with gender changer	Female / Female	VS-25-A-GC-BU/BU	16 89 73 4	5
Panel mounting frame, with gender changer	Male / Male	VS-25-A-GC-ST/ST	16 89 74 7	5
Technical data				
Insulation material		F	PA	
Inflammability class acc. to UL 94		١	/0	
Degree of protection		IP	67	
Temperature range	[°C]	- 20 t	0 + 80	



Panel cutout: VS-25-A-GC...



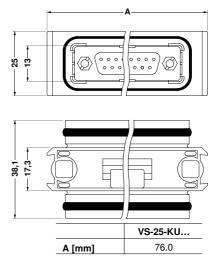
Phoenix Contact page 10 of 12

VARIOSUB D-SUB 25 Couplings



The illustration shows the 9-pos. version

Description		Туре	Order No.	Pcs./Pkt.
Coupling, 25-pos.,	Female / Female	VS-25-KU-BU/BU	16 89 67 9	5
Coupling, 25-pos.	Male / Male	VS-25-KU-ST/ST	16 89 68 2	5
Technical data				
Insulation material		P	A	
Inflammability class acc. to UL 94		V	0	
Degree of protection		IP	67	
Temperature range	[°C]	- 20 to	o + 80	



Dimensional drawing: VS-25-KU...

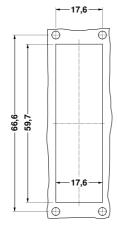
Phoenix Contact page 11 of 12

VARIOSUB D-SUB 25 Plug Connector Sets

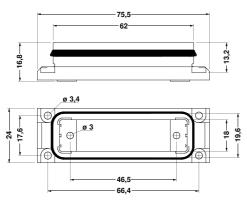




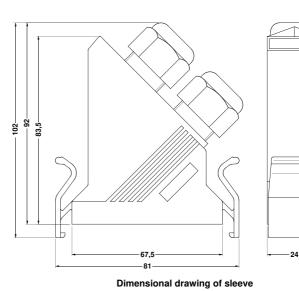
Description	Туре	Order No.	Pcs./Pkt.
Set VARIOSUB D-SUB 25, standard version for D-SUB 25 contact inserts, with Push-Pull locking, IP 67	VS-25-SET-STD	16 52 19 8	1
Set VARIOSUB D-SUB 25, EMC version for D-SUB 25 contact inserts, with Push-Pull locking, IP 67	VS-25-SET-EMV	16 52 20 8	1
Accessories			
Protective cover , for covering the contact insert in the panel mounting frame or sleeve housing	VS-25-SD	16 52 21 1	5
Technical data			
Insulation material		PA	
Inflammability class acc. to UL 94		V0	
Degree of protection		IP 67	
Temperature range [°C]		- 20 to + 80	



Panel cutout of panel mounting frame



Dimensional drawing of panel mounting frame



Phoenix Contact page 12 of 12

www.phoenixcontact.com

TNR: 5127629-00

© Phoenix Contact 03.03.03