imall

Chipsmall Limited consists of a professional team with an average of over 10 year of expertise in the distribution of electronic components. Based in Hongkong, we have already established firm and mutual-benefit business relationships with customers from, Europe, America and south Asia, supplying obsolete and hard-to-find components to meet their specific needs.

With the principle of "Quality Parts, Customers Priority, Honest Operation, and Considerate Service", our business mainly focus on the distribution of electronic components. Line cards we deal with include Microchip, ALPS, ROHM, Xilinx, Pulse, ON, Everlight and Freescale. Main products comprise IC, Modules, Potentiometer, IC Socket, Relay, Connector. Our parts cover such applications as commercial, industrial, and automotives areas.

We are looking forward to setting up business relationship with you and hope to provide you with the best service and solution. Let us make a better world for our industry!



Contact us

Tel: +86-755-8981 8866 Fax: +86-755-8427 6832 Email & Skype: info@chipsmall.com Web: www.chipsmall.com Address: A1208, Overseas Decoration Building, #122 Zhenhua RD., Futian, Shenzhen, China





Extract from the online catalog

VS-M12MSD-RJ45-933-B/ 5,0

Order No.: 1657258

http://eshop.phoenixcontact.de/phoenix/treeViewClick.do?UID=1657258

Assembled PROFINET cable, type B, CAT5e, shielded, star quad, AWG 22 stranded (7-wire), RAL 6018 (yellow-green), M12, 4 pos., D-coded on RJ45 connector, length: 5 m

Commercial data

GTIN (EAN)	4 046356 100496
sales group	D514
Pack	1 pcs.
Customs tariff	85444210
Catalog page information	Page 208 (PC-2007)



Product notes

<u> PROFI</u>

TNETT

WEEE/RoHS-compliant since: 01/01/2008



http://

www.download.phoenixcontact.com Please note that the data given here has been taken from the online catalog. For comprehensive information and data, please refer to the user documentation. The General Terms and Conditions of Use apply to Internet downloads.

Technical data

Mechanical characteristics

Number of positions	4
Shielded	Yes
Insertion/withdrawal cycles	≥ 100
Cable diameter	6.50 mm

VS-M12MSD-RJ45-933-B/ 5,0 Order No.: 1657258 http://eshop.phoenixcontact.de/phoenix/treeViewClick.do?UID=1657258

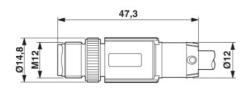
Cable structure	1x4xAWG22/7; SF-UTP
Smallest bending radius, fixed installation	52 mm
Smallest bending radius, movable installation	52 mm
Length of cable	5 m
Ambient temperature (operation)	-40 °C 70 °C (cable, fixed installation)
	-5 °C 50 °C (cable, flexible installation)
	(Male connector / female connector)
Material data	
Housing material	TPU/PA
Duter sheath, material	PVC
External sheath, color	green-yellow RAL 6018
Degree of protection	IP67/IP20
Electrical characteristics	
Rated voltage (III/3)	50 V
Fransmission characteristics (category)	CAT5 (IEC 11801:2002), CAT5e (TIA 568B:2001)
ine characteristics	
Cable type	PROFINET
Cable structure	1x4xAWG22/7; SF/Q
Conductor cross section	0.34 mm ²
WG signal line	22
Conductor structure signal line	7x 0.25 mm
core diameter including insulation	Approx. 1.5 mm
hickness, insulation	Approx. 0.9 mm (Outer cable sheath)
External cable diameter	6.50 mm
Vire colors	White, yellow, blue, orange
External sheath, color	Green RAL 6018
nsulation resistance	min. 0.5 GΩ*km
Conductor resistance	\leq 120 Ω/km
ransmission characteristics (category)	CAT5 (IEC 11801:2002), CAT5e (TIA 568B:2001)
Norking capacitance	52 pF
Wave impedance	100 Ω ± 15 Ω (At 1- 100 MHz)
Signal runtime	5.3 ns/m
Coupling resistance	max. 20.00 mΩ/m
	2000 V

VS-M12MSD-RJ45-933-B/ 5,0 Order No.: 1657258 http://eshop.phoenixcontact.de/phoenix/treeViewClick.do?UID=1657258

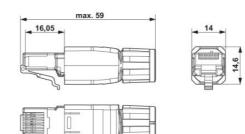
Test voltage Core/Shield	2000 V
Type of pair shielding	Aluminum-lined polyester foil
Overall twist	Star quad
Shielding	Tinned copper braided shield
Outer sheath, material	PVC
Material, inner sheath	PVC
Material conductor insulation	PE
Conductor material	Tin-plated Cu litz wires
Cable weight	67 kg/km
Smallest bending radius, fixed installation	min. 19.5 mm (cable, fixed installation)
Smallest bending radius, movable installation	min. 45.5 mm (cable, flexible installation)
Flame resistance	IEC 60332-1

Diagrams/Drawings

Dimensioned drawing




Plug M12x1, straight for bus cables and 12-17-pos.

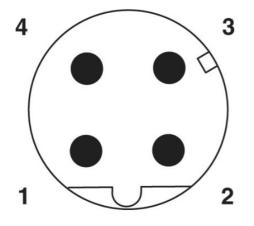


RJ45 plug connector, IP20

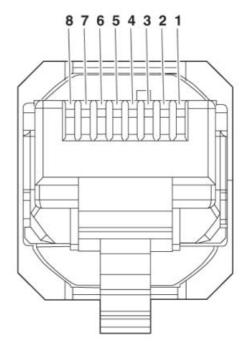
Circuit diagram



Schematic diagram



Pin assignment M12 male connector, 4-pos., D-coded, male side



Connector pin assignment plug RJ45

Address

PHOENIX CONTACT Deutschland GmbH Flachsmarktstr. 8 32825 Blomberg,Germany Phone +49 5235 3 12000 Fax +49 5235 3 41200 http://www.phoenixcontact.de



© 2011 Phoenix Contact Technical modifications reserved;