mail

Chipsmall Limited consists of a professional team with an average of over 10 year of expertise in the distribution of electronic components. Based in Hongkong, we have already established firm and mutual-benefit business relationships with customers from, Europe, America and south Asia, supplying obsolete and hard-to-find components to meet their specific needs.

With the principle of "Quality Parts, Customers Priority, Honest Operation, and Considerate Service", our business mainly focus on the distribution of electronic components. Line cards we deal with include Microchip, ALPS, ROHM, Xilinx, Pulse, ON, Everlight and Freescale. Main products comprise IC, Modules, Potentiometer, IC Socket, Relay, Connector. Our parts cover such applications as commercial, industrial, and automotives areas.

We are looking forward to setting up business relationship with you and hope to provide you with the best service and solution. Let us make a better world for our industry!



Contact us


Tel: +86-755-8981 8866 Fax: +86-755-8427 6832 Email & Skype: info@chipsmall.com Web: www.chipsmall.com Address: A1208, Overseas Decoration Building, #122 Zhenhua RD., Futian, Shenzhen, China



Section 10 D-SUB Hoods and Accessories_

The diversity of different applications and market requirements makes it necessary to offer a comprehensive line of hoods and backshells. The CONEC product line includes shielded hoods made of metal, plastic, Metallized plastic and plastic with metal inserts.

Connectors with high current or coaxial contacts require special hoods with adapted interiors. In these cases the height of the housing is particularly important to assure faultless seating of the contacts. The cable should exit from the hood or backshell without introducing any strain on the contacts.







A special developed hood with an IP67 rating is available to provide optimal water resistance for D-SUB Connectors.

The input/output connector product line is supplemented by a wide array of accessories.

The various caps, hardware and latches are available for use with these D-subminiature connectors, whether standard, high density, combination or filter designs are selected.

Various materials and designs in plastic, steel or stainless steel, as well as M3 or 4-40 UNC thread designs, are deliverable as standard or on request.

For special application please contact the factory.



D-SUB Metal Hood

Straight cable entry – 9-50 pos.



RoHS compliant – CSA listed, File No.: LR 115000-1 – UL listed, File No.: E202784 **PRODUCT DRAWING**

4-40 UNC M3 E Short screw

No. of pos. A D ØF В С E 09 31.70 25.00 30.00 32.70 15.00 5.00 5.00 15 40.00 33.30 32.00 34.70 15.00 25 53.70 47.00 35.00 37.70 15.00 7.00 37 70.20 63.50 41.00 43.70 15.00 7.00 50 67.80 61.10 41.00 43.70 17.70 9.30

Zinc die-cast hood, EMI/RFI shielding

- short screws 4-40 UNC or M3 thread - jack screws 4-40 UNC or M3 thread

Description_

Cable sleeve

Housing nickel plated

Bulk or single packaged units

Fastening:

-

Order data.

D-SUB Metal hood – Short screw			
No. of pos.	Design	Part Number	
09	4-40 UNC Short screw	165 X 17409 X	
15	4-40 UNC Short screw	165 X 17419 X	
25	4-40 UNC Short screw	165 X 17429 X	
37	4-40 UNC Short screw	165 X 17439 X	
50	4-40 UNC Short screw	165 X 17449 X	
09	M3 Short screw	165 X 17459 X	
15	M3 Short screw	165 X 17469 X	
25	M3 Short screw	165 X 17479 X	
37	M3 Short screw	165 X 17489 X	
50	M3 Short screw	165 X 17499 X	

D-SUB Metal hood – Jack screw			
No. of pos.	Design	Part Number	
09	4-40 UNC Jack screw	165 X 17309 X	
15	4-40 UNC Jack screw	165 X 17319 X	
25	4-40 UNC Jack screw	165 X 17329 X	
37	4-40 UNC Jack screw	165 X 17339 X	
50	4-40 UNC Jack screw	165 X 17349 X	
09	M3 Jack screw	165 X 17359 X	
15	M3 Jack screw	165 X 17369 X	
25	M3 Jack screw	165 X 17379 X	
37	M3 Jack screw	165 X 17389 X	
50	M3 Jack screw	165 X 17399 X	

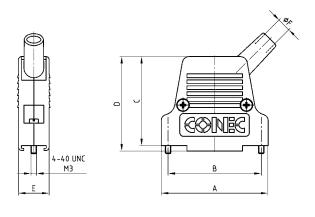
D-SUB Metal Hood

Side cable entry – 9-50 pos.



RoHS compliant - CSA listed, File No.: LR 115000-1 - UL listed, File No.: E202784

PRODUCT DRAWING_



No. of pos.	Α	В	С	D	E	ØF
09	31.80	25.00	39.50	42.40	15.40	5.00
15	40.30	33.30	41.00	43.50	15.40	5.00
25	54.00	47.00	45.00	47.70	15.40	7.00
37	70.20	63.50	48.00	50.40	15.40	7.00
50	67.80	61.10	48.00	50.40	18.50	9.30

Zinc die-cast hood, EMI/RFI shielding

- short screws 4-40 UNC or M3 thread

Description_

Cable sleeve

Housing nickel plated

Bulk or single packaged units


Fastening:

-

ORDER DATA_

D-SUB Metal hood – Short screw		D-SUB Metal hood – Short screw			
No. of po	os. Design 4-40 UNC	Part Number	No. of po	os. Design M3	Part Number
09	Short screw	165 X 17559 X	09	Short screw	165 X 17609 X
15	Short screw	165 X 17569 X	15	Short screw	165 X 17619 X
25	Short screw	165 X 17579 X	25	Short screw	165 X 17629 X
37	Short screw	165 X 17589 X	37	Short screw	165 X 17639 X
50	Short screw	165 X 17599 X	50	Short screw	165 X 17649 X

Variable cable entries - 9-50 pos. - Without jack screws



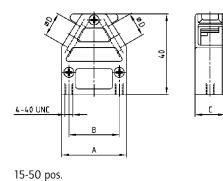
RoHS compliant - CSA listed, File No.: LR 115000-1 - UL listed, File No.: E202784

DESCRIPTION.

- Zinc die-cast hood, EMI/RFI shielding -
- Two designs:
 - Type 1: 1.575"/40 mm height - Type 2: 2.165"/55 mm height
- Delivery includes: Hood with covers, blanking plugs, screws for assembly
- Cable clamp must be ordered separately
- Crimp fitting and crimp tool please contact factory
- Bulk or single packaged units

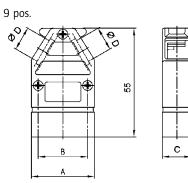
PRODUCT DRAWING.

Type 1: Installation height 1.575"/40 mm 9 pos.

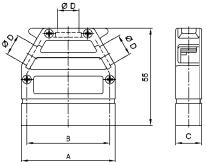


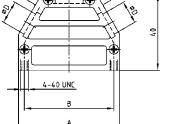
ivo. or pos.	A	D	L	00
09	32.00	25.00	14.80	12.10
15	39.30	33.30	14.80	12.10
25	53.20	47.04	14.80	12.10
37	69.50	63.50	14.80	12.10
50	67.00	61.10	17.80	14.60

Type 2: Installation height 2.165"/55 mm









øD



ORDER DATA

D-SUB MET	D-SUB Metal hood – Variable cable entries – Type 1			
No. of pos.	Design	Part Number		
09	Housing/Two side cable entries	165 X 10819 X		
15	Housing/Two side cable entries	165 X 10829 X		
25	Housing/Three cable entries	165 X 10839 X		
37	Housing/Three cable entries	165 X 10849 X		
50	Housing/Three cable entries	165 X 10859 X		
09-37	Cable clamp	160 X 11189 X		
50	Cable clamp	160 X 11199 X		

D-SUB Metal hood – Variable cable entries – Type 2			
No. of pos.	Design	Part Number	
09	Housing/Two side cable entries	165 X 11159 X	
15	Housing/Two side cable entries	165 X 10869 X	
25	Housing/Three cable entries	165 X 10879 X	
37	Housing/Three cable entries	165 X 10889 X	
50	Housing/Three cable entries	165 X 10899 X	
09-37	Cable clamp	160 X 11189 X	
50	Cable clamp	160 X 11199 X	

For single packaged add the letter $_{\mu}E^{\prime\prime}$ at the end of the part number.

Variable cable entries – 9-50 pos. – Jack screws



RoHS compliant - CSA listed, File No.: LR 115000-1 - UL listed, File No.: E202784

Description_

- Zinc die-cast hood, EMI/RFI shielding
- Two designs:
 - Type 1: 1.575" / 40 mm height - Type 2: 2.165" / 55 mm height
- Delivery includes: Hood, blanking plugs, screws for assembly grounding screws, 4-40 UNC jack screws
- Cable clamp must be ordered separately
- Crimp fitting and crimp tool please contact factory
- Bulk or single packaged units

ØΕ

12.10

12.10

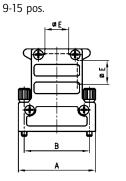
12.10

12.10

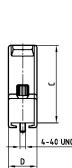
14.60

M3 thread design for jack screws available on request

Type 1: max. installation height 42 mm

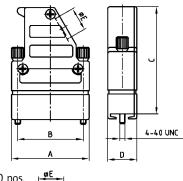


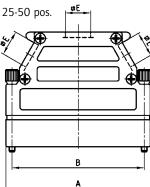
PRODUCT DRAWING



2 mm	No. of pos.	Α	В
	09	31.00	25.00
	15	39.40	33.30
	25	53.20	47.04
	37	69.60	63.50
	50	67.00	61.10
4-40 UNC			
	-		

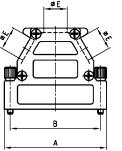
Type 2: max. Installation height 57 mm 9-15 pos.

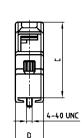




D-SUB Metal hood – Variable cable entries – jack screw – Type 2			
No. of pos.	Design	Part Number	
09	Housing/One side cable entry	165 X 14409 X	
15	Housing/One side cable entry	165 X 14419 X	
25	Housing/Three cable entries	165 X 14429 X	
37	Housing/Three cable entries	165 X 14439 X	
50	Housing / Three cable entries	165 X 14449 X	
09-37	Cable clamp	160 X 11189 X	
50	Cable clamp	160 X 11199 X	

25-50 pos.







Dim. C (Type 1)

35.50

40.00

40.00

40.00

42.00

Dim. C (Type 2)

50.50

55.00

55.00

55.00

57.00

D

14.80

14.80

14.80

14.80

17.80

ORDER DATA

D-SUB Metal hood - Variable cable entries - jack screw - Type 1			
No. of pos.	Design	Part Number	
09	Housing/One straight cable entry	165 X 11609 X	
15	Housing/One straight/One side cable entry	165 X 11619 X	
25	Housing/Three cable entries	165 X 11629 X	
37	Housing/Three cable entries	165 X 11639 X	
50	Housing / Three cable entries	165 X 11649 X	
09-37	Cable clamp	160 X 11189 X	
50	Cable clamp	160 X 11199 X	

Variable cable entries – 9-50 pos. – Slide lock



RoHS compliant - CSA listed, File No.: LR 115000-1 - UL listed, File No.: E202784 PRODUCT DRAWING

DESCRIPTION_

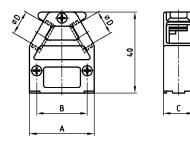
15-50 pos.

- Zinc die-cast hood, EMI/RFI shielding
- Design: 9 pos. = two sided cable entries,

15-50 pos. = three cable entries

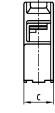
- Delivery includes: Hood, blanking plugs, screws for assembly, grounding screw, slide lock, spring
- Cable clamp must be ordered separately
- Crimp fitting and crimp tool please contact factory
- Bulk or single packaged units

9 pos.



۵

9 R



<u> </u>]
Spring	Slide lock	l



Locking hooks for slide lock

€	Ŧ	₽
5		3

Cable clamp

No. of pos.	Α	В	С	ØD
09	32.00	25.00	14.80	12.10
15	39.30	33.30	14.80	12.10
25	53.20	47.04	14.80	12.10
37	69.50	63.50	14.80	12.10
50	67.00	61.10	17.80	14.60

ORDER DATA_

D-SUB Metal hood – Variable cable entries				
No. of pos.	Design	Part Number		
09	Housing/Two side cable entries	165 X 11659 X		
15	Housing/Three cable entries	165 X 11669 X		
25	Housing/Three cable entries	165 X 11679 X		
37	Housing/Three cable entries	165 X 11689 X		
50	Housing/Three cable entries	165 X 11699 X		

D-SUB Metal hood – Cable clamp – Slide lock				
No. of pos.	Design	Part Number		
09-37	Cable clamp	160 X 11189 X		
50	Cable clamp	160 X 11199 X		
09-37	Locking hooks for slide lock	165 X 10119 X		
50	Locking hooks for slide lock	165 X 10129 X		

Variable cable entries - 9-50 pos. - Without jack screws



Description_

- Zinc die-cast hood, EMI/RFI shielding -
- Design:
- 9 pos. = two side cable entries,
 - 15-50 pos. = three cable entries
- Internal ground

15-50 pos.

-Jua alle

Cable entry

۲

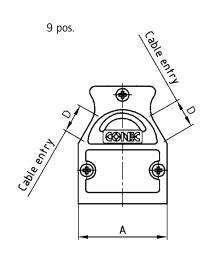
۲

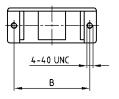
GOINES

A

Bulk or single packaged units

PRODUCT DRAWING







No. of pos.	А	В	С	D
09	31.00	25.00	14.80	12 x 9.0
15	39.00	33.30	14.80	12 x 9.0
25	53.00	47.00	14.80	12 x 9.0
37	69.50	63.50	14.80	12 x 9.0
50	67.00	61.10	17.60	14.3 x 11.6

Ł

C

ORDER DATA

D-SUB Metal hood					
No. of pos.	Design	Part Number			
09	Housing/Two side cable entries	600 X 51109 X			
15	Housing / Three cable entries	600 X 51115 X			
25	Housing/Three cable entries	600 X 51125 X			
37	Housing / Three cable entries	600 X 51137 X			
50	Housing/Three cable entries	600 X 51150 X			
09-37	Cable clamp	160 X 10139 X			
50	Cable clamp	160 X 10149 X			

For single packaged add the letter $_{\mu}E^{\prime\prime}$ at the end of the part number.

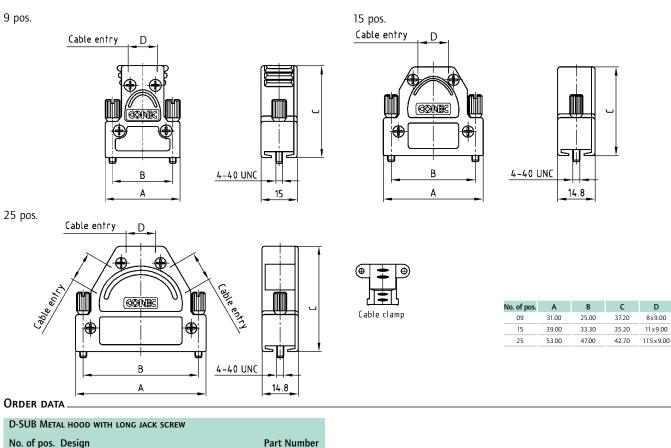
Variable cable entries - 9-25 pos. - Jack screws



RoHS compliant – CSA listed, File No.: LR 115000-1 – UL listed, File No.: E202784 PRODUCT DRAWING

DESCRIPTION_


- Zinc die-cast hood, EMI/RFI shielding
- Designs:
 - 9-15 pos. = one straight cable entry, 25 pos. = three cable entries
- Internal ground
- 4-40 UNC jack screw
- M3 thread design for jack screws available on request
- Bulk or single packaged units
- Cable clamps must be ordered separately



No. 01 pos.	Design	rait number
09	Housing/One straight cable entry	600 X 51209 X
15	Housing/One straight cable entry	600 X 51215 X
25	Housing/Three cable entries	600 X 51225 X
09-25	Cable clamp	160 X 10139 X

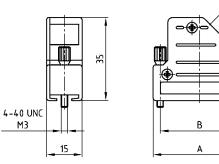
D-SUB Metal Hood

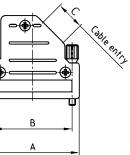
Side cable entry - 9-25 pos. - Jack screws



RoHS compliant - CSA listed, File No.: LR 115000-1 - UL listed, File No.: E202784

PRODUCT DRAWING_





No. of pos.	А	В	С
09	31.00	25.00	10x9.2
15	39.00	33.30	12 x 9.2
25	53.00	47.00	12 x 9.2

Description_

Fastening:

Internal ground

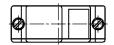
Zinc die-cast hood, EMI/RFI shielding

jack screws 4-40 UNC or M3 thread

■ Cable clamps must be ordered separately

■ Bulk or single packaged units

Cable clamp



ORDER DATA

D-SUB Metal hood – Side cable entry				
No. of pos.	Design	Part Number		
09	4-40 UNC Jack screw	600 X 51309 X		
15	4-40 UNC Jack screw	600 X 51315 X		
25	4-40 UNC Jack screw	600 X 51325 X		
09-25	Cable clamp	160 X 10139 X		

D-SUB Metal hood – Side cable entry				
No. of pos.	Design	Part Number		
09	M3 Jack screw	600 X 51609 X		
15	M3 Jack screw	600 X 51615 X		
25	M3 Jack screw	600 X 51625 X		
09-25	Cable clamp	160 X 10139 X		

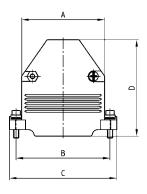
Straight cable entry - 9-50 pos. - With jack screws

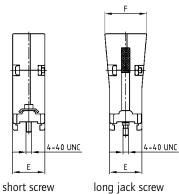


DESCRIPTION_

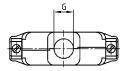
- Zinc die-cast hood, EMI/RFI shielding
- Simple assembly
- Fastening:
 - Short screw Thread 4-40 UNC
 - Jack screw Thread 4-40 UNC
- Bulk or single packaged units

RoHS compliant – CSA listed, File No.: LR 115000-1 – UL listed, File No.: E202784 PRODUCT DRAWING





No. of pos.	Α	В	С	D	E	F	G
09	19.80	25.00	31.00	47.00	15.60	-	8.50
15	27.90	33.30	40.20	48.30	16.20	-	10.00
25	41.50	47.00	53.70	48.80	16.20	-	11.00
37	57.80	63.50	69.00	48.50	16.20	20.80	14.00
50	55.00	61.10	67.00	48.50	18.70	23.20	12.30



ORDER DATA

D-SUB Metal hood – Straight cable entry				
No. of pos.	Design 4-40 UNC	Part Number		
09	Short screw	300 X 11129 X		
15	Short screw	300 X 11139 X		
25	Short screw	300 X 11149 X		
37	Short screw	300 X 11159 X		
50	Short screw	300 X 11169 X		

D-SUB Metal hood – Straight cable entry				
No. of pos.	Design 4-40 UNC	Part Number		
09	Jack screw	300 X 11179 X		
15	Jack screw	300 X 11189 X		
25	Jack screw	300 X 11199 X		
37	Jack screw	300 X 11209 X		
50	Jack screw	300 X 11219 X		

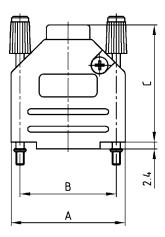
D-SUB Metal Hood

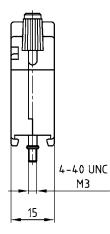
Straight cable entry - 9-37 pos. - Jack screws



RoHS compliant - CSA listed, File No.: LR 115000-1 - UL listed, File No.: E202784

PRODUCT DRAWING_





No. of pos.	Α	В	С
09	31.00	25.00	38.30
15	39.50	33.30	40.50
25	53.40	47.00	47.30
37	70.90	63.50	52.20

DESCRIPTION_

Fastening:

Plastic strain relief

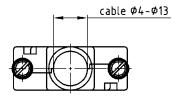
Housing nickel plated

 Zinc die-cast hood, EMI/RFI shielding

jack screws 4-40 UNC or M3 thread

Bulk or single packaged units

Attentuation factor: > 40dB between 30 Mhz and 2 GHz
 Crimp fitting and crimp tool please contact factory




ORDER DATA_

D-SUB Metal hood – Straight cable entry				
No. of pos	s. Design 4-40 UNC	Part Number		
09	Jack screw	165 X 02609 X		
15	Jack screw	165 X 02619 X		
25	Jack screw	165 X 02629 X		
37	Jack screw	165 X 02639 X		

D-SUB Metal hood – Straight cable entry				
No. of pos.	Design M3	Part Number		
09	Jack screw	165 X 02649 X		
15	Jack screw	165 X 02659 X		
25	Jack screw	165 X 02669 X		
37	Jack screw	165 X 02679 X		

Side cable entry - 9-37 pos. - Jack screws



RoHS compliant - CSA listed, File No.: LR 115000-1 - UL listed, File No.: E202784 PRODUCT DRAWING

DESCRIPTION_

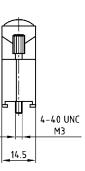
15-37 pos.

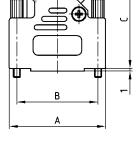
Cable of

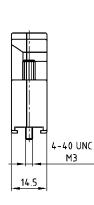
- Zinc die-cast hood, EMI/RFI shielding -
- Plastic strain relief
- Fastening:
- jack screws 4-40 UNC or M3 thread
- Housing nickel plated
- Attentuation factor: > 40dB between 30 Mhz and 2 GHz
- Crimp fitting and crimp tool please contact factory
- Bulk or single packaged units

29.8 31.2 19.3 12.5 MЗ 14.5











No. of pos.	Α	В	С
09	31.00		36.20
15	39.50	33.30	40.20
25	53.20	47.00	40.20
37	69.70	63.50	40.20

ORDER DATA

D-SUB Metal hood – Side cable entry				
No. of pos	s. Design 4-40 UNC	Part Number		
09	Jack screw	165 X 02689 X		
15	Jack screw	165 X 02699 X		
25	Jack screw	165 X 02709 X		
37	Jack screw	165 X 02719 X		

D-SUB Metal hood – Side cable entry			
No. of pos.	Design M3	Part Number	
09	Jack screw	165 X 02729 X	
15	Jack screw	165 X 02739 X	
25	Jack screw	165 X 02749 X	
37	Jack screw	165 X 02759 X	

For single packaged add the letter "E" at the end of the part number.

9 pos.

D-SUB PLASTIC HOOD

Side cable entry – 9-50 pos. – With and without internal shielding



RoHS compliant - CSA listed, File No.: LR 115000-1 - UL listed, File No.: E202784 PRODUCT DRAWING.

DESCRIPTION_

- Material: Poylcarbonate Black or Grey + Glas filled -
- Design:
 - without shielding
 - with internal shielding
- Fastening:

15-50 pos.

50

09

15

25

37

50

09

15

25

37

50

09

15

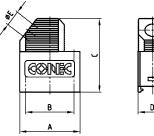
25

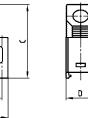
37

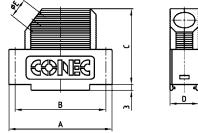
50

- Metal jack screw with plastic head or full metal jack screws Press-fit housing assembly
- Attentuation factor at 10 MHz > 60dB (shielded version)
- Bulk or single packaged units

9 pos.







No. of pos.	Α	В	С	D	ØE
09	31.30	25.00	39.15	15.00	8.00
15	39.62	33.30	39.15	15.00	9.00
25	53.52	47.00	39.15	15.00	11.00
37	69.80	63.50	39.15	15.00	11.00
50	67.41	61.10	39.15	19.00	14.50

4-40 UNC Metal screw

ORDER DATA_

No. of pos. Design

29.9



Metal screw with plastic head

D-SUB PLASTIC HOOD - SIDE CABLE ENTRY - UNSHIELDED

D-SUB Plastic hood - Side cable entry - Shielded No. of pos. Design 09 Black housing / Metal jack screw / Plastic head 15 Black housing / Metal jack screw / Plastic head Black housing / Metal jack screw / Plastic head 25 37 Black housing / Metal jack screw / Plastic head

Black housing / Full metal jack screw

Grey housing / Full metal jack screw

Black housing / Metal jack screw / Plastic head

Grey housing / Metal jack screw / Plastic head

Grey housing / Metal jack screw / Plastic head

Grey housing/Metal jack screw/Plastic head

Grey housing/Metal jack screw/Plastic head

Grey housing / Metal jack screw / Plastic head

09	Black housing / Metal jack screw / Plastic head	165 X 11709 X
15	Black housing/Metal jack screw/Plastic head	165 X 11719 X
25	Black housing / Metal jack screw / Plastic head	165 X 11729 X
37	Black housing/Metal jack screw/Plastic head	165 X 11739 X
50	Black housing / Metal jack screw / Plastic head	165 X 11749 X
09	Black housing / Full metal jack screw	165 X 00829 A
15	Black housing / Full metal jack screw	165 X 00839 A
25	Black housing / Full metal jack screw	165 X 00849 A
37	Black housing / Full metal jack screw	165 X 00859 A
50	Black housing / Full metal jack screw	165 X 00869 A
09	Grey housing/Metal jack screw/Plastic head	165 X 16019 X
15	Grey housing/Metal jack screw/Plastic head	165 X 16029 X
25	Grey housing/Metal jack screw/Plastic head	165 X 16039 X
37	Grey housing/Metal jack screw/Plastic head	165 X 16049 X
50	Grey housing/Metal jack screw/Plastic head	165 X 16059 X
09	Grey housing / Full metal jack screw	165 X 16069 X
15	Grey housing / Full metal jack screw	165 X 16079 X
25	Grey housing / Full metal jack screw	165 X 16089 X
37	Grey housing / Full metal jack screw	165 X 16099 X
50	Grey housing / Full metal jack screw	165 X 16109 X

Part Number

For single packaged add the letter "E" at the end of the part number.

Part Number

165 X 11759 X

165 X 11769 X

165 X 11779 X

165 X 11789 X

165 X 11799 X

165 X 00779 A

165 X 00789 A

165 X 00799 A

165 X 00809 A

165 X 00819 A

165 X 16119 X

165 X 16129 X

165 X 16139 X

165 X 16149 X

165 X 16159 X

165 X 16169 X

165 X 16179 X

165 X 16189 X

165 X 16199 X

165 X 16209 X

Straight cable entry - 9-50 pos. - With jack screws

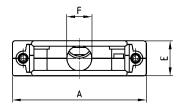


RoHS compliant – CSA listed, File No.: LR 115000-1 – UL listed, File No.: E202784 PRODUCT DRAWING

Description_

- Two-part plastic hood
- Integrated cable clamping
- Material:
 - Plastic hood grey/black: Polyamide + Glas filled, UL 94 V-0
 - Plastic hood metallized: ABS, UL 94 V-0
- Fastening:
 - 4-40 UNC jack screw
 - M3 jack screw
- Bulk or single packaged units

No. of pos.	Α	В	С	D	E	ØF
09	34.00	25.00	25.00	27.75	14.50	8.50
15	42.30	33.30	37.00	39.75	14.50	10.00
25	56.00	47.00	37.00	39.75	14.50	10.50
37	72.50	63.50	37.00	39.75	14.50	10.50
50	67.00	61.10	49.10	51.40	19.80	14.00



ORDER DATA

D-SUB Plastic hood – Straight cable entry					
No. of pos.	Design	Part Number			
09	Black housing / 4-40 UNC Jack screw	165 X 10139 X			
15	Black housing / 4-40 UNC Jack screw	165 X 10149 X			
25	Black housing / 4-40 UNC Jack screw	165 X 10159 X			
37	Black housing / 4-40 UNC Jack screw	165 X 10169 X			
50	Black housing / 4-40 UNC Jack screw	165 X 10179 X			
09	Black housing / M3 Jack screw	165 X 10189 X			
15	Black housing/M3 Jack screw	165 X 10199 X			
25	Black housing/M3 Jack screw	165 X 10209 X			
37	Black housing/M3 Jack screw	165 X 10219 X			
50	Black housing/M3 Jack screw	165 X 10229 X			
09	Grey housing / 4-40-UNC Jack screw	165 X 14109 X			
15	Grey housing / 4-40-UNC Jack screw	165 X 14119 X			
25	Grey housing / 4-40-UNC Jack screw	165 X 14129 X			
37	Grey housing / 4-40-UNC Jack screw	165 X 14139 X			
50	Grey housing / 4-40-UNC Jack screw	165 X 14149 X			
09	Grey housing / M3 Jack screw	165 X 14159 X			
15	Grey housing / M3 Jack screw	165 X 14169 X			
25	Grey housing / M3 Jack screw	165 X 14179 X			
37	Grey housing / M3 Jack screw	165 X 14189 X			
50	Grey housing / M3 Jack screw	165 X 14199 X			

D-SUB Plastic hood - Straight cable entry - Metallized No. of pos. Design Part Number 09 Metallized housing/4-40 UNC Jack screw 165 X 10909 X 15 Metallized housing / 4-40 UNC Jack screw 165 X 10919 X Metallized housing / 4-40 UNC Jack screw 165 X 10929 X 25 Metallized housing / 4-40 UNC Jack screw 37 165 X 10939 X Metallized housing / 4-40 UNC Jack screw 50 165 X 10949 X Metallized housing / M3 Jack screw 09 165 X 10959 X 15 Metallized housing / M3 Jack screw 165 X 10969 X Metallized housing / M3 Jack screw 25 165 X 10979 X 37 Metallized housing / M3 Jack screw 165 X 10989 X 50 Metallized housing / M3 Jack screw 165 X 10999 X

For single packaged add the letter $\ensuremath{\tt ,E}\xspace^{\prime\prime}$ at the end of the part number.

D-SUB PLASTIC HOOD

Straight cable entry - 9-50 pos. - Cable-to-cable connection



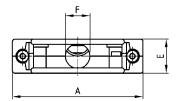
DESCRIPTION_ Two-part plastic hood

- Integrated cable clamping
- Material:
 - Plastic hood grey / black: Polyamide + Glas filled, UL 94 V-0
 - Plastic hood metallized: ABS, UL 94 V-0
- Fastening:
 - 4-40 UNC jack screw
 - M3 jack screw
- Bulk or single packaged units

CRANE 4-40 UNC M3 в

PRODUCT DRAWING.

No. of pos.	Α	В	С	D	E	ØF
09	34.00	25.00	25.00	27.75	14.50	8.50
15	42.30	33.30	37.00	39.75	14.50	10.00
25	56.00	47.00	37.00	39.75	14.50	10.50
37	72.50	63.50	37.00	39.75	14.50	10.50
50	67.00	61.10	49.10	51.40	19.80	14.00



ORDER DATA

D-SUB Plastic hood - Cable-to-cable connection					
No. of pos.	Design	Part Number			
09	Black housing/Jack screw/4-40 UNC Hex bolt	165 X 10239 X			
15	Black housing / Jack screw / 4-40 UNC Hex bolt	165 X 10249 X			
25	Black housing/Jack screw/4-40 UNC Hex bolt	165 X 10259 X			
37	Black housing / Jack screw / 4-40 UNC Hex bolt	165 X 10269 X			
50	Black housing / Jack screw / 4-40 UNC Hex bolt	165 X 10279 X			
09	Black housing/Jack screw/M3 Hex bolt	165 X 10289 X			
15	Black housing/Jack screw/M3 Hex bolt	165 X 10299 X			
25	Black housing/Jack screw/M3 Hex bolt	165 X 10309 X			
37	Black housing / Jack screw / M3 Hex bolt	165 X 10319 X			
50	Black housing/Jack screw/M3 Hex bolt	165 X 10329 X			
09	Grey housing/Jack screw/4-40 UNC Hex bolt	165 X 14209 X			
15	Grey housing / Jack screw / 4-40 UNC Hex bolt	165 X 14219 X			
25	Grey housing / Jack screw / 4-40 UNC Hex bolt	165 X 14229 X			
37	Grey housing / Jack screw / 4-40 UNC Hex bolt	165 X 14239 X			
50	Grey housing/Jack screw/4-40 UNC Hex bolt	165 X 14249 X			
09	Grey housing/Jack screw/M3 Hex bolt	165 X 14259 X			
15	Grey housing/Jack screw/M3 Hex bolt	165 X 14269 X			
25	Grey housing/Jack screw/M3 Hex bolt	165 X 14279 X			
37	Grey housing/Jack screw/M3 Hex bolt	165 X 14289 X			
50	Grey housing / Jack screw / M3 Hex bolt	165 X 14299 X			

5 X 10269 X	37	Metallized housing/Jack screw/4-40 UNC Hex bolt	165 X 11039 X
5 X 10279 X	50	Metallized housing/Jack screw/4-40 UNC Hex bolt	165 X 11049 X
5 X 10289 X	09	Metallized housing/Jack screw/M3 Hex bolt	165 X 11059 X
5 X 10299 X	15	Metallized housing/Jack screw/M3 Hex bolt	165 X 11069 X
5 X 10309 X	25	Metallized housing/Jack screw/M3 Hex bolt	165 X 11079 X
5 X 10319 X	37	Metallized housing/Jack screw/M3 Hex bolt	165 X 11089 X
5 X 10329 X	50	Metallized housing/Jack screw/M3 Hex bolt	165 X 11099 X
5 X 14209 X			
5 X 14219 X			
5 X 14229 X			
5 X 14239 X			
5 X 14249 X			

No. of pos. Design

09

15

25

D-SUB Plastic hood - Cable-to-cable connection - Metallized

Metallized housing/Jack screw/4-40 UNC Hex bolt

Metallized housing / Jack screw / 4-40 UNC Hex bolt

Metallized housing/Jack screw/4-40 UNC Hex bolt

Part Number

165 X 11009 X

165 X 11019 X

165 X 11029 X

Straight cable entry – 9-50 pos.

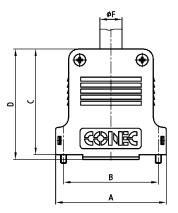


RoHS compliant – CSA listed, File No.: LR 115000-1 – UL listed, File No.: E202784 **PRODUCT DRAWING**

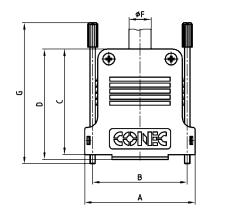
DESCRIPTION.

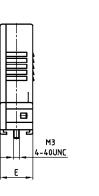
- Suitable for Combination D-SUB Connectors
- Large internal space for crimp, high power and coaxial contacts
- Material:
 - Plastic hood black: Polyester, UL 94 V-0
 - Plastic hood metallized: ABS, UL 94 V-0
- Fastening:
 - 4-40 UNC jack screw or M3
 - 4-40 UNC short screw or M3
- Bulk or single packaged units

Short screw



Jack screw







Cable grommet



No. of pos.	Α	В	С	D	E	ØF	Ø F1	G	Н	K	L
09	32.90	25.00	39.50	41.80	16.30	11.00	5.00	60.00	24.50	11.20	11.20
15	41.20	33.30	45.50	47.80	16.30	11.00	5.00	60.00	24.50	11.20	11.20
25	54.90	47.00	52.50	54.80	16.30	12.00	7.00	70.00	27.50	12.20	15.00
37	71.40	63.50	55.50	57.80	18.70	15.00	7.00	70.00	27.50	12.20	15.00
50	69.00	61.10	55.00	57.80	19.50	14.00	9.30	70.00	29.20	15.00	20.00

ORDER DATA

D-SUB PLAS	D-SUB Plastic hood black					
No. of pos.	Design	Part Number				
09	Black housing / 4-40 UNC Short screw	165 X 13369 X				
15	Black housing / 4-40 UNC Short screw	165 X 13379 X				
25	Black housing / 4-40 UNC Short screw	165 X 13389 X				
37	Black housing / 4-40 UNC Short screw	165 X 13399 X				
50	Black housing / 4-40 UNC Short screw	165 X 13409 X				
09	Black housing / M3 Short screw	165 X 14509 X				
15	Black housing/M3 Short screw	165 X 14519 X				
25	Black housing/M3 Short screw	165 X 14529 X				
37	Black housing/M3 Short screw	165 X 14539 X				
50	Black housing / M3 Short screw	165 X 14549 X				
09	Black housing / 4-40 UNC Jack screw	165 X 03309 A				
15	Black housing / 4-40 UNC Jack screw	165 X 03319 A				
25	Black housing / 4-40 UNC Jack screw	165 X 03329 A				
37	Black housing / 4-40 UNC Jack screw	165 X 03339 A				
50	Black housing / 4-40 UNC Jack screw	165 X 03349 A				
09	Black housing / M3 Jack screw	165 X 03359 A				
15	Black housing/M3 Jack screw	165 X 03369 A				
25	Black housing / M3 Jack screw	165 X 03379 A				
37	Black housing / M3 Jack screw	165 X 03389 A				
50	Black housing / M3 Jack screw	165 X 03399 A				

D-SUB Plastic hood metallized					
No. of pos.	Design	Part Number			
09	Metallized housing / 4-40 UNC Short screw	165 X 13469 X			
15	Metallized housing / 4-40 UNC Short screw	165 X 13479 X			
25	Metallized housing / 4-40 UNC Short screw	165 X 13489 X			
37	Metallized housing / 4-40 UNC Short screw	165 X 13499 X			
50	Metallized housing / 4-40 UNC Short screw	165 X 13509 X			
09	Metallized housing/M3 Short screw	165 X 14609 X			
15	Metallized housing / M3 Short screw	165 X 14619 X			
25	Metallized housing/M3 Short screw	165 X 14629 X			
37	Metallized housing / M3 Short screw	165 X 14639 X			
50	Metallized housing / M3 Short screw	165 X 14649 X			

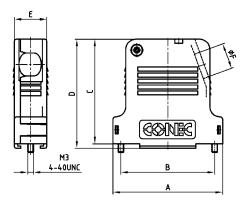
Cable grommet					
No. of pos.	Design	Part Number			
09/15	Cable grommet for 9 and 15 pos. hood	795-907600			
25/37	Cable grommet for 25 and 37 pos. hood	795-907700			
50	Cable grommet for 50 pos. hood	795-907800			

Side cable entry – 9-50 pos.



RoHS compliant – CSA listed, File No.: LR 115000-1 – UL listed, File No.: E202784 **PRODUCT DRAWING**

9-25 pos.

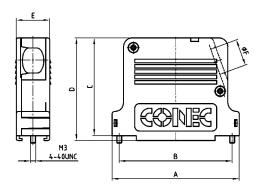


37-50 pos

Description_

Material:

Fastening:



Suitable for Combination D-SUB Connectors

Plastic hood black: Polyester, UL 94 V-0Plastic hood metallized: ABS, UL 94 V-0

4-40 UNC or M3 short screw Bulk or single packaged units

Large internal space for crimp, high power and coaxial contacts

No. of pos.	Α	В	С	D	E	ØF
09	32.90	25.00	39.50	41.90	16.40	8.60
15	41.20	33.30	45.50	47.90	16.40	9.40
25	54.90	47.00	52.50	54.90	16.40	13.00
37	71.40	63.50	55.00	57.90	18.80	15.00
50	69.00	61.10	55.00	57.90	19.60	14.90

ORDER DATA

D-SUB Plastic hood black					
No. of pos.	Design	Part Number			
09	Black housing/4-40 UNC Short screw	165 X 13419 X			
15	Black housing / 4-40 UNC Short screw	165 X 13429 X			
25	Black housing / 4-40 UNC Short screw	165 X 13439 X			
37	Black housing / 4-40 UNC Short screw	165 X 13449 X			
50	Black housing / 4-40 UNC Short screw	165 X 13459 X			
09	Black housing/M3 Short screw	165 X 14559 X			
15	Black housing / M3 Short screw	165 X 14569 X			
25	Black housing / M3 Short screw	165 X 14579 X			
37	Black housing/M3 Short screw	165 X 14589 X			
50	Black housing / M3 Short screw	165 X 14599 X			

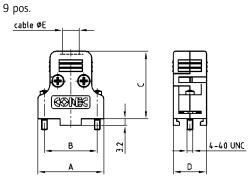
D-SUB Plastic hood metallized					
No. of pos.	Design	Part Number			
09	Metallized housing/4-40 UNC Short screw	165 X 13519 X			
15	Metallized housing / 4-40 UNC Short screw	165 X 13529 X			
25	Metallized housing / 4-40 UNC Short screw	165 X 13539 X			
37	Metallized housing / 4-40 UNC Short screw	165 X 13549 X			
50	Metallized housing / 4-40 UNC Short screw	165 X 13559 X			
09	Metallized housing/M3 Short screw	165 X 14659 X			
15	Metallized housing / M3 Short screw	165 X 14669 X			
25	Metallized housing/M3 Short screw	165 X 14679 X			
37	Metallized housing/M3 Short screw	165 X 14689 X			
50	Metallized housing/M3 Short screw	165 X 14699 X			

Cable grommet					
No. of pos	. Design	Part Number			
09/15	Cable grommet for 9 and 15 pos. hood	795-907600			
25/37	Cable grommet for 25 and 37 pos. hood	795-907700			
50	Cable grommet for 50 pos. hood	795-907800			

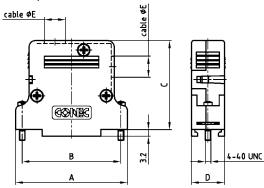
Single or dual cable entry – 9-50 pos.



RoHS compliant – CSA listed, File No.: LR 115000-1 – UL listed, File No.: E202784 PRODUCT DRAWING



25-50 pos.



.

Material:
 Plastic hood grey: Polycarbonate + Glas filled, UL 94 V-0
 Plastic hood metallized: ABS, UL 94 V-0

15-50 pos. = one straight and one side cable entry

Fastening:

DESCRIPTION

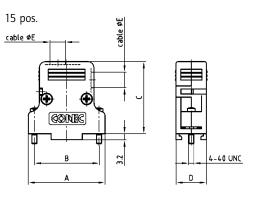
Design:

4-40 UNC short screw

Bulk or single packaged units

Integrated cable clamping

9 pos. = one straight cable entry,



No. of pos.	Α	В	С	D	ØΕ
09	31.20	25.00	31.80	15.60	8.00
15	39.50	33.30	37.00	15.60	8.00
25	53.20	47.00	42.20	15.60	10.00
37	69.70	63.50	42.20	15.60	10.00
50	67.30	61.10	42.20	18.50	12.50

ORDER DATA

I

D-SUB Plastic hood grey

No. of pos	Design	Part Number
09	Grey housing/Single cable entry/4-40 UNC Short screw	165 X 11869 X
15	Grey housing / Dual cable entries / 4-40 UNC Short screw	165 X 11879 X

- 25 Grey housing / Dual cable entries / 4-40 UNC Short screw 165 X 11889 X
- 37 Grey housing/Dual cable entries/4-40 UNC Short screw 165 X 11899 X
- 50 Grey housing / Dual cable entries / 4-40 UNC Short screw 165 X 11909 X

For single packaged add the letter "E" at the end of the part number.

D-SUB PLASTIC HOOD METALLIZED No. of pos. Design Part Number 09 Metallized housing/Single cable entry/4-40 UNC Short screw 165X11919 X 15 Metallized housing/Dual cable entries/4-40 UNC Short screw 165X11929X

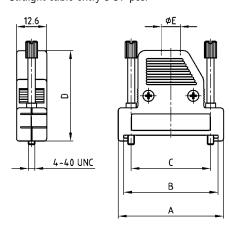
Metallized housing/ Dual cable entries/4-40 UNC Short screw 165X11939X
 Metallized housing/ Dual cable entries/4-40 UNC Short screw 165X11949X
 Metallized housing/ Dual cable entries/4-40 UNC Short screw 165X11959X

Straight or side cable entry - 9-37 pos. - Low profile



RoHS compliant - CSA listed, File No.: LR 115000-1 - UL listed, File No.: E202784 PRODUCT DRAWING_

Straight cable entry 9-37 pos.

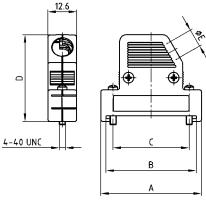


No. of pos.	А	В	С	D	ØΕ
09	35.80	31.20	25.00	37.00	8.00
15	44.10	39.50	33.30	38.00	8.00
25	57.90	53.20	47.00	41.00	9.00
37	74.30	69.70	63.50	41.00	9.00

DESCRIPTION.

- Space-saving, side-by-side mounting
- Material:
 - Plastic hood black: ABS, UL 94 V-0 - Plastic hood metallized: ABS, UL 94 V-0
- Fastening:
 - 4-40 UNC jack screw
 - 4-40 UNC short screw
- Bulk or single packaged units

60° cable entry 9-37 pos.



No. of pos.	Α	В	С	D	ØΕ
09	35.80	31.20	25.00	37.00	8.00
15	44.10	39.50	33.30	38.00	8.00
25	57.90	53.20	47.00	41.00	9.00
37	74.30	69.70	63.50	41.00	9.00

ORDER DATA

D-SUB Plastic hood - Straight cable entry					
No. of pos.	Design	Part Number			
09	Black housing / 4-40 UNC Jack screw	165 X 16219 X			
15	Black housing / 4-40 UNC Jack screw	165 X 16229 X			
25	Black housing/4-40 UNC Jack screw 165 X 16239				
37	Black housing / 4-40 UNC Jack screw	165 X 16249 X			
09	Metallized housing/4-40-UNC Jack screw	165 X 16299 X			
15	Metallized housing/4-40-UNC Jack screw	165 X 16309 X			
25	Metallized housing/4-40-UNC Jack screw	165 X 16319 X			
37	Metallized housing/4-40-UNC Jack screw	165 X 16329 X			

D-SUB Plastic hood – Side cable entry					
No. of pos.	Design	Part Number			
09	Black housing/4-40 UNC Short screw	165 X 16379 X			
15	Black housing/4-40 UNC Short screw	165 X 16389 X			
25	Black housing / 4-40 UNC Short screw	165 X 16399 X			
37	Black housing / 4-40 UNC Short screw	165 X 16409 X			
09	Metallized housing/4-40-UNC Short screw	165 X 16459 X			
15	Metallized housing/4-40-UNC Short screw	165 X 16469 X			
25	Metallized housing/4-40-UNC Short screw	165 X 16479 X			
37	Metallized housing/4-40-UNC Short screw	165 X 16489 X			

No. of pos.	A	В	C	D	ØE
09	35.80	31.20	25.00	37.00	8.00
15	44.10	39.50	33.30	38.00	8.00
25	57.90	53.20	47.00	41.00	9.00
37	74.30	69.70	63.50	41.00	9.00

D-SUB PLASTIC HOOD

Straight or side cable entry - 9-50 pos. - Jack screws or slide lock mounting

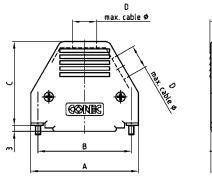


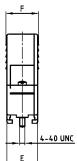
RoHS compliant - CSA listed, File No.: LR 115000-1 - UL listed, File No.: E202784 PRODUCT DRAWING

DESCRIPTION_

- Integrated strain relief
- Entries not in use are blanked off with blanking plugs
- Material:
 - Plastic hood black: ABS, UL 94 V-0
 - Plastic hood metallized: ABS, UL 94 V-0
- Fastening:
 - 4-40 UNC short screws
 - Slide lock
- Bulk or single packaged units



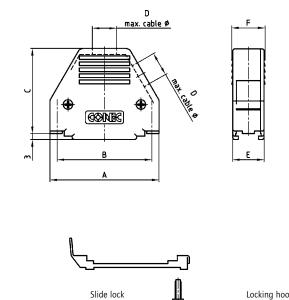




Spring

No. of pos.	Α	В	С	ØD	E	F
09	32.00	25.00	36.70	6.30	15.50	16.50
15	40.00	33.30	38.20	8.00	15.50	16.50
25	54.20	47.00	42.20	10.50	15.50	16.50
37	70.60	63.50	47.20	11.50	15.50	16.50
50	68.20	61.10	47.20	13.70	19.60	20.60

Housing with slide lock



Slide lock

Locking hooks for slide lock

⚠

ORDER DATA

D-SUB Plas	D-SUB Plastic hood - Black					
No. of pos.	Design	Part Number				
09	4-40 UNC Short screw	165 X 11239 X				
15	4-40 UNC Short screw	165 X 11249 X				
25	4-40 UNC Short screw	165 X 11259 X				
37	4-40 UNC Short screw	165 X 11269 X				
50	4-40 UNC Short screw	165 X 16539 X				
09	Slide lock version	165 X 11279 X				
15	Slide lock version	165 X 11289 X				
25	Slide lock version	165 X 11299 X				
37	Slide lock version	165 X 11309 X				
50	Slide lock version	165 X 16549 X				

For single packaged add the letter "E" at the end of the part number.

D-SUB PLASTIC HOOD - METALLIZED No. of pos. Design Part Number 09 4-40 UNC Short screw 165 X 11319 X 15 4-40 UNC Short screw 165 X 11329 X 4-40 UNC Short screw 165 X 11339 X 25 4-40 UNC Short screw 37 165 X 11349 X 50 4-40 UNC Short screw 165 X 16559 X 09 Slide lock version 165 X 11359 X 15 Slide lock version 165 X 11369 X 25 Slide lock version 165 X 11379 X 37 Slide lock version 165 X 11389 X 50 Slide lock version 165 X 16569 X

LOCKING F	LOCKING FOR SLIDE LOCK					
No. of pos	5. Design	Part Number				
09-37	Locking hooks for 9-37 pos. hood	795-907600				
50	Locking hooks 50 pos. hood	795-907700				

10 20 **CONIC**®

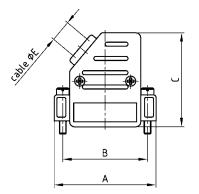
Side cable entry – 9-50 pos. – Jack screws or short screws

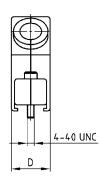


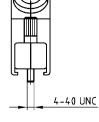
PRODUCT DRAWING_

with short screw

with jack screws







No. of pos.	Α	В	С	D	ØE
09	31.50	25.00	37.00	15.20	8.50
15	40.00	33.30	37.00	15.20	8.50
25	53.50	47.00	41.00	15.20	11.00
37	70.00	63.50	41.00	15.20	11.00
50	67.80	61.10	41.00	18.20	12.00



ORDER DATA_

D-SUB Plastic hood – Side cable entry					
No. of pos.	Design	Part Number			
09	Black housing / 4-40 UNC Short screw	600 X 54009 X			
15	Black housing / 4-40 UNC Short screw	600 X 54015 X			
25	Black housing / 4-40 UNC Short screw	600 X 54025 X			
37	Black housing / 4-40 UNC Short screw	600 X 54037 X			
50	Black housing / 4-40 UNC Short screw	600 X 54050 X			
09	Black housing / 4-40 UNC Jack screw	600 X 55009 X			
15	Black housing / 4-40 UNC Jack screw	600 X 55015 X			
25	Black housing / 4-40 UNC Jack screw	600 X 55025 X			
37	Black housing / 4-40 UNC Jack screw	600 X 55037 X			
50	Black housing / 4-40 UNC Jack screw	600 X 55050 X			

D-SUB Plastic hood – Side cable entry – Metallized					
No. of pos.	Design	Part Number			
09	Metallized housing / 4-40 UNC Short screw	600 X 56009 X			
15	Metallized housing / 4-40 UNC Short screw	600 X 56015 X			
25	Metallized housing / 4-40 UNC Short screw	600 X 56025 X			
37	Metallized housing / 4-40 UNC Short screw	600 X 56037 X			
50	Metallized housing / 4-40 UNC Short screw	600 X 56050 X			
09	Metallized housing / 4-40 UNC Jack screw	600 X 57009 X			
15	Metallized housing / 4-40 UNC Jack screw	600 X 57015 X			
25	Metallized housing / 4-40 UNC Jack screw	600 X 57025 X			
37	Metallized housing / 4-40 UNC Jack screw	600 X 57037 X			
50	Metallized housing / 4-40 UNC Jack screw	600 X 57050 X			

Straight cable entry - 9-37 pos. - Jack screws or short screws

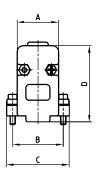


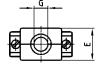
DESCRIPTION_

- Material:
 - Plastic hood grey: ABS, UL 94 V-2
 - Plastic hood metallized: ABS, UL 94 V-2
- Fastening:
 - 4-40 UNC short screw
 - 4-40 UNC jack screw
- Bulk or single packaged units

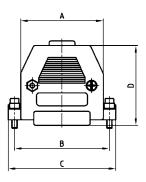
RoHS compliant – CSA listed, File No.: LR 115000-1 – UL listed, File No.: E202784 **PRODUCT DRAWING**

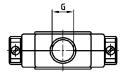
9 pos.





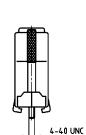
15-50 pos.





4-40 UNC

with short screw



with jack screws

No. of pos.	А	В	С	D	E	F	ØG
09	20.50	25.00	31.00	38.80	16.00	16.00	7.00
15	28.00	33.30	39.50	35.50	16.00	17.50	10.00
25	41.00	47.00	55.00	42.00	16.50	16.50	11.00
37	58.00	63.50	70.00	51.10	24.20	19.00	14.00

ORDER DATA

D-SUB Plastic hood – Grey					
No. of pos.	Design 4-40 UNC	Part Number			
09	Grey housing / Short screw	300 X 10169 X			
15	Grey housing / Short screw	300 X 10179 X			
25	Grey housing / Short screw	300 X 10209 X			
37	Grey housing / Short screw	300 X 10219 X			
09	Grey housing / Jack screw	300 X 10829 X			
15	Grey housing / Jack screw	300 X 10839 X			
25	Grey housing / Jack screw	300 X 10859 X			
37	Grey housing / Jack screw	300 X 10869 X			

D-SUB Plastic hood – Metallized			
No. of pos.	Design 4-40 UNC	Part Number	
09	Metallized housing / Short screw	300 X 10109 X	
15	Metallized housing / Short screw	300 X 10119 X	
25	Metallized housing / Short screw	300 X 10149 X	
37	Metallized housing / Short screw	300 X 10159 X	
09	Metallized housing / Jack screw	300 X 10879 X	
15	Metallized housing / Jack screw	300 X 10889 X	
25	Metallized housing / Jack screw	300 X 10909 X	
37	Metallized housing / Jack screw	300 X 10919 X	

For single packaged add the letter "E" at the end of the part number.

10 22 **CONEC**®

Plastic hood black: Polyamide 6.6 + Glas filled, UL 94 V-0

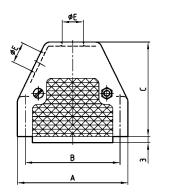
D-SUB Plastic Hood

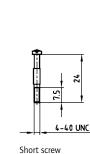
Straight or side cable entry – 9-50 pos.

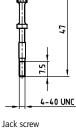


RoHS compliant - CSA listed, File No.: LR 115000-1 - UL listed, File No.: E202784

PRODUCT DRAWING.







DESCRIPTION. Material:

Fastening:

- 4-40 UNC short screw - 4-40 UNC jack screw Bulk or single packaged units

ack screw

No. of pos.	Α	В	С	D	ØE
09	33.00	25.00	45.50	17.00	7.50
15	41.00	33.30	45.50	17.00	8.50
25	55.00	47.00	47.00	17.00	10.50
37	71.30	63.50	51.00	17.00	11.00
50	69.00	61.10	50.00	20.00	12.50

ORDER DATA

D-SUB Plastic hood			D-SUB PLAS	тіс нос
No. of pos	. Design 4-40 UNC	Part Number	No. of pos.	Desigr
09	Black housing / Short screw	165 X 13019 X	09	Black h
15	Black housing / Short screw	165 X 13029 X	15	Black h
25	Black housing / Short screw	165 X 13039 X	25	Black h
37	Black housing / Short screw	165 X 13049 X	37	Black h
50	Black housing / Short screw	165 X 13059 X	50	Black h

D-SUB Plastic hood				
No. of pos.	Design 4-40 UNC	Part Number		
09	Black housing / Jack screw	165 X 13079 X		
15	Black housing / Jack screw	165 X 13089 X		
25	Black housing / Jack screw	165 X 13099 X		
37	Black housing / Jack screw	165 X 13109 X		
50	Black housing / Jack screw	165 X 13119 X		

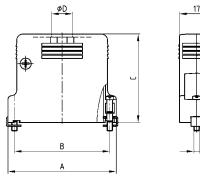
Straight cable entry - 9, 25 and 37 pos. - Flat mounting style

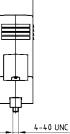


DESCRIPTION_

- Strain relief is achieved by using a cable tie
- Material:
 - Plastic hood black: Polyamide 6.6 + Glas filled, UL 94 V-0
- Fastening:
 4-40 UNC short screw
- Bulk or single packaged units

RoHS compliant – CSA listed, File No.: LR 115000-1 – UL listed, File No.: E202784 **PRODUCT DRAWING**





No. of pos.	А	В	С	ØD
09	31.20	25.00	43.60	8.00
25	53.50	47.00	43.60	10.30
37	69.70	63.50	43.60	10.30

ORDER DATA

D-SUB Plastic hood			
No. of pos	. Design 4-40 UNC	Part Number	
09	Black housing/Short screw	165 X 13179 X	
25	Black housing / Short screw	165 X 13199 X	
37	Black housing/Short screw	165 X 13209 X	

For single packaged add the letter $\ensuremath{\ensuremath{\mathsf{E}}}\xspace^*$ at the end of the part number.