

Chipsmall Limited consists of a professional team with an average of over 10 year of expertise in the distribution of electronic components. Based in Hongkong, we have already established firm and mutual-benefit business relationships with customers from, Europe, America and south Asia, supplying obsolete and hard-to-find components to meet their specific needs.

With the principle of "Quality Parts, Customers Priority, Honest Operation, and Considerate Service", our business mainly focus on the distribution of electronic components. Line cards we deal with include Microchip, ALPS, ROHM, Xilinx, Pulse, ON, Everlight and Freescale. Main products comprise IC, Modules, Potentiometer, IC Socket, Relay, Connector. Our parts cover such applications as commercial, industrial, and automotives areas.

We are looking forward to setting up business relationship with you and hope to provide you with the best service and solution. Let us make a better world for our industry!



# Contact us

Tel: +86-755-8981 8866 Fax: +86-755-8427 6832

Email & Skype: info@chipsmall.com Web: www.chipsmall.com

Address: A1208, Overseas Decoration Building, #122 Zhenhua RD., Futian, Shenzhen, China







# **Connector System for Circular Contacts**

Section Catalog 1654286-2 Revised 4-2010 Main Catalog 1654400-1 Chapter 26 – Issued 4-2010

## Introduction













The diameter 1.5 mm and diameter 2.5 mm Connector System is designed for electronic and electrical applications in motor vehicles.

It fullfils all requirements for a connector system for use in automobiles and covers a wide range of applications.

#### **Contacts**

- Basic material (CuNiSi) with high current capacity
- Rugged two-piece construction with stainless steel iacket
- Six points of contact (2.5 mm System) and five points of contact (1.5 mm System)
- 2.5 mm System wire range 0.2–4.0 mm²
- 1.5 mm System wire range 0.2–2.5 mm²

#### **Connectors**


- High reliability status supported for long term use
- High vibration level supported
- Perfect design to avoid quality problems, reduce manufacturing and service cost
- Integrated secondary locking device delivered in pre-locked position
- Wire-to-Wire sealed and unsealed connectors (SWS)
- Wire-to-Board sealed and unsealed connectors (SWS)

- Polarisation, several keyings
- Locking mechanism for smaller connectors/mating aid for higher numbers of ways
- Sealed Circular Connector Series (SCCS)
- Injector Connectors
- Miscellaneous Sealed Connectors for Circular Contacts

# **Connector System for Circular Contacts**

Section Catalog 1654286-2 Revised 4-2010 Main Catalog 1654400-1 Chapter 26 – Issued 4-2010

**Engineering Notes** 



# **Circular Contact Systems**Diameter 1.5 mm and 2.5 mm Contact System

Section Catalog 1654286-2 Revised 4-2010 Main Catalog 1654400-1 Chapter 26 – Issued 4-2010

#### Introduction














The diameter 1.5 mm and diameter 2.5 mm round contact systems developed by TE Connectivity is mainly used in the automotive industry. Due to its wide range of performance possibilities, this contact system is in use in the engine compartment for aggregate or sensor connections.

Every contact has got a steel cantilever spring and a copper alloy body.

The two-piece contact design means that the electrical and mechanical properties are separated. One end of the contact body is crimped to wire and the other end mates with the matching pin.

The closed cantilever spring has got several functions and also different advantages for the complete contact system.

In addition there are several lances on the steel to spring. These serve to look the contact securely in the housing.

Sockets and pins can be applied on both sealed and unsealed connectors.

The diameter 1.5 mm and diameter 2.5 mm contact system can be fast and economically arranged to the lead using TE Connectivity application tooling.

#### **Technical Features**

- 100 % quality assurance for the contact socket
- Resistant against fretting corrosion
- Vibration resistant
- Excellent longevity
- Low contact resistance
- High position configurations
- Contact design accepts secondary locking device
- Several contact points
- Sturdy contact design
- Guarantees constant insertion and extraction forces

## Socket and Pin Contacts

#### **Technical Features**

Wire Size Range: 0.2-2.5 mm<sup>2</sup>

**Insulation Diameter:** 

1.2-3.0 mm

**Contact Material:** 

CuNiSi. CuNi18Zn20, CuFe2

**Contact Finish:** 

Tin plated, silver plated, gold plated, plain

#### **Temperature Range**

-40 °C to +130 °C (tin plated) -40 °C to +140 °C (silver plated) -40 °C to +150 °C (gold plated)

-40 °C to +150 °C (plain)

# **Current Carrying Capacity:**

Up to 30 A max.

**Product Specification:** 

108-18028

**Application Specification:** 

114-18040

**Extraction Tool:** 

Part No. 539972-1

(Socket Contact)

Part No. 3-1579007-7

(Pin Contact)

**Spare Tube:** 

Part No. 5-1579007-0

(Socket Contact)

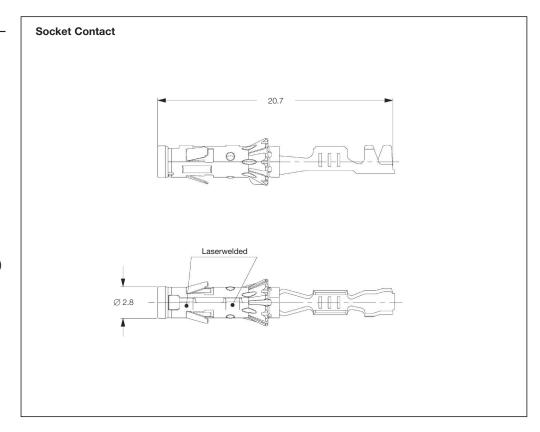
Part No. 3-1579007-8

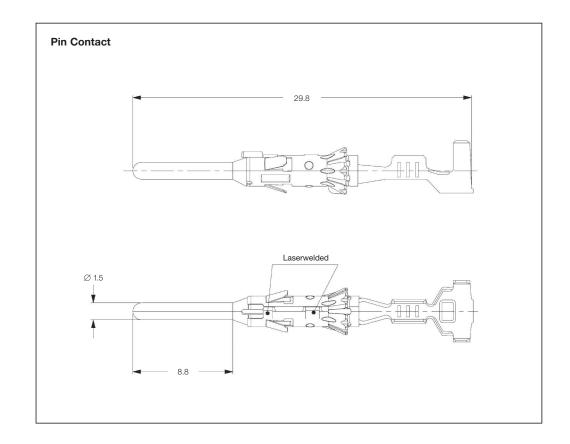
(Pin Contact)

**Terminal Mounting Tool:** 

(for 0.2-1.0 mm<sup>2</sup>)

Part No. 965702-1





# Circular Contact Systems Diameter 1.5 mm Contact System

Section Catalog 1654286-2 Revised 4-2010 Main Catalog 1654400-1 Chapter 26 – Issued 4-2010

## Socket Contacts

#### **Diameter 1.5 mm Socket Contacts**

Wire Size	Insulation Diameter (mm)  FLK FLR		Material	Part Numbers						
Range (mm²)			and Finish	Strip Form	Package Quantity	Loose- Piece	Package Quantity	Applicator *	Hand Tool *	
0.2-0.4	-	1.15–1.6	tin plated	929985-1	5,000	962994-1	500	878480	734285-1	
0.5.1.0		1401	tio plated	929986-1	4,500	962995-1	500	070404	704005 1	
0.5–1.0	_	1.4–2.1	tin plated	929986-4	5,000	962995-4	500	878481	734285-1	
≥1.0–2.5	-	1.9–3.0	tin plated	929987-1	3,800	962996-1	500	878482	734285-2	

#### \*) Contact Material:

xxx-1 = CuNiSi

xxx-4 = CuFe2

Note: All Part Numbers are RoHS and ELV compliant.

## Diameter 1.5 mm Socket Contacts with Single Wire Sealing System

Wire Size		n Diameter	Material			Part	Numbers					
(mm²)	FLK	nm) FLR	and Finish	Strip Form	Package Quantity	Loose- Piece	Package Quantity	Applicator *	Hand Tool *			
0.2–0.4	_	1.2–2.1	tin plated	929988-1	4,000	962997-1	500	878484	734289-1			
0.2-0.4	_	1.2-2.1	silver plated	929988-2	4,000	962997-2	500	070404	734209-1			
			tin plated	929989-1	4,000	962998-1	500					
	-					silver plated	929989-7	4,000	962998-7	500		
0.5-1.0		- 1.2-2.1	gold plated	929989-8	4,000	-	-	878485	734289-1			
			plain	1-929989-0	4,000	1-962998-0	500					
			tin plated	929989-4	4,000	962998-4	500					
			tin plated	929990-1	3,800	962999-1	500					
~1005		0.0.0.0	tin plated	929990-4	3,800	962999-4	500	070406	704000 0			
≥1.0-2.5	≥1.0-2.5 -	- 2.2-3.0 <b>-</b> -	silver plated	929990-7	3,800	962999-7	500	878486	734289-2			
			plain	1-929990-0	3,800	1-962999-0	500					

#### \*) Contact Material:

xxx-1 = CuNiSi

xxx-2 = CuNiSi

xxx-4 = CuFe2

xxx-7 = CuNiSi xxx-8 = CuNiSi

1-xxx-0 = CuNi18Zn20

Please call your local TE Connectivity representative for personal assistance or visit our website.

<sup>\*)</sup> This Applicator and Hand Tool Part Number is only one of a part number selection. Please call your local TE Connectivity representative for personal assistance or visit our website.

<sup>\*)</sup> This Applicator and Hand Tool Part Number is only one of a part number selection.

# **Circular Contact Systems**Diameter 1.5 mm Contact System

Section Catalog 1654286-2 Revised 4-2010 Main Catalog 1654400-1 Chapter 26 – Issued 4-2010

Pin Contacts

## Diameter 1.5 mm Pin Contacts with Single Wire Sealing System

Wire Size		n Diameter	Material		Part Numbers						
Range (mm²)	FLK	nm) FLR	and Finish	Strip Form	Package Quantity	Loose- Piece	Package Quantity	Applicator *	Hand Tool *		
0.0.0.4		1001	tin orbital	1703012-1	4,000	1703016-1	500	070404	70.4000 1		
0.2–0.4	- 1.2-2.1	- 1.2-2.1	- 1.2-2.1	tin plated	1703012-4	4,000	1703016-4	500	878484	734289-1	
			tin plated	1703013-1	3,500	1703017-1	500				
0.5–1.0	- 1.2–2.1	silver plated	1703013-2	3,500	1703017-2	500	878485	734289-1			
0.5-1.0	_	1.2-2.1	gold plated	1703013-8	3,500	-	-	676465	734209-1		
			tin plated	1703013-4	3,500	1703017-4	500				
≥1.0–2.5		2220	Alexandra d	1703014-1	3,500	1703018-1	500	070406	704000.0		
	<ul> <li>2.2–3.0 tin plated</li> </ul>	- 2.2–3.0	1703014-4	3,500	1703018-4	500	878486	734289-2			

## \*) Contact Material:

xxx-1 = CuNiSi

xxx-2 = CuNiSi

xxx-4 = CuFe2

xxx-8 = CuNiSi

<sup>\*)</sup> This Applicator and Hand Tool Part Number is only one of a part number selection.

Please call your local TE Connectivity representative for personal assistance or visit our website.

Socket and Pin Contacts

#### **Technical Features**

Wire Size Range:

0.2-4.0 mm<sup>2</sup>

**Insulation Diameter:** 

1.15-3.6 mm

**Contact Material:** 

CuNiSi. CuFe2

**Contact Finish:** 

Tin plated, silver plated, gold plated

# **Temperature Range**

-40 °C to +130 °C (tin plated) -40 °C to +140 °C (silver plated) -40 °C to +150 °C (gold plated)

**Current Carrying Capacity:** 

Up to 40 A max.

**Product Specification:** 

108-18027

**Application Specification:** 

114-18020

**Extraction Tool:** 

Part No. 1-1579007-8

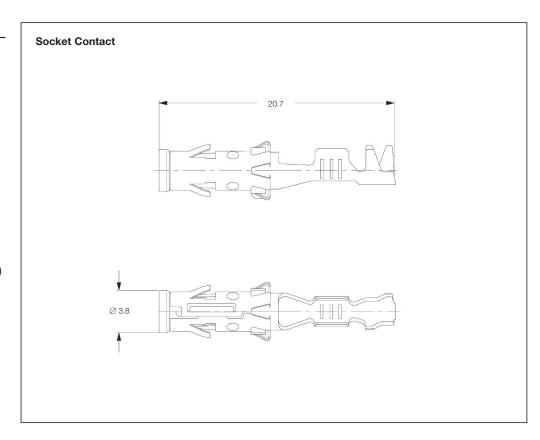
Spare Tube:

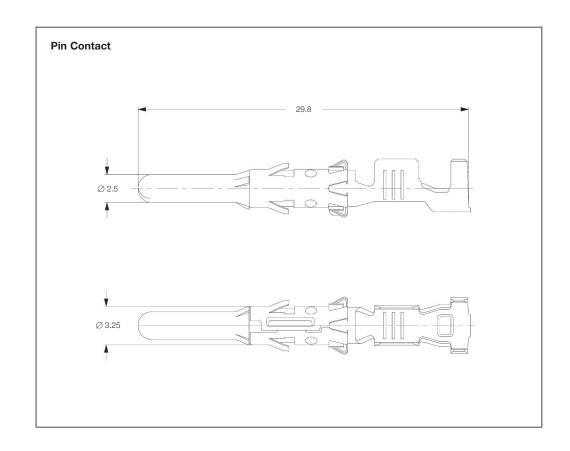
Part No. 4-1579007-7

**Terminal Mounting Tool:** 

(for 0.2-1.0 mm<sup>2</sup>)

Part No. 3-1579007-2





# **Circular Contact Systems**Diameter 2.5 mm Contact System

Section Catalog 1654286-2 Revised 4-2010 Main Catalog 1654400-1 Chapter 26 – Issued 4-2010

## Socket Contacts

#### Diameter 2.5 mm Socket Contacts

Wire Size	Insulation Diameter		Material		Part Numbers						
Range (mm²)	FLK	mm) FLR	and Finish	Strip Form	Package Quantity	Loose- Piece	Package Quantity	Applicator *	Hand Tool *		
0.2-0.4	-	1.15–1.6	tin plated	929969-1	3,000	962976-1	500	878480	734285-1		
			tin plated	929970-1	3,000	962977-1	500				
0.5-1.0		1.4-2.1	silver plated	929970-7	3,000	962977-7	500	878481	734285-1		
			gold plated	929970-8	3,000	962977-8	500				
			tin plated	929971-1	3,000	962978-1	500				
≥1.0-2.5		1.9–3.0	silver plated	929971-7	3,000	962978-7	500	878482	734285-2		
			gold plated	929971-8	3,000	962978-8	500				
≥2.5–4.0		2.7–3.0	tin plated	929972-1	3,000	962979-1	500	878483	734285-3		

#### \*) Contact Material:

xxx-1 = CuNiSi

xxx-7 = CuNiSi

xxx-8 = CuNiSi

Note: All Part Numbers are RoHS and ELV compliant.

## Diameter 2.5 mm Socket Contacts with Single Wire Sealing System

Wire Size		n Diameter	Material			Part l	Numbers		
Range (mm²)	FLK	mm) FLR	and Finish	Strip Form	Package Quantity	Loose- Piece	Package Quantity	Applicator •	Hand Tool *
0.2–0.4		1.2–2.1	tin plated	929973-1	3,000	962980-1	500	878484	734289-1
			tin plated	929974-1	3,000	962981-1	500		
		_	gold plated	929974-8	3,000	962981-8	500		734289-1
0.5-1.0	-	1.2–2.1	silver plated	929974-7	3,000	962981-7	500	878485	
				1-929974-4	3,000	1-962981-4	500		
		_	tin plated	929974-4	3,000	962981-4	500		
			tin plated	929975-1	3,000	962982-1	500		
~100F			gold plated	929975-8	3,000	962982-8	500	070406	734289-2
≤1.0-2.5	1.0–2.5 – 2.2–3.0 <u>silver plated</u> tin plated	- 2.2–3.0 —	silver plated	929975-7	3,000	962982-7	500	878486	
		tin plated	929975-4	3,000	962982-4	500			

#### \*) Contact Material:

xxx-1 = CuNiSi

xxx-4 = CuFe2

xxx-7 = CuNiSi

xxx-8 = CuNiSi

1-xxx-4 = CuNiSi

\*) This Applicator and Hand Tool Part Number is only one of a part number selection. Please call your local TE Connectivity representative for personal assistance or visit our website.

<sup>\*)</sup> This Applicator and Hand Tool Part Number is only one of a part number selection. Please call your local TE Connectivity representative for personal assistance or visit our website.

# **Circular Contact Systems**Diameter 2.5 mm Contact System

#### Pin Contacts

#### **Diameter 2.5 mm Pin Contacts**

Wire Size		n Diameter	Material			Part	Numbers		
(mm²)	FLK	mm) FLR	and Finish	Strip Form	Package Quantity	Loose- Piece	Package Quantity	Applicator*	Hand Tool *
0.2-0.4	-	1.15–1.6	tin plated	929962-1	3,500	962966-1	500	878480	734285-1
			tin plated	929963-1	3,500	962967-1	500		
0.5-1.0	-	- 1.4-2.1 gold plated	gold plotod	929963-8	3,500	962967-8	500	878481	734285-1
			gold plated	1-929963-0	3,500	1-962967-0	500		
~1005		10.20	tin plated	929964-1	3,500	962968-1	500	070400	70.4005.0
≥1.0–2.5	_	1.9–3.0 —	gold plated	1-929964-0	3,500	1-962968-0	500	878482	734285-2
≥2.5–4.0	-	2.7-3.6	tin plated	929965-1	2,500	962969-1	500	878483	734285-3

#### \*) Contact Material:

xxx-1 = CuNiSi

xxx-4 = CuFe2

xxx-8 = CuNiSi

Note: All Part Numbers are RoHS and ELV compliant.

## Diameter 2.5 mm Pin Contacts with Single Wire Sealing System

Wire Size		n Diameter	Material			Part	Numbers		
Range (mm²)	FLK	nm) FLR	and Finish	Strip Form	Package Quantity	Loose- Piece	Package Quantity	Applicator *	Hand Tool *
0.2–0.4		1.2–2.1	tin plated	929966-1	3,500	962970-1	500	878484	734289-1
0.2-0.4	_	1.2-2.1	silver plated	929966-7	3,500	962970-7	500	0/0404	734209-1
			tin plated	929967-1	3,000	962971-1	500		
0.5–1.0		- 1.2-2.1	-14	929967-7	3,000	962971-7	500		
	-		silver plated	1-929967-4	3,000	1-962971-4	500	878485	734289-1
				929967-8	3,000	962971-8	500		
			gold plated	1-929967-0	3,000	1-962971-0	500		
			tin plated	929967-4	3,000	962971-4	500		
			tin plated	929968-1	3,000	962972-1	500		
- 1005		0.0.00	silver plated	929968-7	3,000	962972-7	500	070400	70.4000.0
≥1.0–2.5	.5 – 2.2	- 2.2-3.0 -	gold plated	929968-8	3,000	962972-8	500	878486	734289-2
			tin plated	929968-4	3,000	962972-4	500		

# \*) Contact Material:

xxx-1 = CuNiSi

xxx-4 = CuFe2

xxx-7 = CuNiSi

xxx-8 = CuNiSi 1-xxx-0 = CuFe2

1-xxx-4 = CuNiSi

<sup>1-</sup>xxx-0 = CuFe2

<sup>\*)</sup> This Applicator and Hand Tool Part Number is only one of a part number selection. Please call your local TE Connectivity representative for personal assistance or visit our website.

<sup>\*)</sup> This Applicator and Hand Tool Part Number is only one of a part number selection.

Please call your local TE Connectivity representative for personal assistance or visit our website.

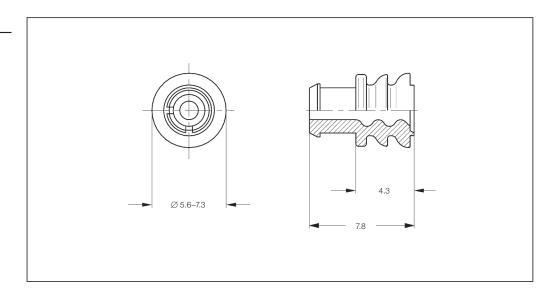
# **Circular Contact Systems**Diameter 1.5 mm and 2.5 mm Contact System

Section Catalog 1654286-2 Revised 4-2010 Main Catalog 1654400-1 Chapter 26 - Issued 4-2010

Single Wire Seals and Sealing Plugs

## **Technical Features**

- 1.5 mm and 2.5 mm system accomodates insulation diameters of 1.2–3.7 mm
- Made from silicon rubber material
- Wire seal is crimped simultaneously with the contact



## Diameter 1.5 mm Pin and Socket Contact

n Diameter nm)	Color	Part Number	Package Quantity	
FLR			Quantity	
		828904-1	1,000	
1.2-2.1	Light Blue	828904-2	10,000	
		828904-3	5,000	
2.2–3.0	White	828905-1	10,000	
og Dlug	Natural	828922-1	10,000	
ig Flug	Green	828922-2	10,000	
	1.2-2.1	1.2–2.1 Light Blue 2.2–3.0 White Natural	Color         Part Number           FLR         828904-1           1.2-2.1         Light Blue         828904-2           828904-3         828904-3           2.2-3.0         White         828905-1           Natural         828922-1	

## Diameter 2.5 mm Pin and Socket Contact

	n Diameter nm)	Color	Part Number	Package Quantity
FLK	FLR			Quantity
-	1.2–2.1	Gray	828920-1	5,000
	2.2-3.0	Violet	828921-1	5,000
_	2.2-3.0	Yellow	828921-2	5,000
Sealing Plu	ig for cavities	Natural	828922-1	10,000
up to diamet	er 3.0 mm wire	Green	828922-2	10,000
	ng for cavities er 3.7 mm wire	Natural	828986-1	5,000

# **Connectors for Circular Contacts**

**Connector Housings** 

#### Section Catalog 1654286-2 Revised 4-2010 Main Catalog 1654400-1 Chapter 26 – Issued 4-2010

## Introduction













The diameter 1.5 mm and diameter 2.5 mm Connector System offers receptacle and pin housings with capability for waterproofing and resistance to conditions of extreme vibration.

The system is designed for electronic and electrical applications in motor vehicles, where vibrations and mechanical stress, in the long term, can affect the quality on the contacts system.

#### **Features**

- High reliability status supported for long term use
- High vibration level supported
- Perfect design to avoid quality problems, reduce manufacturing and service cost
- Integrated secondary locking device delivered in pre-locked position
- Wire-to-Wire sealed and unsealed connectors (SWS)
- Wire-to-Board sealed and unsealed connectors (SWS)
- Polarisation, several keyings
- Locking mechanism for smaller connectors/mating aid for higher numbers of ways

Section Catalog 1654286-2 Revised 4-2010 Main Catalog 1654400-1 Chapter 26 – Issued 4-2010

Diameter 2.5 mm Connector Housings according ISO 15170 (DIN 72585)

#### **Technical Features**

No. of Positions:

2-4 Positions

**Housing Material:** 

PBT GF 30 / PA 46-GF 30

Wire Size Range:

2.5 mm<sup>2</sup> Max.

 $\label{lem:product Specification:} \textbf{Product Specification:}$ 

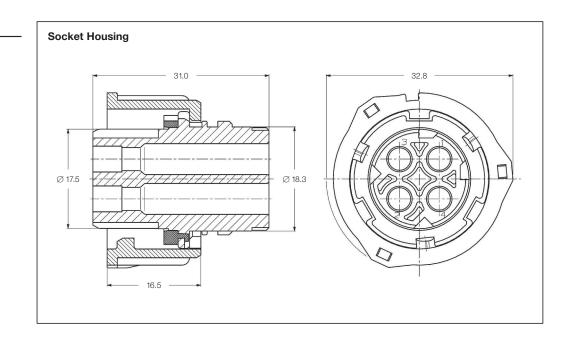
108-18621

**Application Specification:** 

114-18255-0

**Product Group Drawing:** 

1355392



# **Socket Housings**

No. of	Keying			Part Numbers					
No. of Positions	Options	Housing Color	Socket Housing	Cover	Mating Pin Housing	Mating PCI Right-Angle	3 Header Vertical		
2			1-967325-3	*	1-967402-3				
3	1	Black	1-967325-2	*	1-967402-2	-	-		
4			1-967325-1	*	1-967402-1	-			
2			2-967325-3	*	2-967402-3				
3	2	Gray	2-967325-2	*	2-967402-2	-	-		
4			2-967325-1	*	2-967402-1	-			
2			3-967325-3						
3	3	Green	3-967325-2	*	_	_	-		
4			3-967325-1						
2			4-967325-3						
3	4	Blue	4-967325-2	*	_	_	-		
4			4-967325-1						

<sup>\*)</sup> Suitable Covers/Adapters see Accessories.

# Diameter 2.5 mm Connector Housings according ISO 15170 (DIN 72585)

#### **Technical Features**

No. of Positions: 2–4 Positions

**Housing Material:** PBT GF 20

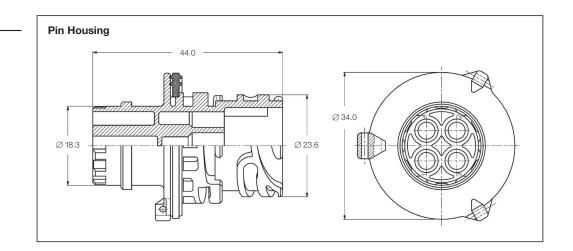
Wire Size Range:

2.5 mm<sup>2</sup> Max.

**Product Specification:** 108-18621

**Application Specification:** 114-18255-0

**Product Group Drawing:** 1355392



# **Pin Housings**

No. of	Varian	Housing			Part Numbers		
No. of Positions	Keying Options	Color	Pin Housing	Cover	Mating Socket Housing	Mating PC Right-Angle	B Header Vertical
					1-967325-3		
					1-967325-2		
2			1-967402-3		1-967325-1	•	
3	1	Black	1-967402-2	*	6-968968-3	_	-
4			1-967402-1		6-968968-2		
					6-968968-1	•	
2			2-967402-3		2-967325-3		
3	_ 2	Gray	2-967402-2	*	2-967325-2	_	-
4			2-967402-1		2-967325-1		

<sup>\*)</sup> Suitable Covers/Adapters see Accessories.

## **Technical Features**

No. of Positions:

4 Positions

**Housing Material:** 

PBT GF 20

Material and Finish:

CuZn, tin plated

Wire Size Range:

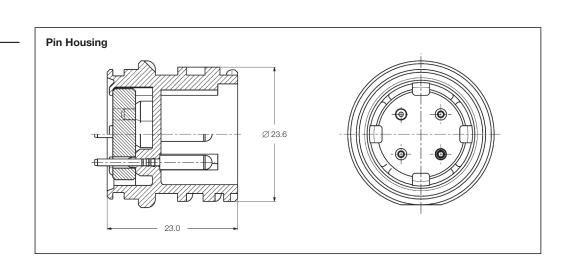
2.5 mm<sup>2</sup> Max.

**Product Specification:** 

108-18621

**Application Specification:** 

—



# Pin Housings

No. of	Varian	Haveine	Part Numbers						
No. of Positions	Keying Options	Housing Color	Pin Housing with Ferrite Disc	Cover	Mating Socket Housing	Mating PCI Right-Angle	3 Header Vertical		
4	1	Black	1703780-1	-	1-967325-1 or 1-968968-1	-	-		

Section Catalog 1654286-2 Revised 4-2010 Main Catalog 1654400-1 Chapter 26 – Issued 4-2010

Diameter 2.5 mm Connector Housings according ISO 15170 (DIN 72585)

#### **Technical Features**

No. of Positions: 2–4 Positions

**Housing Material:** PBT GF 30 / PA 46-GF 30

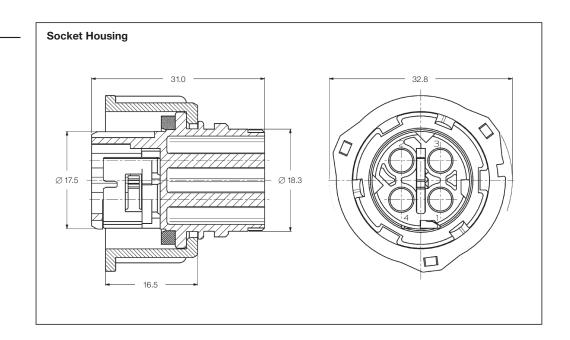
Wire Size Range:

2.5 mm<sup>2</sup> Max.

**Product Specification:** 108-18621

**Application Specification:** 114-18255-0

**Product Group Drawing:** 1355392



# **Socket Housings with Secondary Locking**

No. of	No. of Keying Positions Options	Housing Color	Part Numbers					
			Socket Housing	Cover	Mating Pin Housing	Mating PCE Right-Angle	3 Header Vertical	
2			1-968968-3	*	1-967402-3			
3	1	Black	1-968968-2	*	1-967402-2	-	-	
4			1-968968-1	*	1-967402-1	-		
2	2	Gray	2-968968-3	*	2-967402-3			

<sup>\*)</sup> Suitable Covers/Adapters see Accessories.

# **Connectors for Circular Contacts**

**Connector Housings** 

Section Catalog 1654286-2 Revised 4-2010 Main Catalog 1654400-1 Chapter 26 – Issued 4-2010

Pin Housings, Solder Type according ISO 15170 (DIN 72585)

#### **Technical Features**

No. of Positions: 2/4 Positions

**Housing Material:** PBT GF 20

Material and Finish:

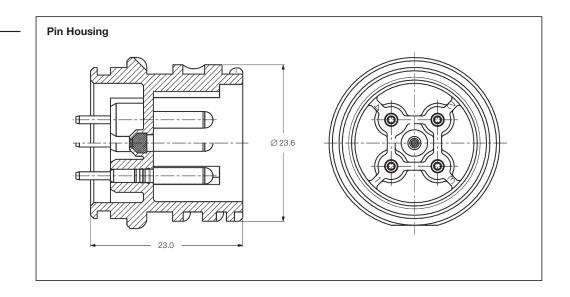
CuZn, tin plated CuZn, gold plated

 $\label{lem:product Specification:} \textbf{Product Specification:}$ 

108-18621

**Application Specification:** 

\_



#### Pin Housing

N4	No. of Keying Positions Options	Hanata a	Part Numbers					
Positions		Housing Color	Right-Angle Pin Housing	Vertical Pin Housing with Ventilation Disk	Contact Plating	Mating Socket Housing		
				1394324-1	Tin	967325 or		
2/4	1	Black	-	1394324-2	Tin	968968		
				1394324-3	Gold	-		
3	2	Gray	-	1394324-4	Gold	-		

Note: All Part Numbers are RoHS and ELV compliant.

## **Technical Features**

No. of Positions:

4 Positions

**Housing Material:** 

PBT GF 20

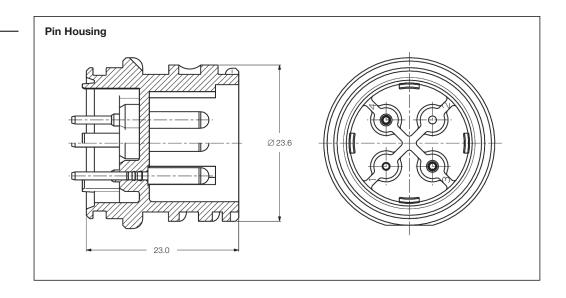
**Material and Finish:** 

CuZn, gold plated

**Product Specification:** 

108-18621

**Application Specification:** 



# **Pin Housing**

No. of	Marries er	Haveine		Part Numbers	
No. of Positions	Keying Options	Housing - Color	Right-Angle Pin Housing	Vertical Pin Housing	Mating Socket Housing
4	1	Black	-	1241598-1	967325 or 968968

# Diameter 1.5 mm Connector Housings

#### **Technical Features**

**No. of Positions:** 5–7 Positions

**Housing Material:** 

PBT GF 30 / PA 46-GF 30

Wire Size Range:

2.5 mm<sup>2</sup> Max.

**Product Specification:** 

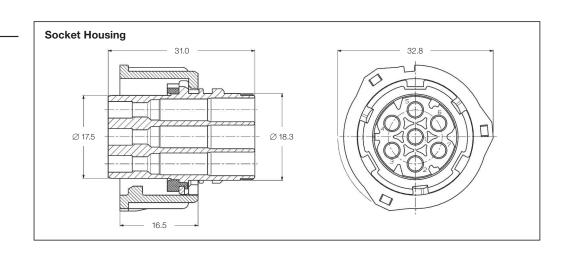
108-18622

**Application Specification:** 

114-18255-0

**Product Group Drawing:** 

1355392



#### **Socket Housings**

No. of	V	eying Housing otions Color	Part Numbers					
No. of Positions	Options		Socket Housing	Cover	Mating Pin Housing	Mating PCI Right-Angle	3 Header Vertical	
5	А	Black	967650-3	*	1718230-3	-	-	
6	А	Black	967650-2	*	1718230-2			
O	A	DIACK	967650-4	*	_	_	_	
	۸	Black	967650-1	*	1718230-1			
7	A	Blue	1-967650-1	*	1-1718230-1	-		
В	В	Gray	2-967650-1	*	2-1718230-1		_	
	С	Green	3-967650-1	*	3-1718230-1	_		

<sup>\*)</sup> Suitable Covers/Adapters see Accessories.

## **Technical Features**

No. of Positions:

5-7 Positions

**Housing Material:** 

PBT GF 20

Wire Size Range:

2.5 mm<sup>2</sup> Max.

**Product Specification:** 

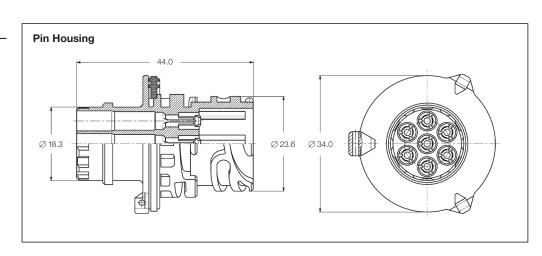
108-18622

**Application Specification:** 

114-18255-0

**Product Group Drawing:** 

1355392



#### Pin Housings

No. of	Karata a		Part Numbers					
No. of Positions	Keying Options	Housing Color	Pin Housing	Cover	Mating Socket Housing	Mating PCI Right-Angle	3 Header Vertical	
5	А	Black	1718230-3	*	967650-3	-	-	
6	А	Black	1718230-2	*	967650-2	-	-	
		Black	1718230-1	*	967650-1			
7	Α -	Blue	1-1718230-1	*	1-967650-1			
1	В	Gray	2-1718230-1	*	2-967650-1	-	_	
	С	Green	3-1718230-1	*	3-967650-1			

<sup>\*)</sup> Suitable Covers/Adapters see Accessories.

Section Catalog 1654286-2 Revised 4-2010 Main Catalog 1654400-1 Chapter 26 – Issued 4-2010

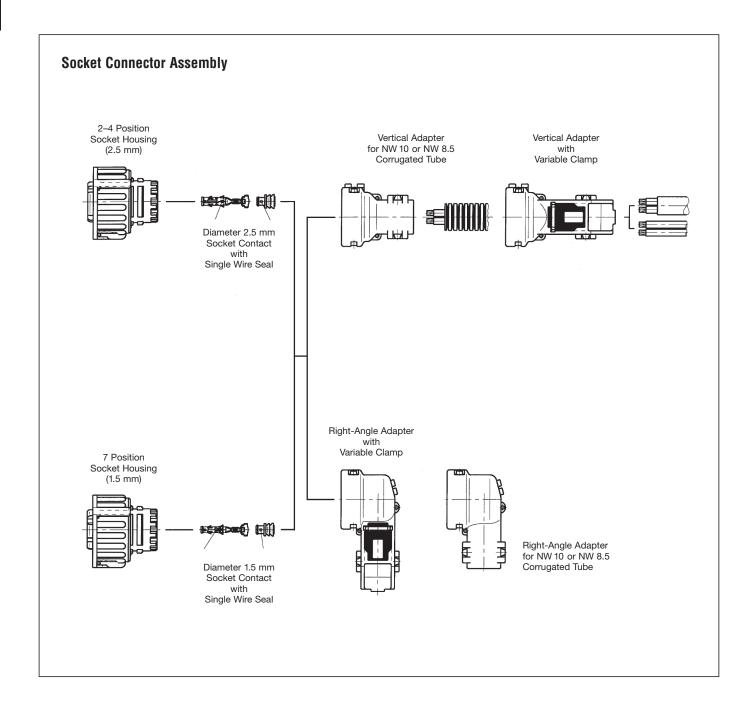
Accessories

# **Accessories**



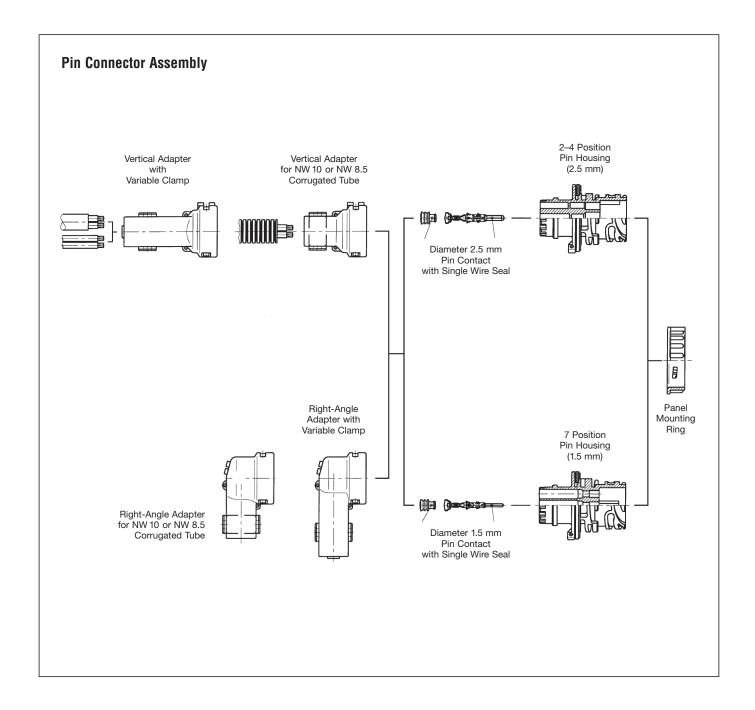
Description	Color	Part No.
Mounting ring for pin housing	Black	965687-1
Front cover for 2-4 pos. socket housing 967325	Black	185636-1
Front course for 0. A page and 5. 7 page air bouring 067400 and 1740000	Black	1394277-1
Front cover for 2-4 pos. and 5-7 pos. pin housing 967402 and 1718230	DIACK	1394277-2
Right-angle adapter with universal clamp	Black	965576-1
Vertical adapter with universal clamp	Black	965784-1
Right-angle adapter for NW 7.5 mm diameter corrugated tubing	Black	185793-1
Right-angle adapter for NW 8.5 mm diameter corrugated tubing	Black	965577-1
Right-angle adapter for NW 10 mm diameter corrugated tubing	Black	965783-1
Vertical adapter for NW 7.5 mm diameter corrugated tubing	Black	185792-1
Vertical adapter for NW 8.5 mm diameter corrugated tubing	Black	965785-1
Vertical adapter for NW 10 mm diameter corrugated tubing	Black	965786-1
Right-angle adapter 4/7 position for hose	Black	1534789-1
Vertical adapter 4/7 position for hose	Black	1534791-1
Vertical adapter 4/7 position for jacketed cable 5.2-6.5 mm	Black	1418916-1
Vertical adapter 4/7 position for jacketed cable 6.0-9.5 mm	Black	1418917-1
Right-angle adapter 4/7 position for jacketed cable 5.2-6.5 mm	Black	1418918-1
Right-angle adapter 4/7 position for jacketed cable 6.0-9.5 mm	Black	1418919-1

Sealed Socket Connector Assembly



Section Catalog 1654286-2 Revised 4-2010 Main Catalog 1654400-1 Chapter 26 - Issued 4-2010

Sealed Pin Connector Assembly



# Connectors for Circular Contacts

**Connector Housings** 

Section Catalog 1654286-2 Revised 4-2010 Main Catalog 1654400-1 Chapter 26 – Issued 4-2010

Sealed Diameter 1.5 mm/Diameter 2.5 mm Pin and Socket Housings

#### **Technical Features**

No. of Positions: 31 Positions

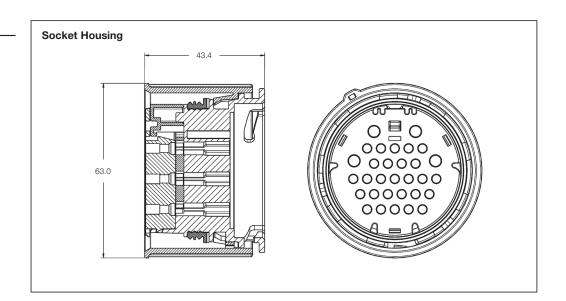
**Housing Material:** PBT GF 20

## Wire Size Range:

- up to 2.5 mm<sup>2</sup> FLR Max. (diameter 1.5 mm)
- up to 4.0 mm<sup>2</sup> FLR Max. (diameter 2.5 mm)

**Product Specification:** 108-18742

**Application Specification:** 114-18449



# **Sealed Mixed Socket Housing**

No. of	Haveine	Part Numbers					
No. of Positions	Housing Color	Socket Housing	Adapter Cap*	Mating Pin Housing	Mating PC Right-Angle	B Header Vertical	
31	Black	1394081-1	1394089-1 (Vertical)	-	-	-	
31	DIACK	_	1394816-1 (45° Angle)	-	-	-	

<sup>\*</sup> For adaption to corrugated tubes NW 22.

## **Technical Features**

No. of Positions: 31 Positions

**Housing Material:** 

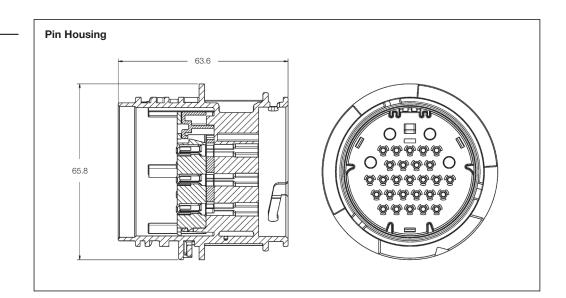
Wire Size Range:

PBT GF 20

- up to 2.5 mm<sup>2</sup> FLR Max. (diameter 1.5 mm)
- up to 4.0 mm<sup>2</sup> FLR Max. (diameter 2.5 mm)

**Product Specification:** 108-18742

**Application Specification:** 114-18449



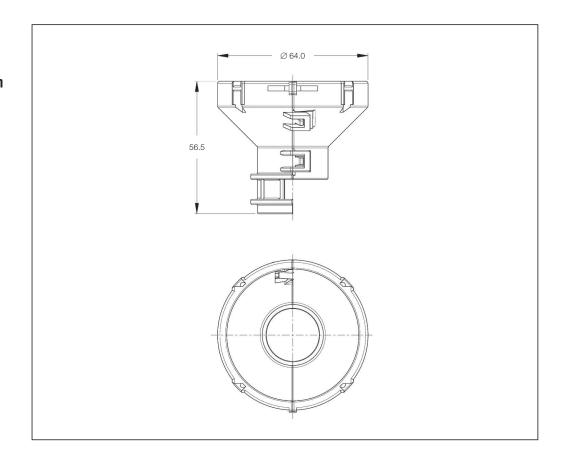
#### **Sealed Mixed Pin Housing**

No. of	Uavaina	Part Numbers						
Positions	Housing Color	Pin Housing	Adapter Cap*	Mating Socket Housing	Mating PC Right-Angle	B Header Vertical		
31	Black	1718232-1	1394089-1 (Vertical)	-	-	-		
31	DIACK	_	1394816-1 (45° Angle)	-	-	_		

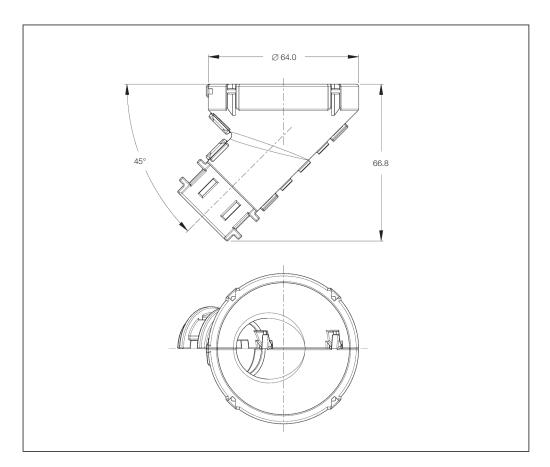
<sup>\*</sup> For adaption to corrugated tubes NW 22.

Sealed Diameter 1.5 mm/Diameter 2.5 mm Pin and Socket Housings

Cap for 31 Position
Pin and Socket Housing
for Corrugated Tubes
nominal Width 22.0 mm



Cap 45° for 31 Position Pin and Socket Housing for Corrugated Tubes nominal Width 22.0 mm



# Connectors for Circular Contacts

**Connector Housings** 

Section Catalog 1654286-2 Revised 4-2010 Main Catalog 1654400-1 Chapter 26 – Issued 4-2010

Connectors for Diesel Fuel Injector

#### **Technical Features**

No. of Positions: 2 Positions

Housing Material:

Notes COOF

Nylon 6.6 GF

Wire Size Range:

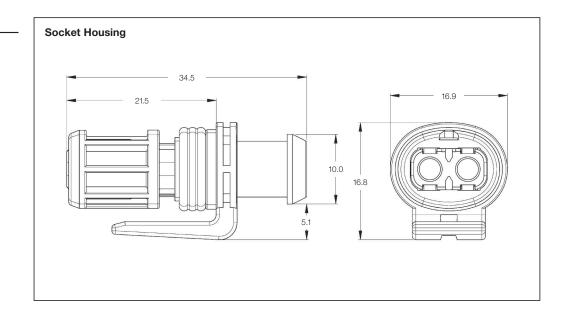
0.2-2.5 mm<sup>2</sup>

**Product Specification:** 

108-3428-1

**Application Specification:** 

114-3219



## **Socket Housing**

No. of	Keying	Hausing	Part Numbers				
Positions	Options	Housing Color	Socket Housing	Cover	Mating Pin Housing	Mating PCI Right-Angle	3 Header Vertical
2	-	Black	1337245-3	-	-	-	_

# **Technical Features**

No. of Positions:

4 Positions

**Housing Material:** 

Nylon 6.6 GF

Wire Size Range:

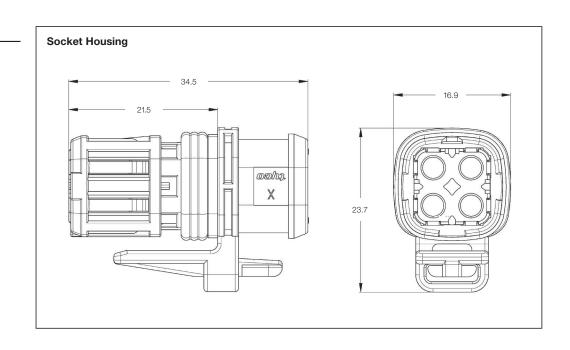
0.2-2.5 mm<sup>2</sup>

**Product Specification:** 

108-3442

**Application Specification:** 

114-3219



## **Socket Housing**

No. of	No. of Keying	Harrian.					
Positions	Options	Housing Color	Socket Housing	Cover	Mating Pin Housing	Mating PCI Right-Angle	B Header Vertical
4	-	Black	1337352-1	-	-	-	_

For Special Socket Contacts see Page 26-5.

Section Catalog 1654286-2 Revised 4-2010 Main Catalog 1654400-1 Chapter 26 – Issued 4-2010

Socket Contacts for Diesel Fuel Injector Connector

#### **Technical Features**

Wire Size Range:

0.5-2.5 mm<sup>2</sup>

**Insulation Diameter:** 

1.2-3.0 mm

**Contact Material:** 

CuNi18Zn20

**Contact Finish:** 

Blank

**Current Carrying Capacity:** 

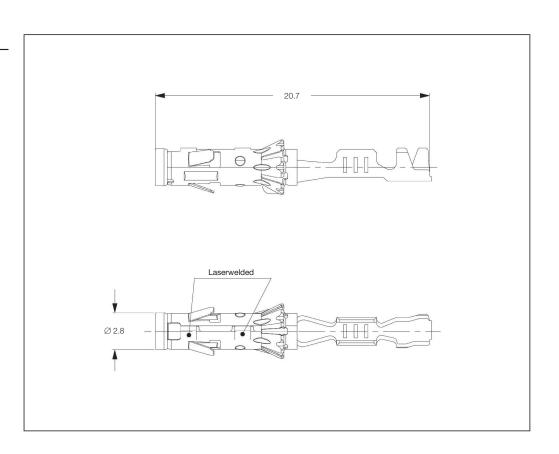
12 A max.

**Product Specification:** 

108-18028

**Application Specification:** 

114-18040



# **Socket Contacts for Diesel Fuel Injector Connector**

Wire Size	Wire Size Insulation Diameter Range (mm)							Part Numbers			
(mm²)			and Finish	Strip Form	Package Quantity	Loose- Piece	Package Quantity	Applicator*	Hand Tool		
0.5–1.0	-	1.2–2.1	CuNi18Zn20, blank	1-929989-0	4,000	1-962998-0	500	2-878485-2	734289-1		
1.0–2.5	-	2.2–3.0	CuNi18Zn20, blank	1-929990-0	3,800	1-962999-0	500	2-878486-2	734289-2		

<sup>\*</sup> This Applicator Part Number is only one of a part number selection.

Please call your local TE Connectivity representative for personal assistance or visit our website.

Section Catalog 1654286-2 Revised 4-2010 Main Catalog 1654400-1 Chapter 26 - Issued 4-2010

Sealed Socket Housing with Secondary Locking Device

#### **Technical Features**

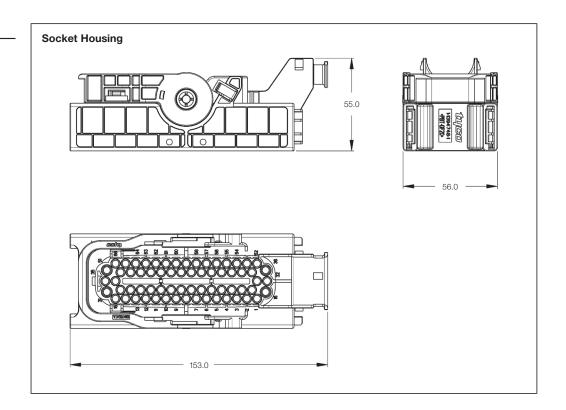
No. of Positions: 66 Positions

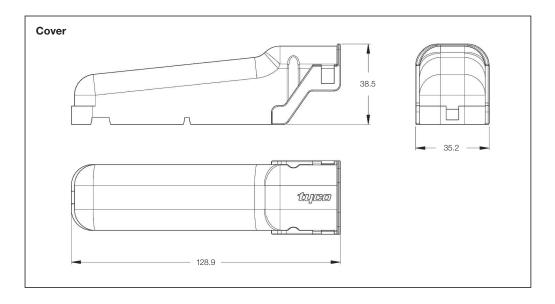
**Housing Material:** PBT GF 20

Wire Size Range: 4.0 mm<sup>2</sup> FLR Max.

**Product Specification:** 108-18734

**Application Specification:** 114-18424





# Sealed Socket Housings with Secondary Locking Device

No. of	V di	Housing Color					
Positions	Keying Options		Socket Housing	Cover	Mating Pin Housing	Mating PCI Right-Angle	3 Header Vertical
	А	Natural	1-1394748-1	1718010-1	1-1394750-1	-	
		Ivaturai	1-1394748-2	1718010-1	1-1394750-1		
66	В	Gray	2-1394748-1	1718010-1	2-1394750-1	-	
66 –	С	Blue	3-1394748-1	1718010-1	3-1394750-1		_
	D	Green	4-1394748-1	1718010-1	4-1394750-1	-	
	Spare Part F	Black	8-1394748-2	1718010-1	8-1394750-1	-	

Section Catalog 1654286-2 Revised 4-2010 Main Catalog 1654400-1 Chapter 26 - Issued 4-2010

Sealed Pin Housing with Secondary Locking Device

#### **Technical Features**

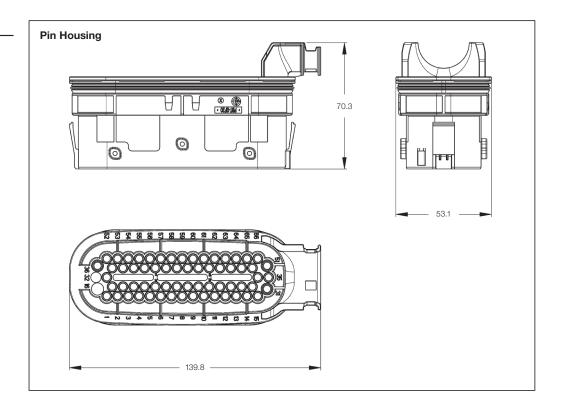
No. of Positions: 66 Positions

**Housing Material:** PBT GF 20

Wire Size Range: 4.0 mm<sup>2</sup> FLR Max.

**Product Specification:** 108-18734

**Application Specification:** 114-18424



# Sealed Pin Housings with Secondary Locking Device

No. of Positions	Keying Options	Housing Color	Part Numbers				
			Pin Housing	Adapter	Mating Socket Housing	Mating PCE Right-Angle	3 Header Vertical
- 66 -	А	Natural	1-1394750-1	1534407-1	1-1394748-1 / -2		
	В	Gray	2-1394750-1	1534407-1	2-1394748-1		
	С	Blue	3-1394750-1	1534407-1	3-1394748-1	-	-
	D	Green	4-1394750-1	1534407-1	4-1394748-1		
	Spare Part F	Black	8-1394750-1	1534407-1	8-1394748-2		