

Chipsmall Limited consists of a professional team with an average of over 10 year of expertise in the distribution of electronic components. Based in Hongkong, we have already established firm and mutual-benefit business relationships with customers from, Europe, America and south Asia, supplying obsolete and hard-to-find components to meet their specific needs.

With the principle of "Quality Parts, Customers Priority, Honest Operation, and Considerate Service", our business mainly focus on the distribution of electronic components. Line cards we deal with include Microchip, ALPS, ROHM, Xilinx, Pulse, ON, Everlight and Freescale. Main products comprise IC, Modules, Potentiometer, IC Socket, Relay, Connector. Our parts cover such applications as commercial, industrial, and automotives areas.

We are looking forward to setting up business relationship with you and hope to provide you with the best service and solution. Let us make a better world for our industry!



Contact us

Tel: +86-755-8981 8866 Fax: +86-755-8427 6832

Email & Skype: info@chipsmall.com Web: www.chipsmall.com

Address: A1208, Overseas Decoration Building, #122 Zhenhua RD., Futian, Shenzhen, China









Please be informed that the data shown in this PDF Document is generated from our Online Catalog. Please find the complete data in the user's documentation. Our General Terms of Use for Downloads are valid (http://phoenixcontact.com/download)

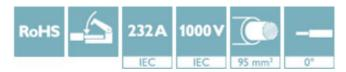


Panel feed-through terminal block, connection method: T-LOX knee lever connection, Cable lug connection, number of positions: 4, load current: 232 A, cross section: 25 mm² - 95 mm², AWG 4 - 3/0, connection direction of the conductor to plug-in direction: 0 °, width: 123 mm, color: gray

The figure shows a 5-pos. version of the product

Why buy this product

- ☑ Lever actuation enables time-saving and smooth connection of large conductors
- ☐ Defined contact force ensures that contact remains stable over the long term
- 90° open clamping space allows the conductor to be conveniently swiveled
- Quick, tool-free mounting on the housing wall using a fixing wedge



Key Commercial Data

Packing unit	5 STK
Minimum order quantity	5 STK
GTIN	4 055626 020402
GTIN	4055626020402

Technical data

General

Number of levels	1
Number of connections	2
Nominal cross section	95 mm ²
Color	gray
Insulating material	PA
Flammability rating according to UL 94	V0
Degree of pollution	3
Overvoltage category	III
Insulating material group	I
Connection in acc. with standard	IEC 60947-7-1



Technical data

General

Nominal current I _N	232 A
Maximum load current	232 A
Nominal voltage U _N	1000 V
Open side panel	No
Number of positions	4

Dimensions

Width	123 mm
Length	120.05 mm
Pitch	25 mm
Plate thickness	1 mm 5 mm

Connection data

Connection side	outside	
Connection method	T-LOX knee lever connection	
Note	Note: Product releases, connection cross sections and notes on connecting aluminum cables can be found in the download area.	
Conductor cross section solid min.	25 mm²	
Conductor cross section solid max.	95 mm²	
Conductor cross section flexible min.	25 mm ²	
Conductor cross section flexible max.	95 mm²	
Conductor cross section AWG min.	4	
Conductor cross section AWG max.	3/0	
Conductor cross section flexible, with ferrule without plastic sleeve min.	25 mm ²	
Conductor cross section flexible, with ferrule without plastic sleeve max.	95 mm²	
Conductor cross section flexible, with ferrule with plastic sleeve min.	25 mm ²	
Conductor cross section flexible, with ferrule with plastic sleeve max.	95 mm²	
Stripping length	25 mm	
Connection side	inside	
Connection method	Cable lug connection	
Stripping length	25 mm	
Tightening torque, min	12 Nm	
Tightening torque max	15 Nm	

Standards and Regulations

Connection in acc. with standard	IEC 60947-7-1
Flammability rating according to UL 94	V0

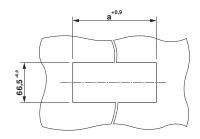
Environmental Product Compliance

China RoHS	Environmentally friendly use period: unlimited = EFUP-e
	No hazardous substances above threshold values

Drawings

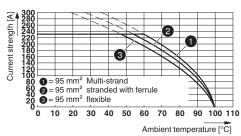


Drilling diagram



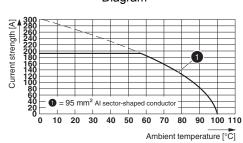
Dimension a = 113 mm

Diagram

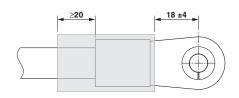


Type: TW 95/...-CL

Diagram



Dimensional drawing



Electric strength > 19.7 kV/mm (IEC243), min. Wall thickness, fully shrunk $\geq 0.5 \ \text{mm}$

Type: TW 95/...-CL

Approvals

Approvals

Approvals

VDE approval of drawings / cULus Recognized

Ex Approvals

Approval details

VDE approval of drawings	$\widehat{\underline{\mathbb{D}^{V_E}}}$	http://www2.vde.com/de/Institut/Online-Service/ VDE-gepruefteProdukte/Seiten/Online-Suche.aspx 40045667		
Nominal voltage UN			1000 V	
Nominal current IN			232 A	
mm²/AWG/kcmil			25-95	



Approvals

cULus Recognized	http://database.u	http://database.ul.com/cgi-bin/XYV/template/LISEXT/1FRAME/index.htm E60425-20160914	
		С	
Nominal voltage UN		600 V	
Nominal current IN		200 A	
mm²/AWG/kcmil		4-3/0	

Phoenix Contact 2018 © - all rights reserved http://www.phoenixcontact.com

PHOENIX CONTACT GmbH & Co. KG Flachsmarktstr. 8 32825 Blomberg Germany

Tel. +49 5235 300 Fax +49 5235 3 41200

http://www.phoenixcontact.com