imall

Chipsmall Limited consists of a professional team with an average of over 10 year of expertise in the distribution of electronic components. Based in Hongkong, we have already established firm and mutual-benefit business relationships with customers from, Europe, America and south Asia, supplying obsolete and hard-to-find components to meet their specific needs.

With the principle of "Quality Parts, Customers Priority, Honest Operation, and Considerate Service", our business mainly focus on the distribution of electronic components. Line cards we deal with include Microchip, ALPS, ROHM, Xilinx, Pulse, ON, Everlight and Freescale. Main products comprise IC, Modules, Potentiometer, IC Socket, Relay, Connector. Our parts cover such applications as commercial, industrial, and automotives areas.

We are looking forward to setting up business relationship with you and hope to provide you with the best service and solution. Let us make a better world for our industry!



Contact us

Tel: +86-755-8981 8866 Fax: +86-755-8427 6832 Email & Skype: info@chipsmall.com Web: www.chipsmall.com Address: A1208, Overseas Decoration Building, #122 Zhenhua RD., Futian, Shenzhen, China





POWER COMBICON plugs with a 10.16 mm pitch PC 16/...-ST(F)-10,16

You want to conveniently and economically transfer 76 amps with a 16 mm² conductor and a plug connector to your PCB? No problem! The new PC 16 family offers this connection data with a

The new PC 16 family offers this connection data with a compact pitch of 10.16 mm with UL voltage of 600 V. As with all POWER COMBICON products, the integrated double steel spring also ensures maximum contact reliability, even in the event of extreme power or temperature fluctuations. The silver-plated metals ensure a constant surface quality with unchanging connection and disconnection forces. PC 16 is available with 2 to 9 positions and the conductors are screw connected in accordance with the proven tension sleeve principle. A screw flange for securing the connection of the plug to the header is also included in the PC 16 range.

Note:

The PC 16 plugs are compatible with the PC 6-16 headers.

The inverted PC 16 products (see Supplement Catalogue 2004 or data sheet IPC 16/...) also permit

- A touch-proof PCB output
- A free-hanging connection with two plugs, and
- Pluggable connections between individual PCBs.

PC 16 - Power electronics go pluggable and easy to service.



COMBICON Select The COMBICON search engine with CAD downloading



COMBICON Select – the printed circuit board connection software supports your workflow from the PCB and housing layout to the ordering process with: –Systematic and fast selection of products

- -Universal Internet aided engineering with extensive
- CAD downloading
- -Easy-to-use e-shopping functions.

select.phoenixcontact.com/combicon

POWER COMBICON plugs PC 16/...-ST-10,16 10.16 mm Pitch




Description	No. of pos.	Dim. a [mm]	Туре	Order No.	Pcs./Pkt.
POWER COMBICON plugs, 10.16 mm pitch, color: green	2	10.16	PC 16/2-ST-10.16	19 67 37 5	50
ro. ro min pitch, color. green	2 3 4	20.32 30.48	PC 16/2-S1-10,16 PC 16/3-ST-10,16 PC 16/4-ST-10,16	19 67 37 5 19 67 38 8 19 67 39 1	50
	5 6 7	40.64 50.80 60.96	PC 16/5-ST-10,16 PC 16/6-ST-10,16 PC 16/7-ST-10,16	19 67 40 1 19 67 41 4 19 67 42 7	
	8 9	71.12 81.28	PC 16/8-ST-10,16 PC 16/8-ST-10,16 PC 16/9-ST-10,16	19 67 42 7 19 67 43 0 19 67 44 3	
(1) Coding profile, is inserted into the slot on the plug and header, red insulating material			CP-HCC 4	16 00 02 7	50
(2) Screwdriver , blade: 1.0 x 4.0 x 100 mm, length: 200 mm		and a second second	SZS 1,0 x 4,0	12 05 06 6	10
(3) Marker card , with 10 pcs., 10-section marker strips, white self-adhesive, for 100 terminal blocks			SK 10/5 (see COMBICON catalog)		
(4) Crimping pliers, for ferrules up to 16 mm ²			CRIMPFOX 16 S	12 07 98 3	1
Technical data					
Dimensions			see descr		
Pitch		[mm]	10.16	6	
Hole diameter		[mm]	—		
Pin dimensions	Įm	ım]x[mm]			
Technical data in acc. with IEC/ DIN VDE					
Insulating material group		_/_			
Surge voltage category / contamination class		'	III/3 III/2	II / 2	
Rated voltage		[V]	1000 1000		
Rated surge voltage		[kV]	8 8	6	
Nominal current / cross section		[A]/[mm ²]	761) / 7		
Maximum load current / cross section		[A]/[mm²]	761) / 1	16	
Connection capacity	F				
Solid / stranded / conductor sizes	[mm²]/[m		0.5 - 16 / 0.5 -		
Stranded with ferrule without / with plastic sleev Multiple connection (2 conductors with same		[mm ²]	0.5 - 16²) / 0	.5 - 10-)	
Solid / stranded	e cross secut	[mm ²]	0.5 - 6 / 0	5 6	
Solid / stranded Stranded with ferrule without plastic sleeve		[mm²]	0.5 - 6 / 0.5 - 0.5		
Stranded with TWIN ferrule with plastic sleeve		[mm²]	0.5 -		
Stripping length		[mm]	14	0	
Internal cylindrical gauge (IEC 60 947-1)			A6		
Thread		_	M 4		
Torque		 [Nm]	1.5 - 1	7	
Insulating material		[1811]	PA	••	
Inflammability class in acc. with UL 94			VO		
Approval data (UL/CUL and CSA)					
Nominal voltage / current / conductor sizes	UL/CUL: [V]/ CSA: [V]/	/[A]/AWG /[A]/AWG	600 / 55 //	20 - 8	
			¹) Observe dera	ating curve	

¹) Observe derating curve ²) Only in connection with CRIMPFOX 16 S



PHOENIX CONTACT page 2 of 7

POWER COMBICON plugs PC 16/...-STF-10,16 10.16 mm Pitch



Description	No. of pos.	Dim. a [mm]	Туре	Order No.	Pcs./Pkt.
POWER COMBICON plugs, 10.16 mm pitch, color: green, with screw flange	2 3 4	10.16 20.32 30.48	PC 16/2-STF-10,16 PC 16/3-STF-10,16 PC 16/4-STF-10,16	19 67 45 6 19 67 46 9 19 67 47 2	50
	5 6 7	40.64 50.80 60.96	PC 16/5-STF-10,16 PC 16/6-STF-10,16 PC 16/7-STF-10,16	19 67 48 5 19 67 49 8 19 67 50 8	
	8 9	71.12 81.28	PC 16/8-STF-10,16 PC 16/9-STF-10,16	19 67 51 1 19 67 52 4	
(1) Coding profile, is inserted into the slot on the plug and header, red insulating material			СР-НСС 4	16 00 02 7	50
(2) Screwdriver, blade: 1.0 x 4.0 x 100 mm, length: 200 mm		annan c	SZS 1,0 x 4,0	12 05 06 6	10
(3) Marker card, with 10 pcs.,10-section marker strips, white self-adhesive, for 100 terminal blocks			SK 10/5 (see COMBICON catalog)		
(4) Crimping pliers, for ferrules up to 16 mm ²			CRIMPFOX 16 S	12 07 98 3	1
Technical data					
Dimensions			see desc		
Pitch	[mm]		10.16		
Hole diameter		[mm]	—		
Pin dimensions	Iu	m]x[mm]			
Technical data in acc. with IEC/ DIN VDE					
Insulating material group		_			
Surge voltage category / contamination class		_/_	III/3 III/2		
Rated voltage		[V]	1000 100		
Rated surge voltage Nominal current / cross section		[kV]	8 8	6	
		[A]/[mm ²]	76¹) / 76¹) /		
Maximum load current / cross section Connection capacity		[A]/[mm ²]	/6')/	10	
Solid / stranded / conductor sizes	[mm2]/[m	m21/AMC	0.5 - 16 / 0.5 -	16/20 6	
Stranded with ferrule without / with plastic sleeve	[mm ²]/[mm ²]/AWG /e [mm ²]		$0.5 - 16^{7} 0.5 - 16^{2}$		
Multiple connection (2 conductors with same			0.0 10 // (0.0 10 /	
Solid / stranded	21000 00011	[mm ²]	0.5 - 6 /	05-6	
Stranded with ferrule without plastic sleeve		[mm ²]	0.5 -		
Stranded with TWIN ferrule with plastic sleeve		[mm ²]	0.5 -		
Stripping length		[mm]	14		
Internal cylindrical gauge (IEC 60 947-1)			A6		
Thread		-	M 4	1	
Torque		[Nm]	1.5 - 1	1.7	
Insulating material			PA		
Inflammability class in acc. with UL 94			VO		
Approval data (UL/CUL and CSA)					
Nominal voltage / current / conductor sizes	UL/CUL: [V] CSA: [V]	/[A]/AWG /[A]/AWG	600 / 55 /	20 - 8	
			¹) Observe der	rating curve	

¹) Observe derating curve ²) Only in connection with CRIMPFOX 16 S

PHOENIX CONTACT page 3 of 7


POWER COMBICON plugs with screw flange and shield, 10.16 mm pitch

PC 16/...-STF-SH-10,16

The PC 16 plug with shield provides a professional connection of the braided shield with currents of up to 76 A and connection cross sections of up to 16 mm² to prevent electrical interference. The largest possible contact of the shielded cable is decisive for compliance with EMC requirements and for high-quality shielding. To ensure optimum connection of the conductor with the shield, conventional metal cable clamps should be used (see photo). The shielded cable may also be connected to the engaged shield with a plastic cable tie. The screw integrated in the plug flange guarantees a perfect connection between the shroud and the metal front.

POWER COMBICON PCB-SHIELD

If the housing wall or front panel is not conductive, it is possible to route the shielding function on to POWER COMBICON PCB-SHIELD directly on the PCB via the flange screw (see photo). The 6.3/2.8 x 0.8 mm slip-on connection can then also be used to reach the next grounding point along the shortest possible route.



POWER COMBICON plugs PC 16/...-STF-SH-10,16 10.16 mm Pitch




Description	No. of pos.	Dim. a [mm]	Туре	Order No.	Pcs./Pkt.
POWER COMBICON plugs, 10.16 mm pitch, color: green, with screw flange and shield	4	30.48	PC 16/4-STF-SH-10,16	19 70 35 9	50
(1) Coding profile , is inserted into the slot on the plug and header, red insulating material			СР-НСС 4	16 00 02 7	50
(2) Screwdriver , blade: 1.0 x 4.0 x 100 mm, length: 200 mm		and the second	SZS 1,0 x 4,0	12 05 06 6	10
(3) Marker card, with 10 pcs.,10-section marker strips, white self-adhesive, for 100 terminal blocks			SK 10/5 (see COMBICON catalog)		
(4) Crimping pliers, for ferrules up to 16 mm ²			CRIMPFOX 16 S	12 07 98 3	1
Technical data					
Dimensions			see descript	ion	
Pitch		[mm]	10.16		
Hole diameter		[mm]	—		
Pin dimensions	[m	nm]x[mm]			
Technical data in acc. with IEC/ DIN VDE					
Insulating material group		_			
Surge voltage category / contamination class		_/_	III/3 III/2	II / 2	
Rated voltage		[V]	1000 1000	1000	
Rated surge voltage Nominal current / cross section		[kV]	8 8	6	
		[A]/[mm ²]	761) / 16 761) / 16		
Maximum load current / cross section Connection capacity		[A]/[mm ²]	761) / 16		
Solid / stranded / conductor sizes	[mm2]/[m	m²]/AWG	0.5 - 16 / 0.5 - 16	20-6	
Stranded with ferrule without / with plastic sleeve		[mm ²]	0.5 - 16 ²) / 0.5		
Multiple connection (2 conductors with same cross section)					
Solid / stranded	2.300 0000	[mm ²]	0.5 - 6 / 0.5	- 6	
Stranded with ferrule without plastic sleeve		[mm ²]	0.5 - 4	-	
Stranded with TWIN ferrule with plastic sleeve		[mm ²]	0.5 - 6		
Stripping length		[mm]	14		
Internal cylindrical gauge (IEC 60 947-1)		-	A6		
Thread			M 4		
Torque		[Nm]	1.5 - 1.7		
Insulating material			PA		
Inflammability class in acc. with UL 94			V0		
Approval data (UL/CUL and CSA)					
Nominal voltage / current / conductor sizes	UL/CUL: [V]		600 / 55 / 20	- 8	
	USA: [V]	/[A]/AWG	¹) Observe deration	na curve	
			, 00001 10 00100		

¹) Observe derating curve ²) Only in connection with CRIMPFOX 16 S




PHOENIX CONTACT page 5 of 7

POWER COMBICON headers with POWER COMBICON PCB-Shield PC 6-16/...-G-10,16 10.16 mm Pitch



Description	No. of pos.	Dim. a [mm]	Туре	Order No.	Pcs./Pkt.
POWER COMBICON headers, 10.16 mm pitch, color: green	3	20.32	PC 6-16/3-G-10.16	19 13 65 9	50
	4	30.48	PC 6-16/4-G-10,16	19 13 66 2	50
(1) Coding profile, is inserted into the slot on the plug and header, red insulating material			CP-HCC 4	16 00 02 7	50
(2) Shroud , connects the shield from the flange screw of the plug to the PCB with a 6.3/2.8 x 0.8 n slip-on connection	nm		POWER COMBICON PCB-SHIELD	19 68 38 7	50
(3) Marker card, with 10 pcs.,10-section marker strips, white self-adhesive, for 100 terminal blocks			SK 10/5 (see COMBICON catalog)		
Technical data					
Dimensions			see desc		
Pitch		[mm]	10.1	-	
Hole diameter		[mm]	1.7		
Pin dimensions Technical data in acc. with IEC/ DIN VDE	[n	nm]x[mm]	1.0 x	1.2	
			1		
Insulating material group Surge voltage category / contamination class		_/_	III/3 III/2	2 11/2	
Rated voltage		[V]	630 100		
Rated surge voltage		[kV]	6 8	6	
Nominal current / cross section		[A]/[mm ²]	41 ¹)	-	
Maximum load current / cross section		[A]/[mm ²]	411)		
Insulating material			PA		
Inflammability class in acc. with UL 94			V0		
Approval data (UL/CUL and CSA)					
Nominal voltage / current / conductor sizes	JL/CUL: [V]	/[A]/AWG	—		
	CSA: [V]	/[A]/AWG			
			¹) With PC 6/ plug, 76	A with PC 16/ plu	g





PHOENIX CONTACT page 6 of 7

Additional technical data				
Contact resistance (DIN EN 60 947-7-1/2)	< 5 mΩ			
Immunity to vibration ((DIN EN 60 068-2-6:1996-05)				
- Frequency	10-150 Hz			
- Amplitude	0.35 mm (10-60 Hz)			
- Acceleration	50 m/s ²			
- Duration per axis	2.5 h			
Resistance to industrial atmospheres (DIN 50 018:1997-06)				
- Level	KFW 0.2 S			
- No. of cycles	2			
Insertion/withdrawal cycles	≥ 100			
Connection and disconnection forces				
- Connection	5 N per position			
- Disconnection	4 N per position			
- Note	per locking latch an additional power of 10 N should be considered			

PHOENIX CONTACT page 7 of 7