imall

Chipsmall Limited consists of a professional team with an average of over 10 year of expertise in the distribution of electronic components. Based in Hongkong, we have already established firm and mutual-benefit business relationships with customers from, Europe, America and south Asia, supplying obsolete and hard-to-find components to meet their specific needs.

With the principle of "Quality Parts, Customers Priority, Honest Operation, and Considerate Service", our business mainly focus on the distribution of electronic components. Line cards we deal with include Microchip, ALPS, ROHM, Xilinx, Pulse, ON, Everlight and Freescale. Main products comprise IC, Modules, Potentiometer, IC Socket, Relay, Connector. Our parts cover such applications as commercial, industrial, and automotives areas.

We are looking forward to setting up business relationship with you and hope to provide you with the best service and solution. Let us make a better world for our industry!



Contact us

Tel: +86-755-8981 8866 Fax: +86-755-8427 6832 Email & Skype: info@chipsmall.com Web: www.chipsmall.com Address: A1208, Overseas Decoration Building, #122 Zhenhua RD., Futian, Shenzhen, China






1N5225-1N5267



Technical Data Data Sheet N0187, Rev. B

1N5225 THRU 1N5267 ZENER DIODES



Features

- Silicon Planar Power Zener Diodes
- Standard Zener voltage tolerance is ± 5% with a "B" suffix.
- Other tolerances are available upon request.
- These diodes are also available in Mini-MELF case with the type designation ZMM5225 ... ZMM5267, SOT-23 case with the type designation MMBZ5265 ... MMBZ5267 and SOD-23 case with the types designation MMSZ5225 ... MMSZ5267.
- This is a Pb Free Device
- All SMC parts are traceable to the wafer lot
- Additional testing can be offered upon request

Mechanical Data

- Case: DO-35 Glass Case
- Terminals: Plated axial leads, solderable per LIL-STD 750, Method 2026
- Polarity: Color band denotes cathode end
- Mounting Position: Any
- Weight: approx. 0.14 grams

Maximum Ratings@T_A=25°C unless otherwise specified

Anode

Parameter	Symbol	Value	Units
Power Dissipation (Note 1)	PD	500	mW
Forward Voltage @ I _F = 200mA	V _F	1.1	V
Typical Thermal resistance junction to Ambient Air (Note 1)	R _{θJA}	3000	°C/W
Operating Junction and Storage Temperature Range	T _J ,T _{STG}	-65 to 200	°C

Notes: 1. Valid provided that leads are kept at ambient temperature at a distance of 8mm from case

Ordering Information

Device	Package	Shipping
1N5225-1N5267	DO-35 (Pb-Free)	5000pcs / tape

For information on tape and reel specifications, including part orientation and tape sizes, please refer to our tape and reel packaging specification.

Marking Diagram



1N5252 = Part Name

- China Germany Korea Singapore United States •
- http://www.smc-diodes.com sales@ smc-diodes.com •

Circuit Diagram

Cathode (



1N5225-1N5267

Technical Data Data Sheet N0187, Rev. B



Electrical Characteristics @TA=25°C unless otherwise specified

Zen Volta a Iz	Nominal Zener	ner Test ge ⁽³⁾ Current t I _{ZT} (mA) T	Maximum Zener impedance ⁽¹⁾		Typical	Maximum Reverse Leakage Current		Maximum
	Voltage ⁽³⁾ at Iz⊤ Vz (V)		at Izτ Ζzτ (Ω)	at I _{Z_K=0.25mA Ζ_Zκ (Ω)}	Temperature Coefficient α vz (% / K)	I _R (μ Α)	Test Voltage V _R (V)	Regulator Current ⁽²⁾ Izм (mA)
1N5225	3.0	20	29	1600	- 0.075	50	1.0	152
1N5226	3.3	20	28	1600	-0.070	25	1.0	132
1N5227	3.6	20	24	1700	-0.065	15	1.0	126
1N5228	3.9	20	23	1900	-0.060	10	1.0	115
1N5229	4.3	20	22	2000	-0.055	5.0	1.0	106
1N5230	4.7	20	19	1900	±0.030	5.0	2.0	97
1N5231	5.1	20	17	1600	±0.030	5.0	2.0	89
1N5232	5.6	20	11	1600	+0.038	5.0	3.0	81
1N5233	6.0	20	7	1600	+0.038	5.0	3.5	76
1N5234	6.2	20	7	1000	+0.045	5.0	4.0	73
1N5235	6.8	20	5	750	+0.050	3.0	5.0	67
1N5236	7.5	20	6	500	+0.058	3.0	6.0	61
1N5237	8.2	20	8	500	+0.062	3.0	6.5	55
1N5238	8.7	20	8	600	+0.065	3.0	6.5	52
1N5239	9.1	20	10	600	+0.068	3.0	7.0	50
1N5240	10	20	17	600	+0.075	3.0	8.0	45
1N5240	11	20	22	600	+0.076	2.0	8.4	43
1N5241	12	20	30	600	+0.077	1.0	9.1	38
1N5242	13	9.5	13	600	+0.079	0.5	9.9	35
1N5245	14	9.0	15	600	+0.082	0.1	10	32
1N5244	14	8.5	16	600	+0.082	0.1	11	30
1N5245	16	7.8	17	600	+0.083	0.1	12	28
1N5240	17	7.4	19	600	+0.084	0.1	13	20
1N5247	18	7.0	21	600	+0.085	0.1	13	25
1N5249	19	6.6	23	600	+0.086	0.1	14	23
1N5249 1N5250	20	6.2	25	600	+0.086	0.1	14	24
1N5250	20	5.6	29	600	+0.087	0.1	17	23
1N5251	22	5.0	33	600	+0.087	0.1	18	19.1
1N5252	24	5.0	35	600	+0.089	0.1	19	18.2
1N5255	27	4.6	41	600	+0.000	0.1	21	16.8
1N5255	28	4.0	41	600	+0.091	0.1	21	16.2
1N5255 1N5256	30	4.5	44	600	+0.091	0.1	23	15.1
1N5256 1N5257	33	3.8	58	700	+0.091	0.1	25	13.8
1N5257 1N5258	36	3.4	70	700	+0.092	0.1	25	12.6
1N5258 1N5259	39	3.4	80	800	+0.093	0.1	30	12.6
						-		
1N5260	43 47	3.0	93	900	+0.095	0.1	33	10.6
1N5261 1N5262		2.7	105 125	1000	+0.095	0.1	36	9.7
	51	2.5		1100	+0.096	0.1	39	8.9
1N5263	56	2.2	150	1300	+0.096	0.1	43	22
1N5264	60	2.1	170	1400	+0.097	0.1	46	835
1N5265	62	2.0	185	1400	+0.097	0.1	47	5 5
1N5266	68	1.8	230	1600	+0.097	0.1	52	-
1N5267	75	1.7	270	1700	+0.098	0.1	56	1977

Note: (1) The Zener impedance is derived from the 1 kHz AC voltage which results when an AC current having an RMS value equal to 10% of the Zener current (IZT or IZK) is superimposed on IZT or IZK. Zener impedance is measured at two points to insure a sharp knee on the breakdown curve and to eliminate unstable units

(2) Valid provided that leads at a distance of 10 mm from case are kept at ambient temperature

 $(3) \ \text{Measured with device junction in thermal equilibrium} \\$

- China Germany Korea Singapore United States •
- http://www.smc-diodes.com sales@ smc-diodes.com -



Technical Data Data Sheet N0187, Rev. B

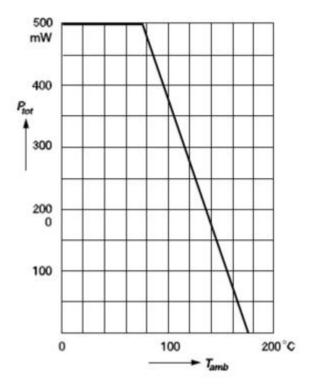




Ratings and Characteristics Curves

Admissible power dissipation versus amblent temperature

Valid provided that leads at a distance of 10 mm from case are kept at amplent temperature



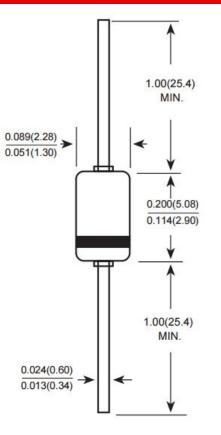


1N5225-1N5267

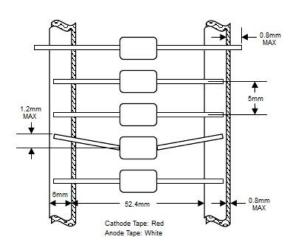
Technical Data Data Sheet N0187, Rev. B



Mechanical Dimensions DO-35(Inches/Millimeters)



Carrier Tape Specification DO-35





Technical Data Data Sheet N0187, Rev. B



DISCLAIMER:

1- The information given herein, including the specifications and dimensions, is subject to change without prior notice to improve product characteristics. Before ordering, purchasers are advised to contact the SMC - Sangdest Microelectronics (Nanjing) Co., Ltd sales department for the latest version of the datasheet(s).

2- In cases where extremely high reliability is required (such as use in nuclear power control, aerospace and aviation, traffic equipment, medical equipment, and safety equipment), safety should be ensured by using semiconductor devices that feature assured safety or by means of users' fail-safe precautions or other arrangement.

3- In no event shall SMC - Sangdest Microelectronics (Nanjing) Co., Ltd be liable for any damages that may result from an accident or any other cause during operation of the user's units according to the datasheet(s). SMC - Sangdest Microelectronics (Nanjing) Co., Ltd assumes no responsibility for any intellectual property claims or any other problems that may result from applications of information, products or circuits described in the datasheets.

4- In no event shall SMC - Sangdest Microelectronics (Nanjing) Co., Ltd be liable for any failure in a semiconductor device or any secondary damage resulting from use at a value exceeding the absolute maximum rating.

5- No license is granted by the datasheet(s) under any patents or other rights of any third party or SMC - Sangdest Microelectronics (Nanjing) Co., Ltd.

6- The datasheet(s) may not be reproduced or duplicated, in any form, in whole or part, without the expressed written permission of SMC - Sangdest Microelectronics (Nanjing) Co., Ltd.

7- The products (technologies) described in the datasheet(s) are not to be provided to any party whose purpose in their application will hinder maintenance of international peace and safety nor are they to be applied to that purpose by their direct purchasers or any third party. When exporting these products (technologies), the necessary procedures are to be taken in accordance with related laws and regulations..

http://www.smc-diodes.com - sales@ smc-diodes.com •