imall

Chipsmall Limited consists of a professional team with an average of over 10 year of expertise in the distribution of electronic components. Based in Hongkong, we have already established firm and mutual-benefit business relationships with customers from, Europe, America and south Asia, supplying obsolete and hard-to-find components to meet their specific needs.

With the principle of "Quality Parts, Customers Priority, Honest Operation, and Considerate Service", our business mainly focus on the distribution of electronic components. Line cards we deal with include Microchip, ALPS, ROHM, Xilinx, Pulse, ON, Everlight and Freescale. Main products comprise IC, Modules, Potentiometer, IC Socket, Relay, Connector. Our parts cover such applications as commercial, industrial, and automotives areas.

We are looking forward to setting up business relationship with you and hope to provide you with the best service and solution. Let us make a better world for our industry!



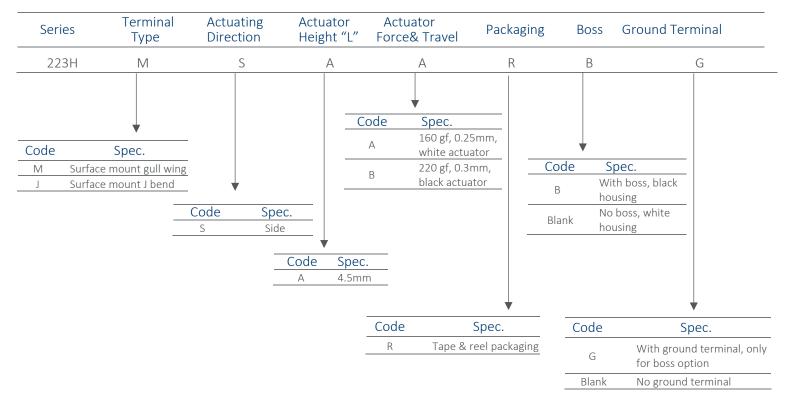
Contact us

Tel: +86-755-8981 8866 Fax: +86-755-8427 6832 Email & Skype: info@chipsmall.com Web: www.chipsmall.com Address: A1208, Overseas Decoration Building, #122 Zhenhua RD., Futian, Shenzhen, China





Ordering Information



Notes: Contact CTS for other common features not listed.

www.ctscorp.com

©2018 CTS® Corporation. Information/product(s) subject to change. No warranty that product(s) will meet the stated specifications for customer specific applications or test equipment. Visit www.ctscorp.com for list of applicable patent(s), more information, or to request a quote.



Electrical Specifications

Parameter	Conditions & Remarks	Min	Max	Unit
Contact Resistance			100	milliohms
Insulation Resistance	Between insulated terminals	100		Megohms
Dielectric Strength	1 minute between adjacent switches		250	VAC
Actuation Life	160 gf 220 gf		200,000 100,000	cycles
Nonswitching Rating			50 or 12	mA or VDC

Mechanical and Environmental

Soldering	Maximum reflow temperature, 260°C for 5 seconds Maximum manual temperature, 350°C for 3 seconds	
RoHS	Lead-Free. Fully compliant to RoHS Directive 2011/65/EU	
Operating Force	160, 220 gf	
Actuator Strength	3 Kgf maximum	
Travel	0.25, 0.3 mm	
Packaging	Standard tape and reel packaging	
Operating Temperature Range	-40°C to +85°C	
Storage Temperature Range	-40°C to +85°C	

©2018 CTS[®] Corporation. Information/product(s) subject to change. No warranty that product(s) will meet the stated specifications for customer specific applications or test equipment. Visit www.ctscorp.com for list of applicable patent(s), more information, or to request a quote.



Mechanical Specifications

Figure 1–223HM... Surface Mount Gull Wing, Without Ground Terminal

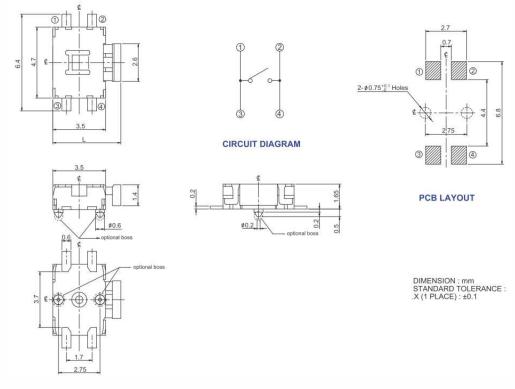
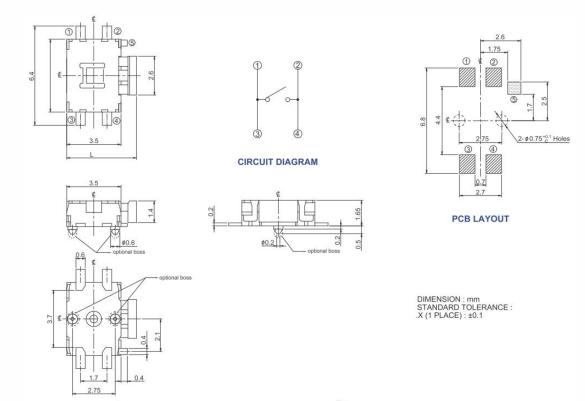


Figure 2 –223HM...G Surface Mount Gull Wing, With Ground Terminal



2018-06-20 Rev. A

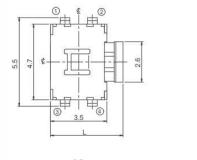
www.ctscorp.com

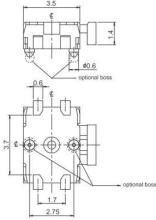
Page 3 of 5

©2018 CTS[®] Corporation. Information/product(s) subject to change. No warranty that product(s) will meet the stated specifications for customer specific applications or test equipment. Visit www.ctscorp.com for list of applicable patent(s), more information, or to request a quote.



Figure 3 –223HJ... Surface Mount J Bend, Without Ground Terminal

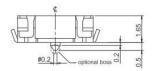




GIRCUIT DIAGRAM

2

1

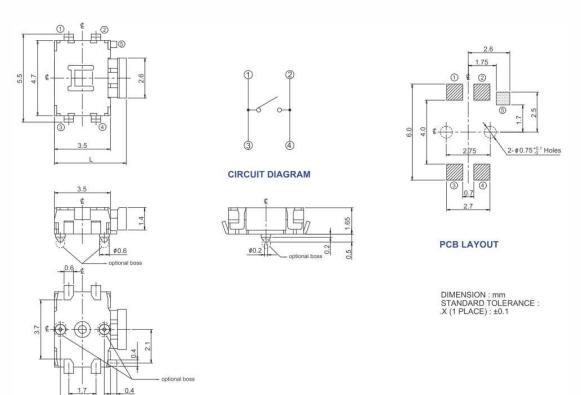


2-\$0.75^{+0.1} Holes

PCB LAYOUT

DIMENSION : mm STANDARD TOLERANCE : .X (1 PLACE) : ±0.1

Figure 4 –223HJ...G Surface Mount J Bend, With Ground Terminal



2018-06-20 Rev. A

1.7

www.ctscorp.com

Page 4 of 5

©2018 CTS[®] Corporation. Information/product(s) subject to change. No warranty that product(s) will meet the stated specifications for customer specific applications or test equipment. Visit www.ctscorp.com for list of applicable patent(s), more information, or to request a quote.

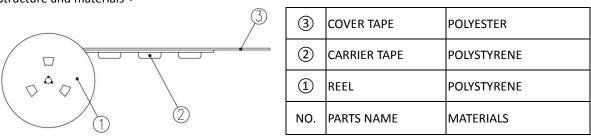


Packing: Tape and Reel

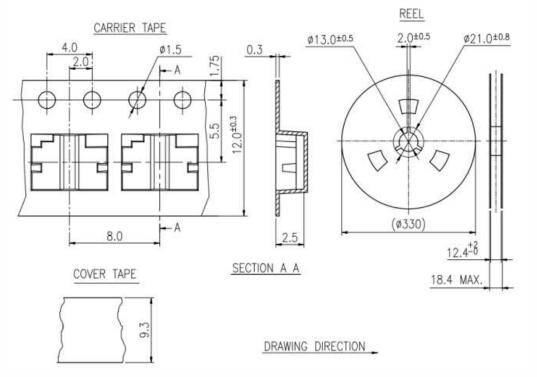
Surface Mount Gull Wing/J Bend

The packing specifications :

Structure and materials :



- 1. Packing quantity : 3,300 pcs/reel
- 2. More than 10 empty pockets should remain at each end of the carrier tape for each reel.
- 3. Shortage less than 10 pcs a reel is acceptable but no more than 3 consecutive empty pockets are allowed.
- 4. Stripping strength of cover tape is between 10 gf to 70 gf and stripping angle should be within 165°~180°.
- 5. The product in the pocket of carrier tape should be placed in a specified correct position.
- 6. Tape and reel per EIA-481
- 7. Dimensions :



www.ctscorp.com

Page 5 of 5

©2018 CTS® Corporation. Information/product(s) subject to change. No warranty that product(s) will meet the stated specifications for customer specific applications or test equipment. Visit www.ctscorp.com for list of applicable patent(s), more information, or to request a quote.