# imall

Chipsmall Limited consists of a professional team with an average of over 10 year of expertise in the distribution of electronic components. Based in Hongkong, we have already established firm and mutual-benefit business relationships with customers from, Europe, America and south Asia, supplying obsolete and hard-to-find components to meet their specific needs.

With the principle of "Quality Parts, Customers Priority, Honest Operation, and Considerate Service", our business mainly focus on the distribution of electronic components. Line cards we deal with include Microchip, ALPS, ROHM, Xilinx, Pulse, ON, Everlight and Freescale. Main products comprise IC, Modules, Potentiometer, IC Socket, Relay, Connector. Our parts cover such applications as commercial, industrial, and automotives areas.

We are looking forward to setting up business relationship with you and hope to provide you with the best service and solution. Let us make a better world for our industry!



# Contact us

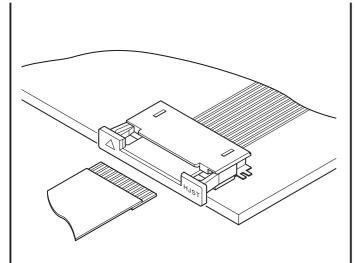
Tel: +86-755-8981 8866 Fax: +86-755-8427 6832 Email & Skype: info@chipsmall.com Web: www.chipsmall.com Address: A1208, Overseas Decoration Building, #122 Zhenhua RD., Futian, Shenzhen, China











This extremely small 0.5mm pitch connector with a height of only 2.0mm above the PCB surface allows interconnection in extremely small spaces and is an example of JST's leading edge technology.

- Zero insertion force mechanism
- Heat resisting design suitable for surface mounting
- In-line surface mount tails
- Two types of connections
- Embossed tape for automatic mounting

### Specifications -

- Current rating: 0.5A AC, DC
- Voltage rating: 50V AC, DC
- Temperature range: -25°C to +85°C (including temperature rise in applying electrical current)
- Contact resistance: Initial value/40m  $\Omega$  max.
  - After environmental testing/60m  $\Omega$  max.
- Insulation resistance: 800M  $\Omega$  min.
- Withstanding voltage: 200V AC/minute
  Applicable FFC and FPC: Conductor pitch/0.5mm
  Conductor width/0.35mm

Mating part thickness/0.3±0.03mm

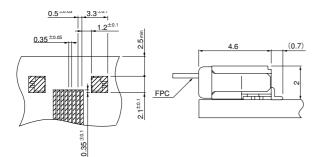
Note: FFC and FPC to be actually used should be checked for applicability. \* Compliant with RoHS.

- \* Refer to "General Instruction and Notice when using
- Terminals and Connectors" at the end of this catalog. \* Contact JST for details.

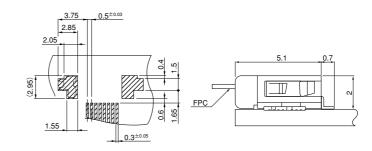
### Standards -

- Recognized E60389
- G: Certified LR20812

PC board layout (viewed from component side) and Assembly layout



#### Inner lock type

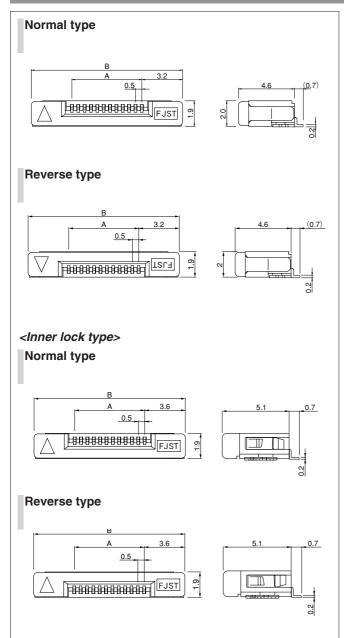


Note: 1. Tolerances are non-cumulative: ±0.03mm for all centers.

2. The dimensions above should serve as a guideline. Contact JST for details.

## **FLZ CONNECTOR**

#### Connector



Lead section	dimensions	of FFC and FPC	

Circuits	Model No.		Dimensions (mm)		Q'ty /
	Normal type	Reverse type	А	В	reel
6	06FLZ-SM2-TB	06FLZ-RSM2-TB	2.5	8.9	2,000
7	07FLZ-SM2-TB	07FLZ-RSM2-TB	3.0	9.4	2,000
8	08FLZ-SM2-TB	08FLZ-RSM2-TB	3.5	9.9	2,000
9	09FLZ-SM2-TB	09FLZ-RSM2-TB	4.0	10.4	2,000
10	10FLZ-SM2-TB	10FLZ-RSM2-TB	4.5	10.9	2,000
11	11FLZ-SM2-TB	11FLZ-RSM2-TB	5.0	11.4	2,000
12	12FLZ-SM2-TB	12FLZ-RSM2-TB	5.5	11.9	2,000
13	13FLZ-SM2-TB	13FLZ-RSM2-TB	6.0	12.4	2,000
14	14FLZ-SM2-TB	14FLZ-RSM2-TB	6.5	12.9	2,000
15	15FLZ-SM2-TB	15FLZ-RSM2-TB	7.0	13.4	2,00
16	16FLZ-SM2-TB	16FLZ-RSM2-TB	7.5	13.9	2,00
17	17FLZ-SM2-TB	17FLZ-RSM2-TB	8.0	14.4	2,00
18	18FLZ-SM2-TB	18FLZ-RSM2-TB	8.5	14.9	2,00
19	19FLZ-SM2-TB	19FLZ-RSM2-TB	9.0	15.4	2,00
20	20FLZ-SM2-TB	20FLZ-RSM2-TB	9.5	15.9	2,00
21	21FLZ-SM2-TB	21FLZ-RSM2-TB	10.0	16.4	2,00
22	22FLZ-SM2-TB	22FLZ-RSM2-TB	10.5	16.9	2,00
23	23FLZ-SM2-TB	23FLZ-RSM2-TB	11.0	17.4	2,00
24	24FLZ-SM2-TB	24FLZ-RSM2-TB	11.5	17.9	2,00
25	25FLZ-SM2-TB	25FLZ-RSM2-TB	12.0	18.4	2,00
26	26FLZ-SM2-TB	26FLZ-RSM2-TB	12.5	18.9	2,00
27	27FLZ-SM2-TB	27FLZ-RSM2-TB	13.0	19.4	2,000
28	28FLZ-SM2-TB	28FLZ-RSM2-TB	13.5	19.9	2,000
30	30FLZ-SM2-TB	30FLZ-RSM2-TB	14.5	20.9	2,000
33	33FLZ-SM2-TB	_	16.0	22.4	2,000

#### <Inner lock type>

Circuits	Model No.		Dimensions (mm)		Q'ty /
	Normal type	Reverse type	А	В	reel
13	_	13FLZ-RSM2-R-TB	6.0	13.1	2,000
30	30FLZ-SM2-R-TB	—	14.5	21.6	2,000
32	32FLZ-SM2-R-TB	32FLZ-RSM2-R-TB	15.5	22.6	2,000
34	34FLZ-SM2-R-TB	34FLZ-RSM2-R-TB	16.5	23.6	2,000
36	36FLZ-SM2-R-TB	36FLZ-RSM2-R-TB	17.5	24.6	2,000
40	40FLZ-SM2-R-TB	40FLZ-RSM2-R-TB	19.5	26.6	2,000
42	42FLZ-SM2-R-TB	_	20.5	27.6	2,000
45	45FLZ-SM2-R-TB	—	22.0	29.1	2,000
50	50FLZ-SM2-R-TB	_	24.5	31.6	2,000

Material and Finish

Contact: Phosphor bronze, copper-undercoated, tin-plated (reflow treatment) Slider housing: PA 6T, UL94V-0 (black) Housing: PA 6T, UL94V-0 Nomal type---gray Reverse type---natural Solder tab: Phosphor bronze, copper-undercoated, tin-plated (reflow treatment)

**RoHS compliance** This product displays (LF)(SN) on a label.

Note: The products listed above are supplied on embossed tape.

