imall

Chipsmall Limited consists of a professional team with an average of over 10 year of expertise in the distribution of electronic components. Based in Hongkong, we have already established firm and mutual-benefit business relationships with customers from, Europe, America and south Asia, supplying obsolete and hard-to-find components to meet their specific needs.

With the principle of "Quality Parts, Customers Priority, Honest Operation, and Considerate Service", our business mainly focus on the distribution of electronic components. Line cards we deal with include Microchip, ALPS, ROHM, Xilinx, Pulse, ON, Everlight and Freescale. Main products comprise IC, Modules, Potentiometer, IC Socket, Relay, Connector. Our parts cover such applications as commercial, industrial, and automotives areas.

We are looking forward to setting up business relationship with you and hope to provide you with the best service and solution. Let us make a better world for our industry!



Contact us

Tel: +86-755-8981 8866 Fax: +86-755-8427 6832 Email & Skype: info@chipsmall.com Web: www.chipsmall.com Address: A1208, Overseas Decoration Building, #122 Zhenhua RD., Futian, Shenzhen, China





Series 270 Data Sheet Rotary Potentiometer

Industrial 16mm Diameter Carbon Composition Rotary Potentiometer

Features

- Versatile Mounting Styles
 - Bushing
 - Twist or Bend Tab
 - Snap-in PC Bracket
 - PC Terminal
- Single, Tandem, or Concentric Units
- Power Switch Available
- Panel Seal Available
- Wide Resistance Range
- Low Noise
- RoHS compliant

Electrical and Mechanical Specifications

Resistance Range

500 ohms through 2 Megohms, linear 5K ohms through 200K ohms, audio

Resistance Tolerance ±30%, ±20%, ±10%

Power Rating

1/4 watts @ 55° C (Resistance up to 100K ohms) 1/5 watts @ 55° C (Resistance above 100K ohms)

Dielectric Strength

750 VAC for 1 minute

Maximum Operating Voltage 500 VDC

Insulation Resistance 100 Megohms minimum @ 250 VDC

Angle of Rotation

Total Rotation (Potentiometer and Switch) Without Switch: 300° With Switch: 315°

Effective Electrical Angle (Potentiometer) Without Switch: 300° With Switch: 290° Rotational Torque 36-360 gf-cm

Stop Strength 5.76 kgf-cm minimum

Push-Pull Strength of Shaft 10 kg for 10 seconds

Rotational life 10K cycles

Operating temperature -10°C to +70°C

Solder Heat Resistance 260°C for 5 seconds

Mounting Information

- Bushing
- Twist Tab
- Bend Tab
- Snap-in PC Bracket
- PC Terminal



Electrical and Mechanical Specifications

Shaft and Bushing Information

Metal Shaft and Bushing

Single or Dual Section Potentiometer with One Shaft

Shaft Diameter		Bushing Diameter		
inch	mm	inch	mm	
.125	3.20	1/4" – 32UNEF-2A	M7 X .75P	
.156	4.00	1/4" – 32UNEF-2A	M7 X .75P	
.187	4.70	3/8" – 32UNEF-2A	M7 X .75P	
.236	6.00	3/8" – 32UNEF-2A	M8 X .75P	
.250	6.35	3/8" – 32UNEF-2A	M9 X .75P	

Concentric Tandem Potentiometer with Two Shafts

Outer Shaft Diameter		Inner Shaft Diameter		Bushing Diameter	
inch	mm	inch	mm	inch	mm
.236	6.00	.156	4.0	3/8" – 32UNEF-2A	M8 X.75P
.250	6.35	.125	3.2	3/8" – 32UNEF-2A	M9 X.75P

Molded Shaft and Bushing

Single Section Potentiometer with One Shaft

Shaft Diameter		Bushing Diameter		
inch	mm	inch	mm	
.156	4.00	1/4" – 32UNEF-2A	M7 X .75P	
.187	4.70	3/8" – 32UNEF-2A	M7 X .75P	
.236	6.00	3/8" – 32UNEF-2A	M8 X .75P	
.250	6.35	3/8" – 32UNEF-2A	M9 X .75P	

Shaft with Twist Tab, Bend Tab, Snap-in PC Bracket, or PC Terminal

All metal or molded shaft diameters can be used except .187"(4.7mm), which can be used with snap-in PC bracket only.

Terminal Information

Standard:

- T: Solder lug formed 90° to the rear on single and multi-section.
- X: PC terminals standard .438" (11.1mm) from center line of control to PC board, straight terminals extend .156" (4.0mm) into PC board.
- U: PC terminals formed 90° forward toward mounting surface. Terminals extend .187" (4.7mm) beyond mounting surface.
- V: PC terminals formed 90° to the rear, away from panel mounting. Terminals extend .442" (11.2mm) from mounting surface.

Special:

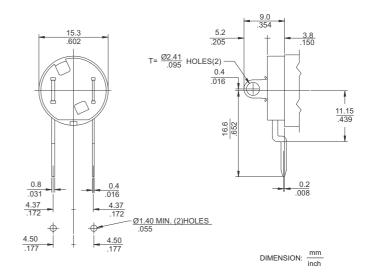
- T: Solder lug perpendicular to shaft. Or, solder lug formed 60° to the rear.
- W: Wire wrap terminals .156" (4.0mm) terminal extension beyond base, formed 60° to the rear.

Electrical and Mechanical Specifications

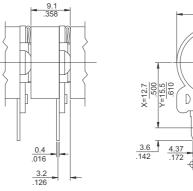
Optional Power Switches (All SPST)

SERIES	TYPE	ELECTRICAL RATING
057	Deterry	5A @ 20 VDC
	Rotary	3A @ 125 VAC
		(UL Recognized)

Switch Actuating Angle -25° Switch Actuating Torque - 2 to 10 in. oz. (144 to 720gf-cm)



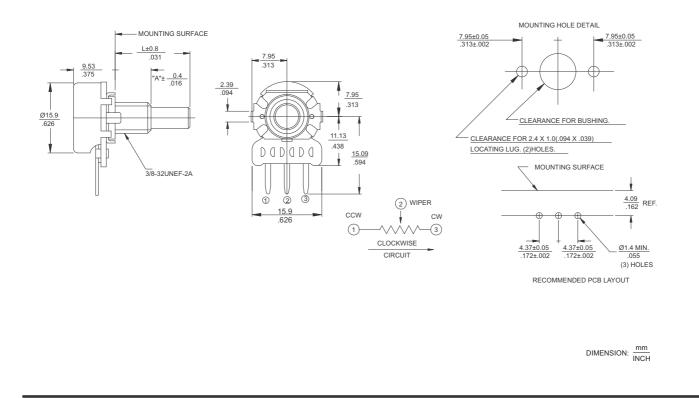
SERIES	ТҮРЕ	ELECTRICAL RATING
DEMI	Push On-Pull Off	3A @ 20 VDC
DEMI	Momentary Contact Push On	3A @ 20 VDC



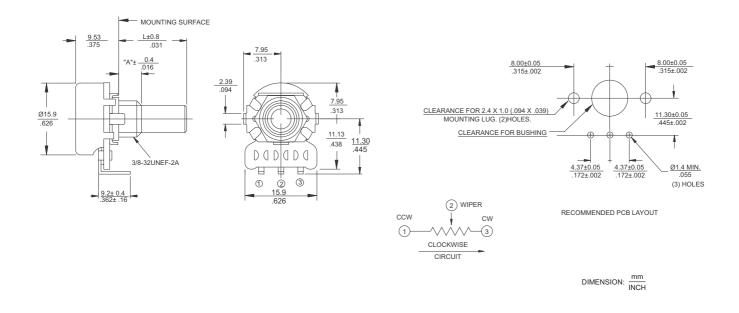
15.9 .626

DIMENSION: mm inch

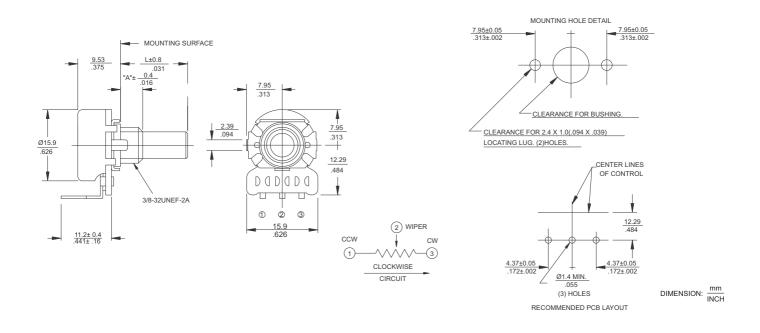
270X Metal Shaft, Bushing Mount, Printed Circuit "X" Type Terminals



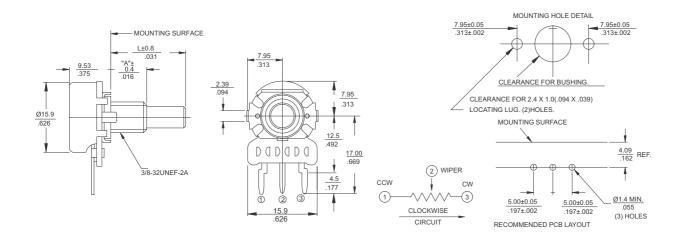
270U Metal Shaft, Bushing Mount, Printed Circuit "U" Type Terminals





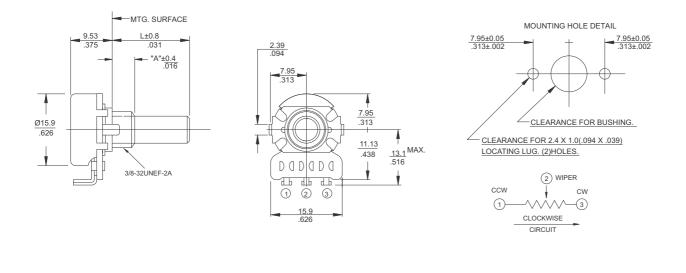


275X Metal Shaft, Bushing Mount, Printed Circuit "X" Type Terminals



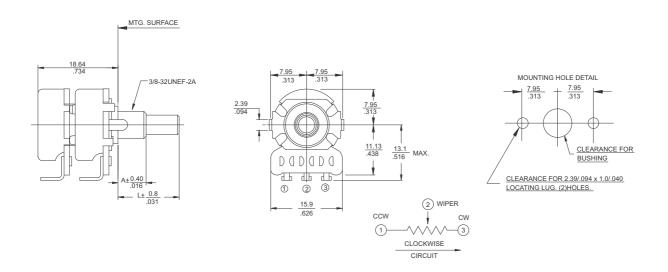
DIMENSION: $\frac{mm}{INCH}$

270T Metal Shaft, Bushing Mount, Solder Lug "T" Type Terminals



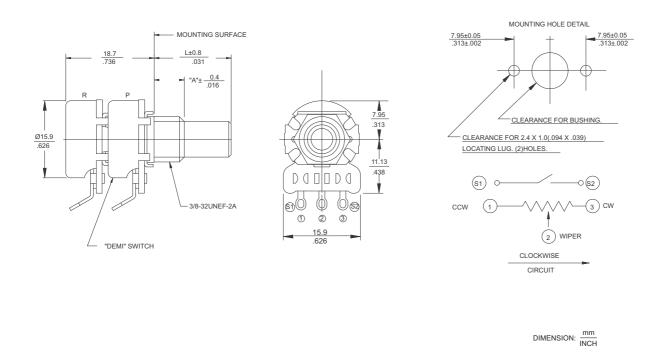
DIMENSION: $\frac{mm}{inch}$

270T-2 Dual Section, Metal Shaft, Bushing Mount, Solder Lug "T" Type Terminals

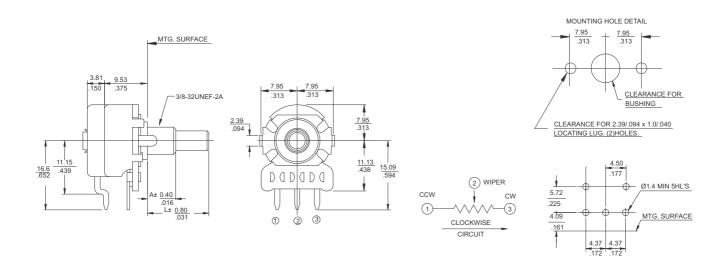


DIMENSION: mm

270T-DEMIT Metal Shaft, Bushing Mount, Solder Lug "T" Type Terminals, DEMI Switch.



270X-057X Metal Shaft, Bushing Mount, Printed Circuit "X" Type Terminals, Rotary 057 Switch



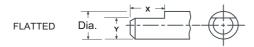
DIMENSION: mm INCH

Shaft Diameter and Trim

ROUND



Туре	Diameter	
A	.125" (3.18 mm)	
R	.156" (3.96 mm)	
G	.187" (4.75 mm)	
Х	.236" (6.00 mm)	
Р	.250" (6.35 mm)	



Туре	Diameter	Х	Y
В	.125" (3.18 mm)	.250" (6.35 mm)	.109" (2.77 mm)
D	.250" (6.35 mm)	.375" (9.52 mm)	.156" (3.96 mm)
Н	.187" (4.75 mm)	.250" (6.35 mm)	.156" (3.96 mm)
F	.156" (3.96 mm)	.250" (6.35 mm)	.109" (2.77 mm)
L	.236" (6.00 mm)	.472" (12.0mm)	.177" (4.50 mm)
V*	.187" (4.75 mm)	.313" (7.95 mm)	.156" (3.96 mm)
W**	.236" (6.00 mm)	.472" (12.0 mm)	.177" (4.50 mm)

*Molded Shaft, FMS .875" (22.2 mm), not available with switch **Molded Shaft, FMS .984" (25.0 mm), with rotary switch only

Туре	Diameter	х	Y
С	.125" (3.18 mm)	.047" (1.19 mm)	.039" (1.00 mm)
S	.156" (3.96 mm)	.047" (1.19 mm)	.039" (1.00 mm)
J	.187" (4.75 mm)	.047" (1.19 mm)	.039" (1.00 mm)
М	.236" (6.00 mm)	.047" (1.19 mm)	.039" (1.00 mm)
Е	.250" (6.35 mm)	.047" (1.19 mm)	.039" (1.00 mm)

SLOTTED

KNURLED & SLOTTED (Metal Shaft)

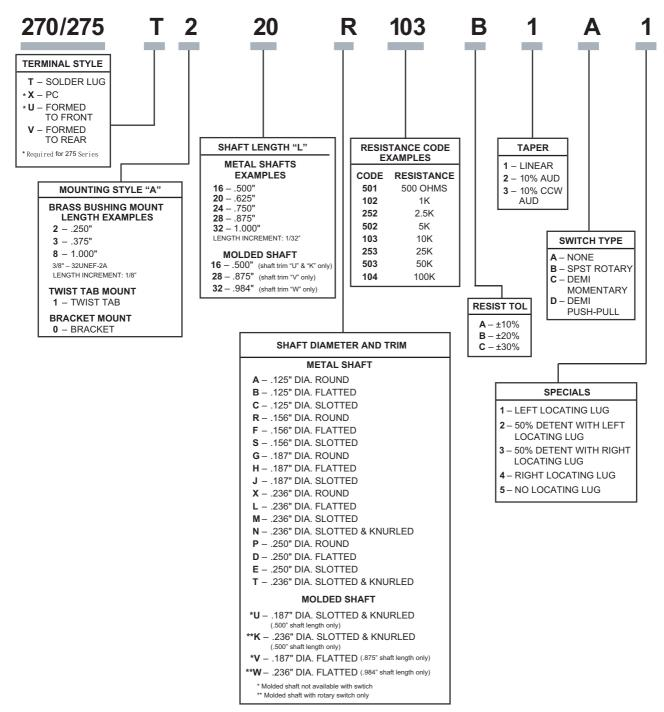
KNURLED & SLOTTED (Molded Shaft)

Туре	Diameter	х	Y	Z
Ν	.236" (6.00 mm)	.342" (8.70 mm)	.039" (1.00 mm)	18 Teeth
Т	.236" (6.00 mm)	.279" (7.10 mm)	.062" (1.57 mm)	24 Teeth

Туре	Diameter	х	Y	Z
U*	.187" (4.75 mm)	.062" (1.57 mm)	.046" (1.17 mm)	18 Teeth
K**	.236" (6.00 mm)	.200" (5.08 mm)	.046" (1.17 mm)	18 Teeth

*Molded Shaft, FMS .500" (12.7 mm), not available with switch **Molded Shaft, FMS .500" (12.7 mm), with rotary switch only

Ordering Information



Note :

Consult CTS for custom or not listed features including shaft, bushing, longer life cycles, solderable cover, anti-static design, etc.