imall

Chipsmall Limited consists of a professional team with an average of over 10 year of expertise in the distribution of electronic components. Based in Hongkong, we have already established firm and mutual-benefit business relationships with customers from, Europe, America and south Asia, supplying obsolete and hard-to-find components to meet their specific needs.

With the principle of "Quality Parts, Customers Priority, Honest Operation, and Considerate Service", our business mainly focus on the distribution of electronic components. Line cards we deal with include Microchip, ALPS, ROHM, Xilinx, Pulse, ON, Everlight and Freescale. Main products comprise IC, Modules, Potentiometer, IC Socket, Relay, Connector. Our parts cover such applications as commercial, industrial, and automotives areas.

We are looking forward to setting up business relationship with you and hope to provide you with the best service and solution. Let us make a better world for our industry!



Contact us

Tel: +86-755-8981 8866 Fax: +86-755-8427 6832 Email & Skype: info@chipsmall.com Web: www.chipsmall.com Address: A1208, Overseas Decoration Building, #122 Zhenhua RD., Futian, Shenzhen, China





DONGGUANG OPSCO OPTOELECTRONICS CO., LTD

Dongguang Factory : Side of fast in the east, Yucai Road, Dongshan Country, Qishi Town, Dongguan City. Dongguan Tel: (769)82632725 Dongguan Fax: (769)82632735

SK6812RG BW

SPEC IFIC A TIO N

INTEG RATED LIG HT SO URC E INTELLIG ENT CONTROLOF CHIP-ON-TOP SMD TYPE LED

Document No.: SPC/ SK6812RGBW-XX

Model No.: SK6812RGBW-XX

Description: 5.5x5.0x1.6mm Top SMD Type 0.25 Watt Power tegrated light source Intelligent control LED

Rev. No.: 01

Date: 2015-07-31

正式规格书







DONGGUANG OPSCO OPTOELECTRONICS CO., LTD

Dongguang Factory : Side of fast in the east, Yucai Road, Dongshan Country, Qishi Town, Dongguan City. Dongguan Tel: (769)82632725 Dongguan Fax: (769)82632735

INTEGRATED LIGHT SOURCE INTELLIGENT CONTROL

OF CHIP-ON-TOP SMD TYPE LED

Model: SK6812RGBW

1. Product Overview :

SK6812RGBW is a smart LED control circuit and light emitting circuit in one controlled LED source, which has the shape of a 5050 LED chip. Each lighting element is a pixel, and the intensities of the pixels are contained within the intelligent digital interface input. The output is driven by patented PWM technology, which effectively guarantees high consistency of the color of the pixels. The control circuit consists of a signal shaping amplification circuit, a built-in constant current circuit, and a high precision RC oscillator.

The data protocol being used is unipolar NRZ communication mode. The 32-bit data is transmitted from the controller to DIN of the first element, and if it is accepted it is extracted pixel to pixel. After an internal data latch, the remaining data is passed through the internal amplification circuit and sent out on the DO port to the remaining pixels. The pixel is reset after the end of DIN. Using automatic shaping forwarding technology makes the number of cascaded pixels without signal transmission only limited by signal transmission speed.

The LED has a low driving voltage (which allows for environmental protection and energy saving), high brightness, scattering angle, good consistency, low power, and long life. The control circuit is integrated in the LED above.

2. Main Application Field:

• Full color LED string light, LED full color module, LED super hard and soft lights, LED guardrail tube, LED appearance / scene lighting

• LED point light, LED pixel screen, LED shaped screen, a variety of electronic products, electrical equipment etc..

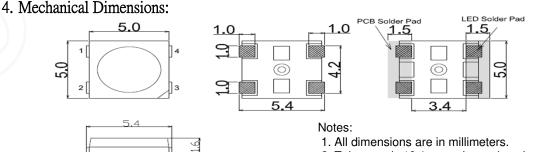
3. Description:

• Top SMD internal integrated high quality external control line serial cascade constant current IC;

• control circuit and the chip in SMD 5050 components, to form a complete control of pixel, color mixing uniformity and consistency;

•built-in data shaping circuit, a pixel signal is received after wave shaping and output waveform distortion will not guarantee a line;

- The built-in power on reset and reset circuit, the power does not work;
- •gray level adjusting circuit (256 level gray scale adjustable);
- red drive special treatment, color balance;
- Iine data transmission;
- plastic forward strengthening technology, the transmission distance between two points over 10M;
- •Using a typical data transmission frequency of 800 Kbps, when the refresh rate of 30 frames per sec

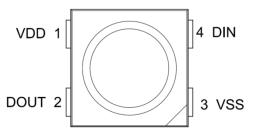


2. Tolerance is ±0.1mm unless otherwise noted Document No.: SPC / SK6812RGBW Rev. No.: 01

DONGGUANG OPSCO OPTOELECTRONICS CO., LTD

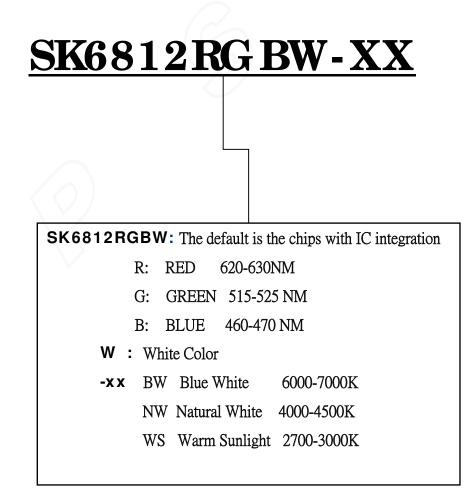
Dongguang Factory : Side of fast in the east, Yucai Road, Dongshan Country, Qishi Town, Dongguan City. Dongguan Tel: (769)82632725 Dongguan Fax: (769)82632735

5. PIN configuration



NO.	Symbol	Function description			
1	VDD	Power supply LED			
2	DOUT	Control data signal output			
3	VSS	Ground			
4	DIN	Control data signal input			

6. General Information



DONGGUANG OPSCO OPTOELECTRONICS CO., LTD

Dongguang Factory : Side of fast in the east, Yucai Road, Dongshan Country, Qishi Town, Dongguan City. Dongguan Tel: (769)82632725 Dongguan Fax: (769)82632735

Parameter	Symbol	Range	Unit
Power supply voltage	VDD	+3.5~+5.5	V
Logic input voltage	V _{IN}	-0.5~VDD+0.5	V
Working temperature	Topt	-40~+85	Ĉ
Storage temperature	Tstg	-50~+150	°C
ESD pressure	V_{ESD}	4K	V

8. The electrical parameters (unless otherwise specified, TA=-20 ~ +70 $^{\circ}$ C, VDD=4.5 ~ 5.5V, VSS=0V):

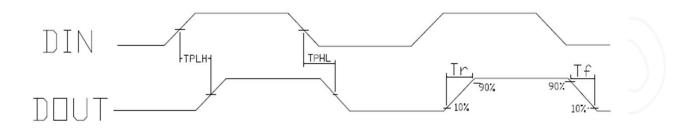
Parmeter	Symbol	Min	Typical	Max	Unit	Test conditions
The chip supply voltage	VDD		5.2		~	· · · ·
R/G/B port pressure	VDS,M AX			26	V	
DOUT drive	IDOH		49		mA	DOUT conect ground, the maximum drive current
capability	IDOL		-50	07	mA	DOUT conect +, the largest current
The signal	VIH	3.4	1	H	\vee	
input flip threshold	VIL			1.6	\vee	VDD=5.0V
The frequency of PWM	FPWM		1.2		KHZ	
Static power consumption	IDD		1		mA	

9. The dynamic parameters (Ta=25 °C):

Parameter	Symbol	Min	Typical	Max	Unit	Test conditions
The speed of data transmission	fDIN		800		KHZ	The duty ratio of 67% (data 1)
DOUT transmission	TPLH			500	ns	
delay	TPHL			500	ns	DIN→DOUT
IOUT Rise/Drop	Tr			40	ns	VDS=1.5
Time	Tf			80	ns	IOUT=9mA

DONGGUANG OPSCO OPTOELECTRONICS CO., LTD

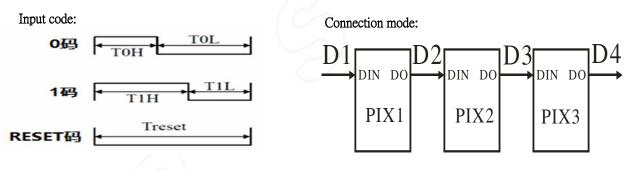
Dongguang Factory : Side of fast in the east, Yucai Road, Dongshan Country, Qishi Town, Dongguan City. Dongguan Tel: (769)82632725 Dongguan Fax: (769)82632735



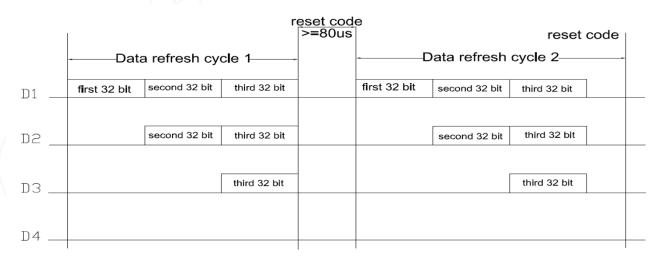
10. The data transmission time (TH+TL=1.25µs±600ns):

тон	0 code, high level time	0.3µs	$\pm 0.15 \mu s$
TOL	0 code, low level time	0.9µs	$\pm 0.15 \mu s$
тін	1 code, high level time	0.6µs	$\pm 0.15 \mu s$
TIL	1 code, low level time	0.6µs	$\pm 0.15 \mu s$
Trst	Reset code, low level time	80µs	

11. Timing waveform:



12. The method of data transmission:



Note: the D1 sends data for MCU, D2, D3, D4 for data forwarding automatic shaping cascade circuit.

DONGGUANG OPSCO OPTOELECTRONICS CO., LTD

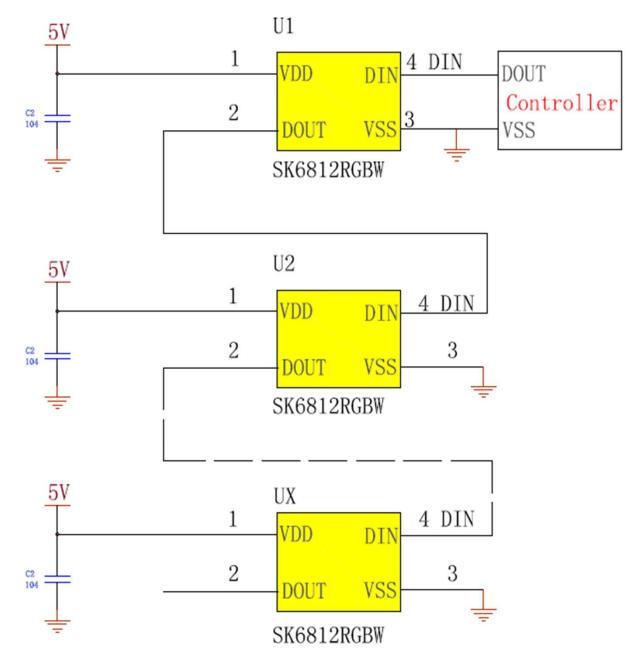
Dongguang Factory : Side of fast in the east, Yucai Road, Dongshan Country, Qishi Town, Dongguan City. Dongguan Tel: (769)82632725 Dongguan Fax: (769)82632735

13. The data structure of 32bit:

R7	R6	R5	R4	R3	R 2	R1	R0	G7	G6	G5	G4
G3	G2	G1	GO	B7	B6	B 5	B 4	B 3	B 2	B 1	B 0
W7	W6	W5	W4	W 3	W2	W1	W0				

Note: high starting, in order to send data (R7 - R6 -W0)

14. The typical application circuit:



DONGGUANG OPSCO OPTOELECTRONICS CO., LTD

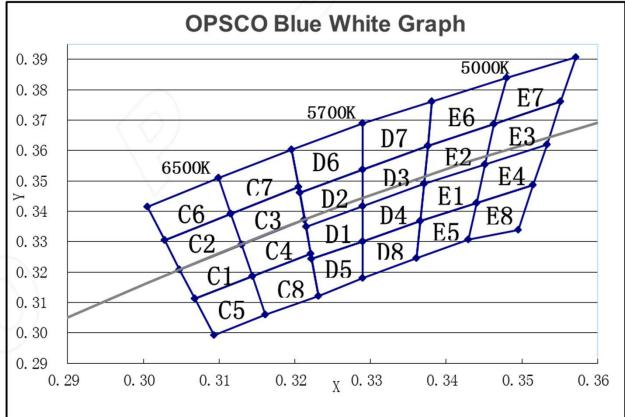
Dongguang Factory : Side of fast in the east, Yucai Road, Dongshan Country, Qishi Town, Dongguan City. Dongguan Tel: (769)82632725 Dongguan Fax: (769)82632735

15. White Color Temperature Ranks & CIE Color Rank (Refer to CIE 1931 chromaticity diagram)

С. А	Х	Y									
	0.3048	0.3207		0.3028	0.3304		0.3115	0.3391		0.3130	0.3290
C1	0.3130	0.3290	C2	0.3115	0.3391	C3	0.3205	0.3481	C4	0.3213	0.3373
01	0.3144	0.3186	02	0.3130	0.3290	03	0.3213	0.3373	04	0.3221	0.3261
	0.3068	0.3113		0.3048	0.3207		0.3130	0.3290		0.3144	0.3186
	0.3068	0.3113		0.3005	0.3415		0.3099	0.3509		0.3144	0.3186
C5	0.3144	0.3186	C6	0.3099	0.3509	C7	0.3196	0.3602	C8	0.3221	0.3261
05	0.3161	0.3059	00	0.3115	0.3391	07	0.3205	0.3481	00	0.3231	0.3120
	0.3093	0.2993		0.3028	0.3304		0.3115	0.3391		0.3161	0.3059
	0.3215	0.3350		0.3207	0.3462		0.3290	0.3538		0.3290	0.3417
D1	0.3290	0.3417	D2	0.3290	0.3538	D3	0.3376	0.3616	D4	0.3371	0.3490
DI	0.3290	0.3300	DZ	0.3290	0.3417	03	0.3371	0.3490		0.3366	0.3369
	0.3222	0.3243		0.3215	0.3350		0.3290	0.3417		0.3290	0.3300
	0.3222	0.3243		0.3196	0.3602		0.3290	0.3690	D8	0.3290	0.3300
D5	0.3290	0.3300	D6	0.3290	0.3690	D7	0.3381	0.3762		0.3366	0.3369
05	0.3290	0.3180	DO	0.3290	0.3538	07	0.3376	0.3616		0.3361	0.3245
	0.3231	0.3120		0.3207	0.3462		0.3290	0.3538		0.3290	0.3180
	0.3371	0.3490		0.3376	0.3616		0.3463	0.3687		0.3451	0.3554
E1	0.3451	0.3554	E2	0.3463	0.3687	E3	0.3551	0.3760	E4	0.3533	0.3620
	0.3440	0.3427	LZ	0.3451	0.3554	LJ	0.3533	0.3620	L4	0.3515	0.3487
	0.3366	0.3369		0.3371	0.3490		0.3451	0.3554		0.3440	0.3427
	0.3366	0.3369		0.3381	0.3762		0.3480	0.3840		0.3440	0.3428
E5	0.3440	0.3428	E6	0.3480	0.3840	E7	0.3571	0.3907	E8	0.3515	0.3487
LJ	0.3429	0.3307	⊏0	0.3463	0.3687		0.3551	0.3760	L0	0.3495	0.3339
	0.3361	0.3245		0.3376	0.3616		0.3463	0.3687		0.3429	0.3307

CIE chromaticity coordinates (ANSI Cool White)

ANSI Blue White Color bin structures



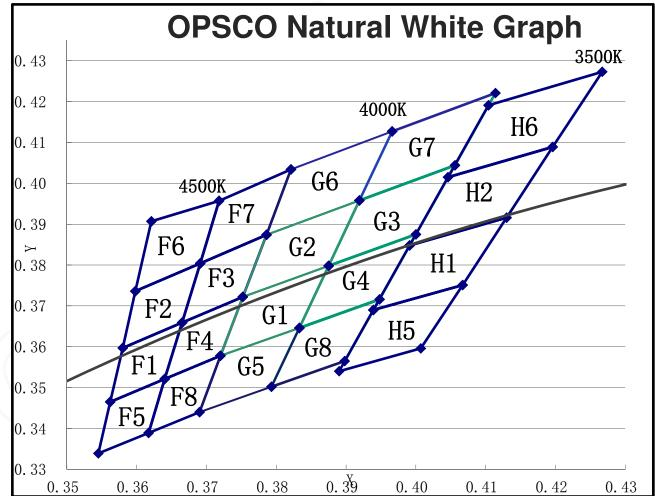
DONGGUANG OPSCO OPTOELECTRONICS CO., LTD

Dongguang Factory : Side of fast in the east, Yucai Road, Dongshan Country, Qishi Town, Dongguan City. Dongguan Tel: (769)82632725 Dongguan Fax: (769)82632735

С. А	Х	Y	С. А	Х	Y	С. А	Х	Y	С. А	Х	Y
	0.3530	0.3597		0.3548	0.3736		0.3641	0.3804		0.3615	0.3659
F1	0.3615	0.3659	F2	0.3641	0.3804	F3	0.3736	0.3874	F4	0.3702	0.3722
1 1	0.3590	0.3521	12	0.3615	0.3659	15	0.3702	0.3722	14	0.3670	0.3578
	0.3512	0.3465		0.3530	0.3597		0.3615	0.3659		0.3590	0.3521
	0.3512	0.3465		0.3571	0.3907		0.3668	0.3957		0.359	0.3521
F5	0.359	0.3521	F6	0.3668	0.3957	F7	0.3771	0.4034	F8	0.367	0.3578
15	0.3567	0.3389	10	0.3641	0.3804	17	0.3736	0.3874	10	0.364	0.344
	0.3495	0.3339		0.3548	0.3548 0.3736		0.3641	0.3804		0.3567	0.3389
	0.367	0.3578		0.3702	0.3722		0.3825	0.3798		0.3783	0.3646
G1	0.3702	0.3722	G2	0.3736	0.3874	G3	0.3869	0.3958	G4	0.3825	0.3798
GI	0.3825	0.3798	02	0.3869	0.3958		0.4006	0.4044		0.395	0.3875
	0.3783	0.3646		0.3825	0.3798		0.395	0.3875		0.3898	0.3716
	0.367	0.3578		0.3771	0.4034		0.3916	0.4127		0.3783	0.3646
G5	0.3783	0.3646	G6	0.3916	0.4127	G7	0.4064	0.4221	G8	0.3898	0.3716
as	0.3743	0.3502	au	0.3869	0.3958	G/	0.4006	0.4044	GO	0.3848	0.3565
	0.364	0.344		0.3736	0.3874		0.3869	0.3958		0.3743	0.3502
	0.4054	0.4191		0.3941	0.3848		0.3889	0.369		0.3889	0.369
H6	0.4217	0.4273	H2	0.3996	0.4015	H1	0.3941	0.3848	H5	0.4017	0.3751
110	0.4146	0.4089		0.4146	0.4089	111	0.408	0.3916	пр	0.3957	0.3596
	0.3996	0.4015		0.408	0.3916		0.4017	0.3751		0.384	0.354

CIE chromaticity coordinates (ANSI Natural white)

ANSI Natural White Color bin structures



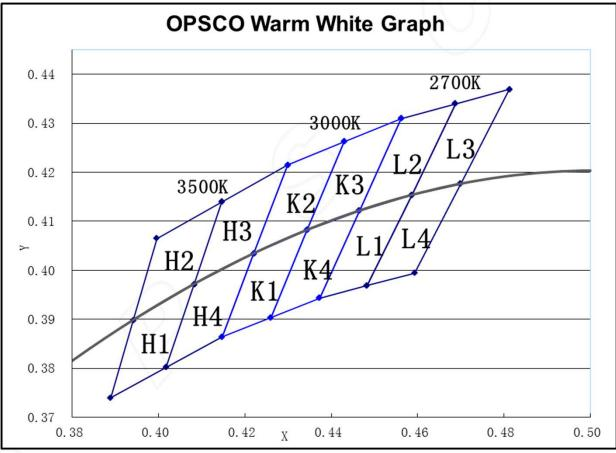
DONGGUANG OPSCO OPTOELECTRONICS CO., LTD

Dongguang Factory : Side of fast in the east, Yucai Road, Dongshan Country, Qishi Town, Dongguan City. Dongguan Tel: (769)82632725 Dongguan Fax: (769)82632735

	=		-		-						
С. А	Х	Y	C. A	Х	Y	С. А	Х	Y	С. А	Х	Y
	0.4082	0.3922		0.4146	0.4089		0.4299	0.4165		0.4221	0.3984
111	0.3941	0.3848	H2	0.3996	0.4015	H3	0.4146	0.4089	H4	0.4082	0.3922
H1	0.3889	0.3690	ΠZ	0.3941	0.3848	15	0.4082	0.3922	114	0.4017	0.3752
	0.4017	0.3752		0.4082	0.4082 0.3922		0.4221	0.3984		0.4147	0.3814
	0.4344	0.4032		0.4430	0.4212	K3	0.4562	0.4260		0.4465	0.4071
K1	0.4221	0.3984	K2	0.4299	0.4165		0.4430	0.4212	K4	0.4344	0.4032
K1	0.4147	0.3814	112	0.4221	0.3984		0.4344	0.4032		0.4260	0.3853
	0.4260	0.3853		0.4344	0.4032		0.4465	0.4071		0.4373	0.3893
	0.4586	0.4103		0.4687	0.4289		0.4813	0.4319		0.4700	0.4126
L1	0.4465	0.4071	L2	0.4562	0.4260	L3	0.4687	0.4289	L4	0.4586	0.4103
LI	0.4373	0.3893		0.4465	0.4071	20	0.4586	0.4103	LT	0.4483	0.3918
	0.4483	0.3918		0.4586	0.4103		0.4700	0.4126		0.4593	0.3944

CIE chromaticity coordinates (ANSI Warm White)

ANSI Warm White Color bin structures

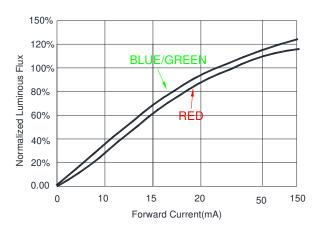


DONGGUANG OPSCO OPTOELECTRONICS CO., LTD

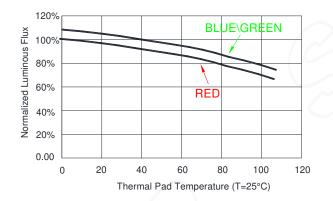
Dongguang Factory : Side of fast in the east, Yucai Road, Dongshan Country, Qishi Town, Dongguan City. Dongguan Tel: (769)82632725 Dongguan Fax: (769)82632735

16. Standard LED Performance Graph:

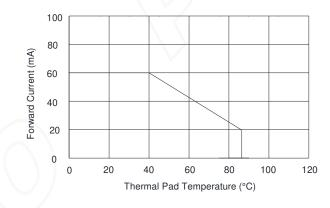
Typical Relative Luminous Flux vs. Forward Current

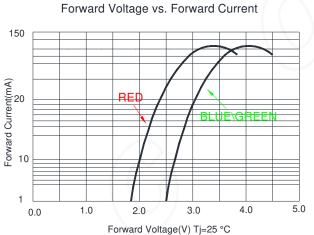


Thermal Pad Temperature vs. Relative Light Output

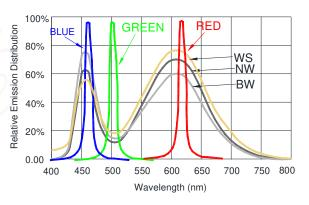


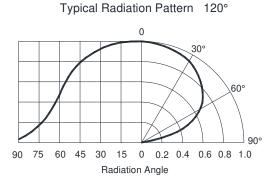
Thermal Pad Temperature vs. Forward Current





Wavelength Characteristics

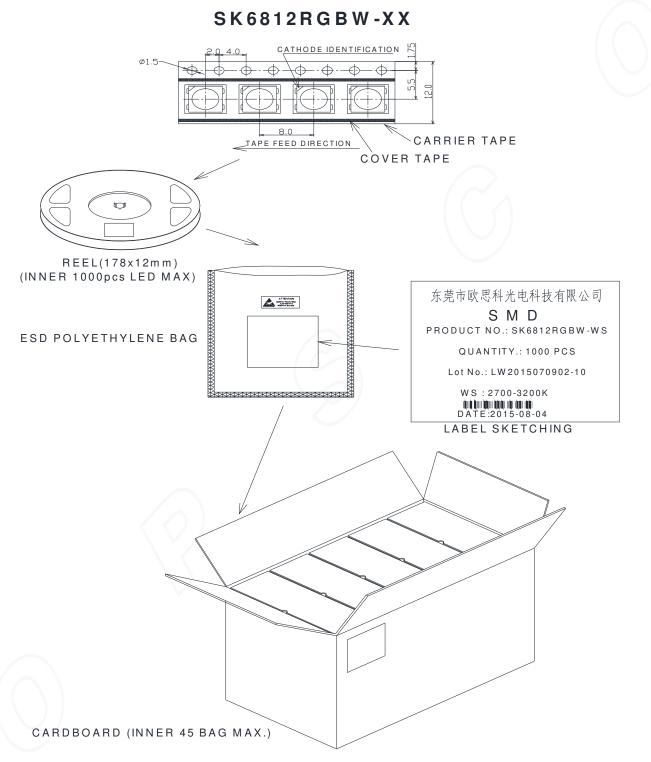




DONGGUANG OPSCO OPTOELECTRONICS CO., LTD

Dongguang Factory : Side of fast in the east, Yucai Road, Dongshan Country, Qishi Town, Dongguan City. Dongguan Tel: (769)82632725 Dongguan Fax: (769)82632735

17. Packaging Standard:



The reel pack is applied in SMD LED. The LEDs are packed in cardboard boxes after packaging in normal or antielectrostatic bags. cardboard boxes will be used to protect the LEDs from mechanical shocks during transportation. The boxes are not water resistant and therefore must be kept away from water and moisture.

DONGGUANG OPSCO OPTOELECTRONICS CO., LTD

Dongguang Factory : Side of fast in the east, Yucai Road, Dongshan Country, Qishi Town, Dongguan City. Dongguan Tel: (769)82632725 Dongguan Fax: (769)82632735

TO P SMD LED Application Notes

1. Features

The Purposes of making OPSCO's customers and users to have a clear understanding on the ways how to

use the LED.

2. Description

Generally. The LED can be used the same way as other general purposed semiconductors. When using

OPSCO's TOP SMD LED, the following precautions must be taken to protect the LED.

3. Cautions

3.1. Dust & Cleaning

This emitter has a silicone surface, There are many benefits to the silicone surface in terms of optical properties and improved reliability. However, silicone is a softer material and prone to attract dust. While a minimal amount of dust and debris on the LED will not cause significant reduction in illumination, steps should be taken to keep the emitter free of dust.

These include keeping the LEDs in the manufacturer's package prior to assembly and storing assemblies in an enclosed area after installing the emitters.

- Surface condition of this device may change when organic solvents such as trichloroethylene or acetone were applied.
- Avoid using organic solvent, it is recommended that isopropyl be used as a solvent for cleaning the LEDs. When using other solvents, it should be confirmed beforehand whether the solvents will dissolve the package and the resin of not.
- Do not clean the LEDs by the ultrasonic. When it is absolutely necessary, the influence as ultrasonic cleaning on the LEDs depends on factors such as ultrasonic power. Baking time and assembled condition. Before cleaning, a pre-test should be done to confirm whether any damage to the LEDs will occur.

3.2. Moisture Proof Package

In order to avoid the absorption of moisture during transportation and storage, LED are packed in the aluminum envelop, A desiccant is included in the aluminum envelop as it absorbs moisture. When moisture is absorbed into the AMT package it may vaporize and expand during soldering. There is a possibility that this can cause exfoliation of the contacts and damage to the optical characteristics of the LEDs. For this reason, the moisture proof package is used to keep moisture to a minimum in the package.

3.3. Storage

In order to avoid the absorption of moisture, It is recommended to store SMD LED (in bulk or taped) in the dry box (or the desiccator) with a desiccant, Otherwise to store them in the following environment as recommended.

a. Temperature: 5°C~30°C

b. Humidity: 60% RH Max

It is recommended to solder the LED as soon as possible after unpacking the aluminum envelop, But in case that the LED have to be left unused after unpacking envelop again is requested.

The LED should be soldering within 1 hours after opening the package.

If baking is required, A baking treatment should be performed as follows:

70℃±5℃ for more than 24 hours.

DONGGUANG OPSCO OPTOELECTRONICS CO., LTD

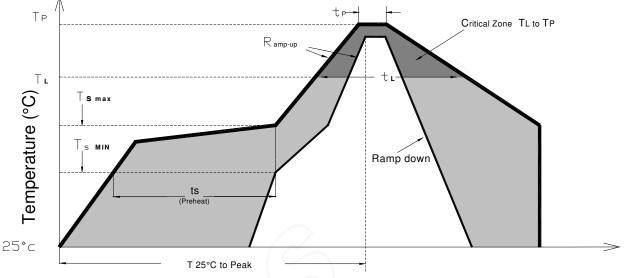
Dongguang Factory : Side of fast in the east, Yucai Road, Dongshan Country, Qishi Town, Dongguan City. Dongguan Tel: (769)82632725 Dongguan Fax: (769)82632735

3.4. Reflow Soldering Characteristics

In testing, OPSCO has found S50 LEDs to be compatible with JEDEC J-STD-020C, using the parameters listed below. As a general guideline OPSCO recommends that users follow the recommended soldering profile provided by the manufacturer of solder paste used.

Note that this general guideline is offered as a starting point and may require adjustment for certain PCB designs and

Configurations of reflow soldering equipment.



-			
- L.	in	ne	סנ
- 14			-0

Pro file Fe a ture	Lead-Based Solder	Lead-Free Solder
Average Ramp-Up Rate (Ts $_{max}$ to Tp)	3°C/second max.	3°C/second max.
Pre heat: Temperature Min (Ts _{min})	100°C	150°C
Preheat: Temperature Min (Ts _{max})	150°C	200°C
Preheat: Time (ts $_{\min to}$ ts $_{\max}$)	60-120 seconds	60-180 seconds
Time Maintained Above: Temperature (T_i)	183 °C	217 °C
Time Maintained Above: Time (t_I)	60-150 seconds	60-150 seconds
Pe a k/C la ssific a tion Te m p e ra ture (T_p)	215 °C	255 °C
Time Within 5°C of Actual Peak Temperature (tp)	<10 seconds	<10 seconds
Ramp-Down Rate	6°C/second max.	6°C/second max.
Time 25 °C to Peak Temperature	<6 minutes max.	<6 minutes max.

Note: All temperatures refer to topside of the package, measured on the package body surface.

DONGGUANG OPSCO OPTOELECTRONICS CO., LTD

Dongguang Factory : Side of fast in the east, Yucai Road, Dongshan Country, Qishi Town, Dongguan City. Dongguan Tel: (769)82632725 Dongguan Fax: (769)82632735

3.5 Heat Generation:

Thermal design of the end product is of paramount importance. Please consider the heat generation of the LED when making the system design. The coefficient of temperature increase per input electric power is affected by the thermal resistance of the circuit board and density of LED placement on the board, as well as components. It is necessary to avoid in tense heat generation and operate within the maximum rating given in this specification. The operating current should be decided after considering the ambient maximum temperature of LEDs

3.6 Electrostatic Discharge & Surge Current :

Electrostatic discharge (ESD) or surge current (EOS) may damage LED.

Precautions such as ESD wrist strap, ESD shoe strap or antistatic gloves must be worn whenever handling of LED.

All devices, equipment and machinery must be properly grounded.

It is recommended to perform electrical test to screen out ESD failures at final inspection.

It is important to eliminate the possibility of surge current during circuitry design.

3.7 Moisture Proof Package

Cannot take any responsibility for any trouble that are caused by using the LEDs at conditions exceeding our specifications.

The LED light output is strong enough to injure human eyes. Precautions must be taken to prevent looking directly at the LEDs with unaided eyes for more than a few seconds.

The formal specification must be exchanged and signed by both parties before large volume purchase begins. The appearance and specifications of the product may be modified for improvement without notice.

DONGGUANG OPSCO OPTOELECTRONICS CO., LTD

Dongguang Factory : Side of fast in the east, Yucai Road, Dongshan Country, Qishi Town, Dongguan City. Dongguan Tel: (769)82632725 Dongguan Fax: (769)82632735

Change History

FCN No.	Date	Rev. No.	Changes/Reason of changes	
	2015-07-31	01	Initial Document	
	+			
	+ +			
			\frown	
			\frown	
	(\mathcal{O})			
	V			

Items	Signatures	Date
Prepared by	Kevin Zhu	2015-07-31
Checked by		
Approved by		
FCN#		