

Chipsmall Limited consists of a professional team with an average of over 10 year of expertise in the distribution of electronic components. Based in Hongkong, we have already established firm and mutual-benefit business relationships with customers from, Europe, America and south Asia, supplying obsolete and hard-to-find components to meet their specific needs.

With the principle of "Quality Parts, Customers Priority, Honest Operation, and Considerate Service", our business mainly focus on the distribution of electronic components. Line cards we deal with include Microchip, ALPS, ROHM, Xilinx, Pulse, ON, Everlight and Freescale. Main products comprise IC, Modules, Potentiometer, IC Socket, Relay, Connector. Our parts cover such applications as commercial, industrial, and automotives areas.

We are looking forward to setting up business relationship with you and hope to provide you with the best service and solution. Let us make a better world for our industry!



Contact us

Tel: +86-755-8981 8866 Fax: +86-755-8427 6832

Email & Skype: info@chipsmall.com Web: www.chipsmall.com

Address: A1208, Overseas Decoration Building, #122 Zhenhua RD., Futian, Shenzhen, China









Please be informed that the data shown in this PDF Document is generated from our Online Catalog. Please find the complete data in the user's documentation. Our General Terms of Use for Downloads are valid (http://phoenixcontact.com/download)



The figure shows the PT-IQ-1x2-24DC-PT version

Surge protection, consisting of protective plug and base element, with integrated multi-stage status indicator on the module for two signal wires with common reference potential. Indirect grounding via gas-filled surge arrester.





Key commercial data

Packing unit	1 pc
Custom tariff number	85363030
Country of origin	Germany

Technical data

Dimensions

Height	109.3 mm
Width	17.7 mm
Depth	77.5 mm
Horizontal pitch	1 Div.

Ambient conditions

Ambient temperature (operation)	-40 °C 70 °C
Ambient temperature (storage/transport)	-40 °C 85 °C
Degree of protection	IP20

General

Housing material	PA 6.6
Inflammability class according to UL 94	V0
Color	black
Туре	DIN rail module, two-section, divisible



Line-Line & Line-Signal Ground/Shield & optional Signal Ground/Shield-

Surge protection device - PT-IQ-2X1+F-48DC-PT - 2801250

Technical data

General

Direction of action	Earth Ground
Protective circuit	
IEC test classification	C1
	C2
	C3
	D1
Nominal voltage U _N	48 V DC
Maximum continuous operating voltage U _C	53 V DC
	37 V AC
Nominal current I _N	300 mA (up to 70°C)
Operating effective current I _C at U _C	≤ 6 µA (per path)
Residual current I _{PE}	≤ 1 µA
Nominal discharge current I _n (8/20) μs (Core-Earth)	10 kA
Impulse discharge current (10/350)#µs, peak value I _{imp}	2.5 kA
Voltage protection level U _P (Core-Earth)	≤ 750 V (C1 - 1 kV/500 A)
	≤ 950 V (C2 - 10 kV / 5 kA)
	≤ 850 V (C3 - 25 A)
Voltage protection level U _P (Core-GND)	≤ 105 V (C1 - 1 kV/500 A)
	≤ 160 V (C2 - 10 kV / 5 kA)
	≤ 90 V (C3 - 25 A)
Voltage protection level U _P static (core-ground)	≤ 200 V (C2 - 10 kV / 5 kA)
Response time tA (Core-Earth)	≤ 1 ns
	≤ 100 ns
Input attenuation aE, asym.	typ. 0.3 dB (≤ 530 kHz/150 Ω)
Cut-off frequency fg (3 dB), asym. (GND) in 150 Ohm system	typ. 1.9 MHz
Capacity (Core-GND)	typ. 1.5 nF
Resistance in series	1.2 Ω ±5 %
Surge protection fault message	Optical, multi-stage
Surge carrying capacity in acc. with IEC 61643-21 (Core-Earth)	C1 (1 kV / 500 A)
	C2 - 10 kA
	D1 - 2,5 kA
	C3 - 25 A
Surge carrying capacity in acc. with IEC 61643-21 (Core-GND)	C2 - 10 kA
	C3 - 25 A
Pulse reset time tr in acc. with IEC 61643-21 (Core-Earth)	≤ 250 ms
Pulse reset time tr in acc. with IEC 61643-21 (Core-GND)	≤ 1500 ms

09/10/2014 Page 2 / 5



Technical data

Protective circuit

Overload failure mode as per IEC 61643-21 (plug)	Mode 2
Overload failure mode as per IEC 61643-21 (GND-Ground base element)	Mode 2

Connection data

Connection method	Push-in connection
Connection type IN	Push-in connection
Connection type OUT	Push-in connection
Stripping length	10 mm
Conductor cross section stranded min.	0.2 mm²
Conductor cross section stranded max.	2.5 mm ²
Conductor cross section solid min.	0.2 mm ²
Conductor cross section solid max.	4 mm²
Conductor cross section AWG/kcmil min.	24
Conductor cross section AWG/kcmil max	12

Connection, equipotential bonding

Connection method	NS 35 DIN rail or connection terminal block

Classifications

eCl@ss

eCl@ss 4.0	27140201
eCl@ss 4.1	27130801
eCl@ss 5.0	27130801
eCl@ss 5.1	27130801
eCl@ss 6.0	27130807
eCl@ss 7.0	27130807
eCl@ss 8.0	27130807

ETIM

ETIM 3.0	EC000943
ETIM 4.0	EC000943
ETIM 5.0	EC000943

UNSPSC

UNSPSC 6.01	30212010
UNSPSC 7.0901	39121610
UNSPSC 11	39121610
UNSPSC 12.01	39121610



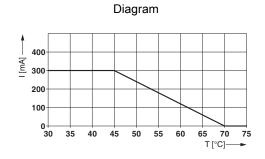
Classifications

UNSPSC

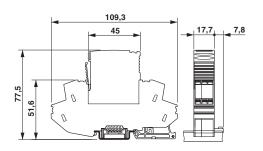
UNSPSC 13.2	39121620
Approvals	
Approvals	
Approvals	
UL Listed	
Ex Approvals	
Approvals submitted	
Approval details	

Drawings

UL Listed 🕦

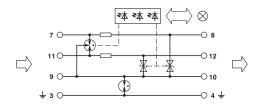


Dimensioned drawing





Circuit diagram



Phoenix Contact 2014 © - all rights reserved http://www.phoenixcontact.com