

Chipsmall Limited consists of a professional team with an average of over 10 year of expertise in the distribution of electronic components. Based in Hongkong, we have already established firm and mutual-benefit business relationships with customers from, Europe, America and south Asia, supplying obsolete and hard-to-find components to meet their specific needs.

With the principle of "Quality Parts, Customers Priority, Honest Operation, and Considerate Service", our business mainly focus on the distribution of electronic components. Line cards we deal with include Microchip, ALPS, ROHM, Xilinx, Pulse, ON, Everlight and Freescale. Main products comprise IC, Modules, Potentiometer, IC Socket, Relay, Connector. Our parts cover such applications as commercial, industrial, and automotives areas.

We are looking forward to setting up business relationship with you and hope to provide you with the best service and solution. Let us make a better world for our industry!



Contact us

Tel: +86-755-8981 8866 Fax: +86-755-8427 6832

Email & Skype: info@chipsmall.com Web: www.chipsmall.com

Address: A1208, Overseas Decoration Building, #122 Zhenhua RD., Futian, Shenzhen, China









Product Brief

Stacks

We are the experts in power systems

To shorten customers time to market, we provide reliable and highest quality stacks and assemblies offering optimized thermal management. These advanced systems provide design support and help to optimize system costs.

The PrimeSTACK™ family is a complete switch solution for power electronic circuits, also containing all necessary components for current, voltage and temperature measurements.


Control electronics and the power connections are fully separated from each other by "reinforced isolation". With several superior monitor functions, PrimeSTACK™ offers a self-protecting switch function and enables designers to quickly and easily develop highly efficient and safe inverters. The product scope covers current ratings from 300 A up to 1800 A at 1200 V or 1700 V.

The ModSTACK™ family includes our IGBT modules with IGBT drivers to achieve current ratings from 800 A up to 3000 A at line supply up to 690 VAC. Appropriate interfaces and thermal management are included. Standard inverter topologies, such as half-bridge or 3-phase bridge, are available, as are various converter topologies.

Product Range

- > PrimeSTACK™: 200 kW 900 kW
- > ModSTACK[™] HD: 600 kW 8 MW
- > ModSTACK™ C: 600 kW 1.2 MW
- > ModSTACK™ 3: 800 kW 3.0 MW ¹⁾
- > ModSTACK[™] HD: 500 kW 8.0 MW ¹⁾

1) by paralleling



Key features

- > Short time to market and reduced system costs due to "ready-to-use" power section
- > Flexible system for power solutions due to modular approach
- Modular stack design for industrial approved cabinets
- > Power range up to 8 MW in parallel operation mode
- > Easy paralleling
- Optimized integrated thermal management
- > Low inductance IGBT stack design

Applications

- > Industrial drives and elevators
- > Renewable energy
- > Distributed power generation systems
- **>** UPS
- Traction
- Energy treatment and HVDC conversion
- › Galvanic, electrolysis
- > Electroplating
- > Pulsed power
- > Asynchronous power links









PrimeSTACK™

The primary IGBT stack for your system







ModSTACK™ case size	C3	C4	CF (3 x C4)	
Width x depth x height [mm] including heat sink, but excluding optional parts like capacitor box	216 x 280 x 167	216 x 360 x 167	645 x 438 x 167	

General features

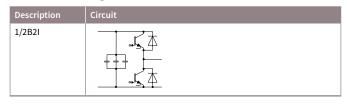
- > Available with 1200 V & 1700 V IGBT
- > Based on 62 mm modules
- > Various standard heat sinks with forced air- or liquid cooling
- > EiceDRIVER™ inside
- > Reinforced isolation according to EN50178
- > Optional DC link voltage monitoring
- > Temperature sense
- > Current sense of every output leg
- > Analog output of all sensor signals
- > Optional with capacitor box

ModSTACK™ C

$1700 V_{CES}, V_{AC} = 690 V_{RMS}$												
		1) rms [A]	f _{swmax} [kHz]	V _{DC max} [V]	Cooling	Topology	Voltage sensor	Current sensor	Temperature sensor	DC link Capacitor	Housing ³⁾	Driver signal
	2LS20017E42W	1520	4	1216	liquid	1/2B2I		x	х		MS C2 (205 x 399 x 118)	electrical

- 1) simulated at 3kHz, all other parameters refer to datasheet conditions
 3) Width x depth x height [mm] including heatsink, but excluding optional parts like DC link capacitor box

Available configurations



ModSTACK™ 3 and ModSTACK™ HD

A cost-effective approach for megawatt control



ModSTACK [™] case size	ModST	ModSTACK™ 3		
Width x depth x height [mm]	1090 x 596 x 345			
Topology	B6I			
Cooling	forced air	liquid		
Max. current [A _{RMS}] ¹⁾	816	1120		
Approximate maximum power $^{2)}$ with $cos(\phi) = 0.85$	840 kVA 710 kW	1290 kVA 1100 kW		

¹⁾ simulated at 3Khz, all other parameters refer to datasheet conditions





ModSTACK™ case size	ModSTACK™ HD1	ModSTACK™ HD3
Width x depth x height [mm]	338 x 590 x 375	1090 x 596 x 366
Cooling	liquid	liquid
Topology	B6I	B6I
Max. current ¹⁾ [A _{RMS}]		
Approximate maximum power 2) with cos(φ) = 0.85	813 kVA 691 kW	2438 kVA 2072 kW

 $^{^{1)}}$ simulated at 3Khz, all other parameters refer to datasheet conditions

General features


- Modular stack system designed for industrial approved cabinets
- Low inductance DC link with polypropylene or electrolytic capacitors
- > Integrated IGBT EiceDRIVER™
- Voltage signals for control and monitoring (currents, voltages, short circuit, heat sink temperature, failure signals)
- > Liquid or forced air cooling available
- Up to 4 units can be operated in parallel
- Electrical or optical interface for digital control signals available

²⁾ typical output current at $V_{DC} = 1100 \text{ V}$, $f_{SW} = 3 \text{ kHz}$, $V_{AC} = 690 \text{ V}$, $f_0 = 50 \text{ Hz}$, $\cos{(\phi)} = 0.85$, $T_A = 40 ^{\circ}\text{C}$, $T_1 < 150 ^{\circ}\text{C}$

²⁾ typical ouput current at V_{DC} = 1100 V, f_{sw} = 3 kHz, V_{AC} = 690 V, f_0 = 50 Hz, $cos(\phi)$ = 0.85, T_A = 40°C, T_1 <= 150°C

BIP-Stacks

Optimized solutions directly from Infineon Technologies Bipolar



Benefits

Diode/SCR-Assemblies and Stacks from leading manufacturer of power semiconductors

- > Minimize risks and reduce time to market
- > Use our direct technical support
- > Ask for customization to optimize your system performance

Main features

- > Modules- and discs-assemblies up to several 10 kA / 40 kV
- > Additional parts like water connectors, fans, fuses, snubbers and sensors
- > Over 4,000 customized designs in portfolio
- > Benefit from over 40 years of experience

Visit us & order

www.infineon-bipolarshop.com

Published by Infineon Technologies AG 85579 Neubiberg, Germany

© 2016 Infineon Technologies AG. All Rights Reserved.

Please note

THIS DOCUMENT IS FOR INFORMATION PURPOSES ONLY AND ANY INFORMATION GIVEN HEREIN SHALL IN NO EVENT BE REGARDED AS A WARRANTY, GUARANTEE OR DESCRIPTION OF ANY FUNCTIONALITY, CONDITIONS AND/OR QUALITY OF OUR PRODUCTS OR ANY SUITABILITY FOR A PARTICULAR PURPOSE. WITH REGARD TO THE TECHNICAL SPECIFICATIONS OF OUR PRODUCTS, WE KINDLY ASK YOU TO REFER TO THE RELEVANT PRODUCT DATA SHEETS PROVIDED BY US. OUR CUSTOMERS AND THEIR TECHNICAL DEPARTMENTS ARE REQUIRED TO EVALUATE THE SUITABILITY OF OUR PRODUCTS FOR THE INTENDED APPLICATION.

WE RESERVE THE RIGHT TO CHANGE THIS DOCUMENT AND/OR THE INFORMATION GIVEN HEREIN AT ANY TIME.

Additional information

For further information on technologies, our products, the application of our products, delivery terms and conditions and/or prices, please contact your nearest Infineon Technologies office (www.infineon.com).

Warnings

Due to technical requirements, our products may contain dangerous substances. For information on the types in question, please contact your nearest Infineon Technologies office.

Except as otherwise explicitly approved by us in a written document signed by authorized representatives of Infineon Technologies, our products may not be used in any life-endangering applications, including but not limited to medical, nuclear, military, life-critical or any other applications where a failure of the product or any consequences of the use thereof can result in personal injury.

Order Number: B133-H9047-V9-7600-EU-EC-P Date: 05/2016