imall

Chipsmall Limited consists of a professional team with an average of over 10 year of expertise in the distribution of electronic components. Based in Hongkong, we have already established firm and mutual-benefit business relationships with customers from, Europe, America and south Asia, supplying obsolete and hard-to-find components to meet their specific needs.

With the principle of "Quality Parts, Customers Priority, Honest Operation, and Considerate Service", our business mainly focus on the distribution of electronic components. Line cards we deal with include Microchip, ALPS, ROHM, Xilinx, Pulse, ON, Everlight and Freescale. Main products comprise IC, Modules, Potentiometer, IC Socket, Relay, Connector. Our parts cover such applications as commercial, industrial, and automotives areas.

We are looking forward to setting up business relationship with you and hope to provide you with the best service and solution. Let us make a better world for our industry!



Contact us

Tel: +86-755-8981 8866 Fax: +86-755-8427 6832 Email & Skype: info@chipsmall.com Web: www.chipsmall.com Address: A1208, Overseas Decoration Building, #122 Zhenhua RD., Futian, Shenzhen, China



2SC3332

Bipolar Transistor 160V, 0.7A, Low VCE(sat) NPN Single NP



Features

- Hgih breakdown voltage
- Excellent hFE linearity
- Wide SOA and highly resistant to breakdown
- · Adoption of MBIT process

Specifications

Absolute Maximum Ratings at Ta= $25^{\circ}C$

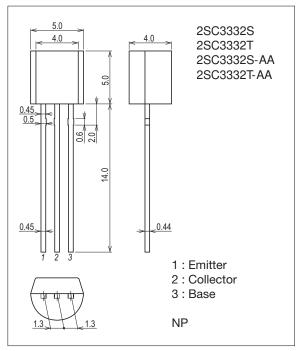
| Parameter | Symbol | Conditions | Ratings | Unit |
|------------------------------|--------|------------|-------------|------|
| Collector to Base Voltage | VCBO | | 180 | V |
| Collector to Emitter Voltage | VCEO | | 160 | V |
| Emitter to Base Voltage | VEBO | | 6 | V |
| Collector Current | IC | | 0.7 | А |
| Collector Current (Pulse) | ICP | | 1.5 | А |
| Collector Dissipation | PC | | 700 | mW |
| Junction Temperature | Tj | | 150 | °C |
| Storage Temperature | Tstg | | -55 to +150 | °C |

Stresses exceeding Maximum Ratings may damage the device. Maximum Ratings are stress ratings only. Functional operation above the Recommended Operating Conditions is not implied. Extended exposure to stresses above the Recommended Operating Conditions may affect device reliability.

Package Dimensions

unit : mm (typ)

7522-002



Product & Package Information

- Package
- : NP
- JEITA, JEDEC : SC-34A, TO-92, TO-226AA, SOT-54
- Minimum Packing Quantity : 1,500 pcs./box, 500pcs./bag

Marking

Electrical Connection





2

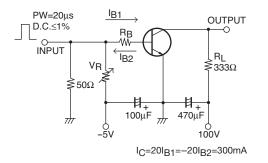
Electrical Characteristics at Ta=25°C

| Parameter | Symbol | Conditions | Ratings | | | Unit |
|---|-----------------------|---|---------|------|------|------|
| | Symbol Conditions | | min | typ | max | Unit |
| Collector Cutoff Current | ICBO | V _{CB} =120V, I _E =0A | | | 0.1 | μA |
| Emitter Cutoff Current | IEBO | V _{EB} =4V, I _C =0A | | 0.1 | μA | |
| DC Current Gain | hFE1 | V _{CE} =5V, I _C =100mA 140* | | | 400* | |
| | h _{FE} 2 | V _{CE} =5V, I _C =10mA | 80 | | | |
| Gain-Bandwidth Product | fT | VCE=10V, IC=50mA | | 120 | | MHz |
| Output Capacitance | Cob | V _{CB} =10V, f=1MHz | | 8 | | pF |
| Collector to Emitter Saturation Voltage | V _{CE} (sat) | IC=250mA, IB=25mA 0. | | 0.12 | 0.4 | V |
| Base to Emitter Saturation Voltage | V _{BE} (sat) | IC=250mA, IB=25mA 0.85 | | 1.2 | V | |
| Collector to Base Breakdown Voltage | V(BR)CBO | IC=10μA, IE=0A 180 | | | V | |
| Collector to Emitter Breakdown Voltage | V(BR)CEO | IC=1mA, RBE=∞ | 160 | | | V |
| Emitter to Base Breakdown Voltage | V(BR)EBO | I _E =10μA, I _C =0A | 6 | | | V |
| Turn-ON Time | ton | | | 50 | | ns |
| Storage Time | tstg | See specified Test Circuit. | | 1000 | | ns |
| Fall Time | tf | | | 60 | | ns |

* : The 2SC3332 is classified by 100mA hFE as follows :

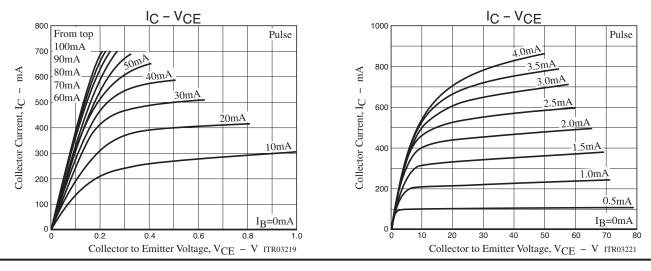
| Rank | S | Т |
|------|------------|------------|
| hFE | 140 to 280 | 200 to 400 |

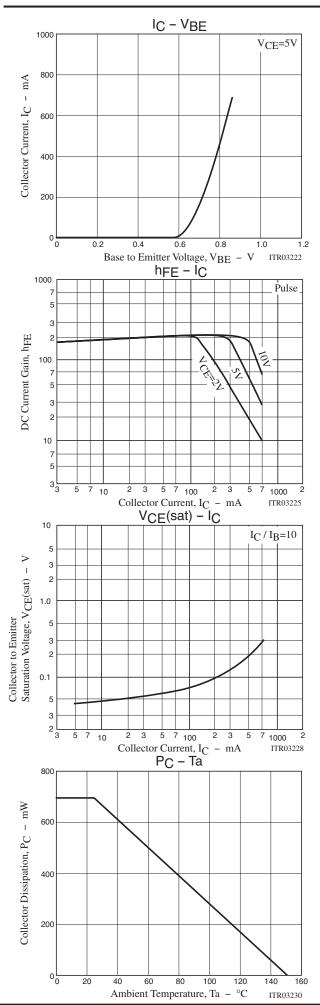
Switching Time Test Circuit

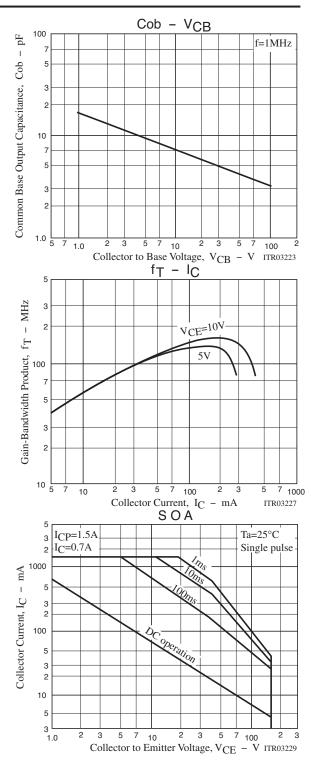


Ordering Information

| Device | Package | Shipping | memo | |
|-------------|---------|---------------|---------|--|
| 2SC3332S | NP | 500pcs./bag | | |
| 2SC3332T | NP | 500pcs./bag | Pb Free | |
| 2SC3332S-AA | NP | 1,500pcs./box | PD Free | |
| 2SC3332T-AA | NP | 1,500pcs./box | | |

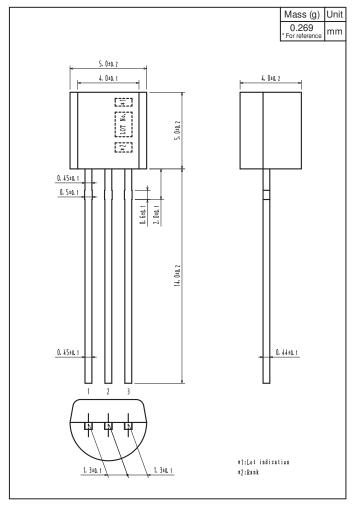






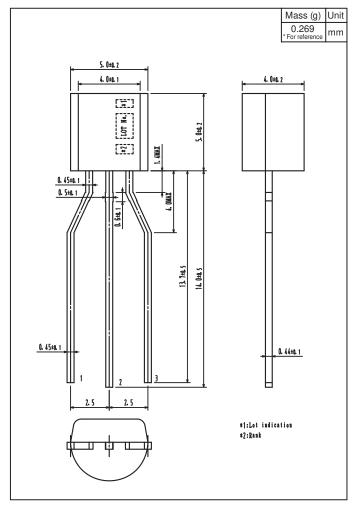
Outline Drawing

2SC3332S, 2SC3332T



Outline Drawing

2SC3332S-AA, 2SC3332T-AA



ON Semiconductor and the ON logo are registered trademarks of Semiconductor Components Industries, LLC (SCILLC). SCILLC owns the rights to a number of patents, trademarks, copyrights, trade secrets, and other intellectual property. A listing of SCILLC's product/patent coverage may be accessed at www.onsemi.com/site/pdf/Patent-Marking.pdf. SCILLC reserves the right to make changes without further notice to any products herein. SCILLC makes no warranty, representation or guarantee regarding the suitability of its products for any particular purpose, nor does SCILLC assume any liability arising out of the application or use of any product or circuit, and specifically disclaims any and all liability, including without limitation special, consequential or incidental damages. "Typical" parameters which may be provided in SCILLC data sheets and/or specifications can and do vary in different applications and actual performance may vary over time. All operating parameters, including "Typical" must be validated for each customer application by customer's technical experts. SCILLC does not convey any license under its patent rights or other applications intended to support or sustain life, or for any other application in which the failure of the SCILLC product could create a situation where personal injury or death may occur. Should Buyer purchase or use SCILLC products for any such unintended or unauthorized application, Buyer shall indemnify and hold SCILLC and its officers, employees, subsidiaries, affiliates, and distributors harmless against all claims, costs, damages, and expenses, and reasonable attorney fees arising out of, directly or indirectly, any claim of personal injury or death associated with such unintended or unauthorized use, even if such claim alleges that SCILLC was negligent regarding the design or manufacture of the part. SCILLC is an Equal Opportunity/Affirmative Action Employer. This literature is subject to all applicable copyright laws and is not for resale in any manner.