

Chipsmall Limited consists of a professional team with an average of over 10 year of expertise in the distribution of electronic components. Based in Hongkong, we have already established firm and mutual-benefit business relationships with customers from, Europe, America and south Asia, supplying obsolete and hard-to-find components to meet their specific needs.

With the principle of "Quality Parts, Customers Priority, Honest Operation, and Considerate Service", our business mainly focus on the distribution of electronic components. Line cards we deal with include Microchip, ALPS, ROHM, Xilinx, Pulse, ON, Everlight and Freescale. Main products comprise IC, Modules, Potentiometer, IC Socket, Relay, Connector. Our parts cover such applications as commercial, industrial, and automotives areas.

We are looking forward to setting up business relationship with you and hope to provide you with the best service and solution. Let us make a better world for our industry!



Contact us

Tel: +86-755-8981 8866 Fax: +86-755-8427 6832

Email & Skype: info@chipsmall.com Web: www.chipsmall.com

Address: A1208, Overseas Decoration Building, #122 Zhenhua RD., Futian, Shenzhen, China







2SC5551A

ON Semiconductor®

http://onsemi.com

RF Transistor 30V, 300mA, fT=3.5GHz, NPN Single PCP

Features

High fT: (fT=3.5GHz typ)Large current: (IC=300mA)

· Large allowable collector dissipation (1.3W max)

Specifications

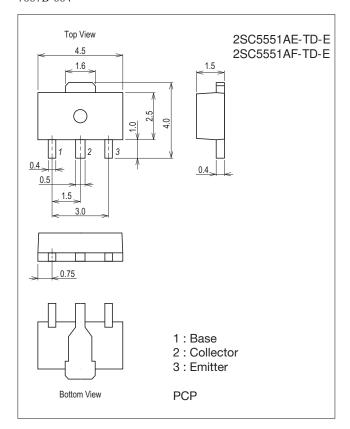
Absolute Maximum Ratings at Ta=25°C

Parameter	Symbol	Conditions	Ratings	Unit
Collector-to-Base Voltage	VCBO		40	V
Collector-to-Emitter Voltage	VCEO		30	V
Emitter-to-Base Voltage	VEBO		2	V
Collector Current	IC		300	mA
Collector Current (Pulse)	ICP		600	mA
Collector Dissipation	PC	When mounted on ceramic substrate (250mm ² ×0.8mm)	1.3	W
Junction Temperature	Tj		150	°C
Storage Temperature	Tstg		-55 to +150	°C

Stresses exceeding Maximum Ratings may damage the device. Maximum Ratings are stress ratings only. Functional operation above the Recommended Operating Conditions is not implied. Extended exposure to stresses above the Recommended Operating Conditions may affect device reliability.

Package Dimensions

unit : mm (typ) 7007B-004



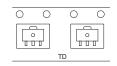
Product & Package Information

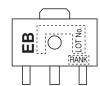
• Package : PCP

• JEITA, JEDEC : SC-62, SOT-89, TO-243

• Minimum Packing Quantity: 1,000 pcs./reel

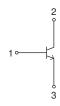
Packing Type: TD





Marking

Electrical Connection



Electrical Characteristics at Ta=25°C

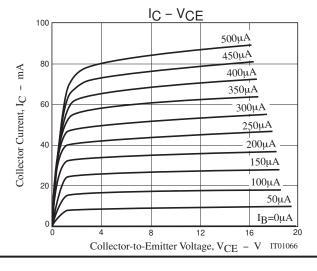
Parameter	Symbol	Conditions	Ratings			Unit	
Parameter	Symbol Conditions		min	typ	max	Oill	
Collector Cutoff Current	ICBO	V _{CB} =20V, I _E =0A			1.0	μΑ	
Emitter Cutoff Current	IEBO	V _{EB} =1V, I _C =0A			5.0	μΑ	
DC Current Gain	hFE1	V _{CE} =5V, I _C =50mA	90		270		
	hFE2	V _{CE} =5V, I _C =300mA	20				
Gain-Bandwidth Product	fŢ	V _{CE} =5V, I _C =50mA		3.5		GHz	
Output Capacitance	Cob	Von 10V f 1MU		2.9	4.0	pF	
Reverse Transfer Capacitance	Cre	V _{CB} =10V, f=1MHz		1.5		pF	
Collector-to-Emitter Saturation Voltage	V _{CE} (sat)	IC=50mA, IB=5mA		0.07	0.3	V	
Base-to-Emitter Saturation Voltage	VBE(sat)	IC=50mA, IB=5mA		0.8	1.2	V	

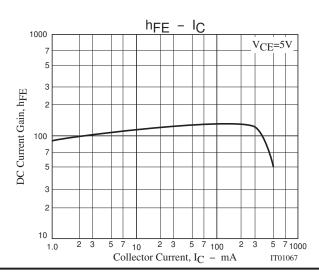
* : The 2SC5551A is classified by 50mA $h_{\mbox{\scriptsize FE}}$ as follows :

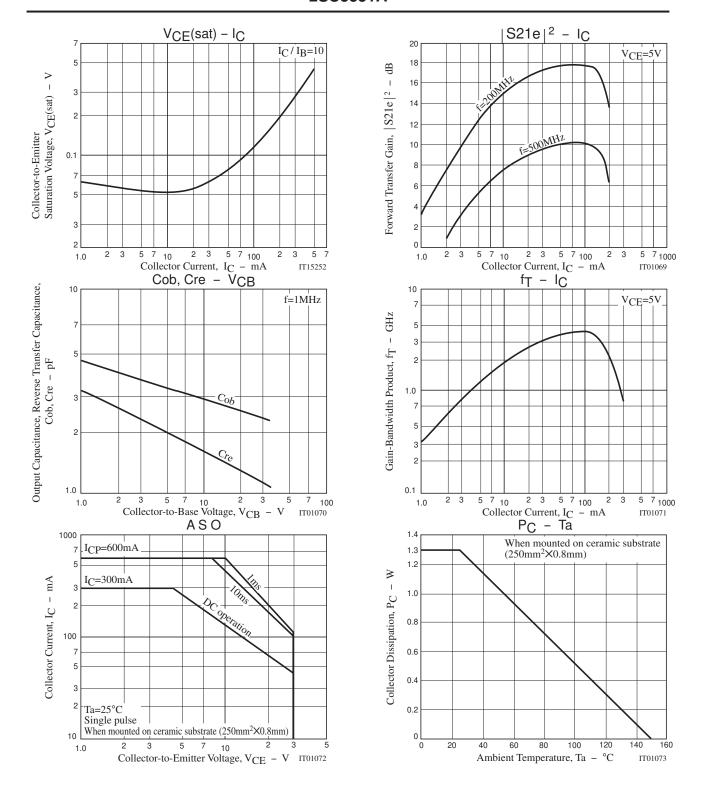
Rank	E	F		
hFF	90 to 180	135 to 270		

Ordering Information

Device	Package	Shipping	memo	
2SC5551AE-TD-E	PCP	1,000pcs./reel	Pb Free	
2SC5551AF-TD-E	PCP	1,000pcs./reel	PD Free	





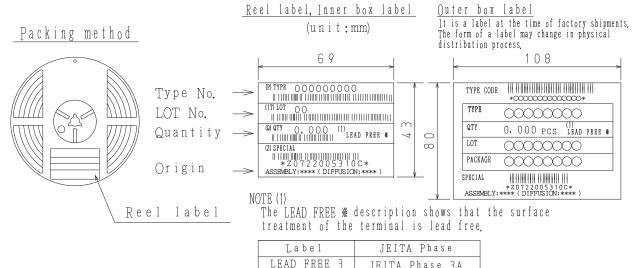


Bag Packing Specification

2SC5551AE-TD-E, 2SC5551AF-TD-E

1. Packing Format

Package Name	Carrier Tape	Maximum Number of devices contained (pcs)			Packing	format
	Туре	Reel	Inner box	Outer box	Inner BOX (C-1)	Outer BOX (A-7)
PCP	PCP	1, 000	4,000	24,000	4 reels contained	6 inner boxes contained
					Dimensions:mm (external)	Dimensions:mm (external)
					183×72×185	440×195×210

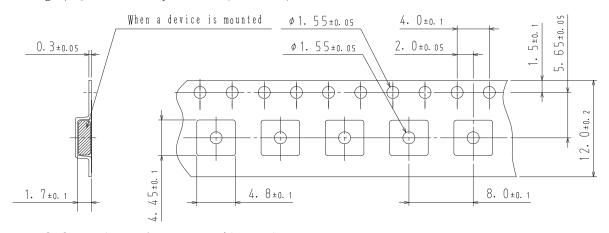


JEITA Phase 3A

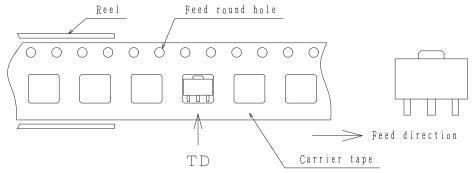
JEITA Phase 3

LEAD FREE 4 7. Taping configuration

2-1. Carrier tape size (unit:mm)



2-2. Device placement direction



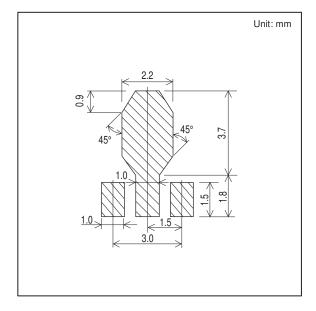
Those with pin 1 index on the feed hole side·····TD

Outline Drawing

2SC5551AE-TD-E, 2SC5551AF-TD-E

Mass (g) Unit 0.058 *For reference mm 4. 5±0. 1 1. 6±0. 2 _ 1.5±0.1_ 2. 5±0.1 4. 0±0. 2 1. 0±0. 2 0. 4+0. 08 0. 4±0. 03 0. 5^{+0. 05} 1. 5±0. 2 3. O±0. 2 0. 75 0.10 *1:Lot indication

Land Pattern Example



ON Semiconductor and the ON logo are registered trademarks of Semiconductor Components Industries, LLC (SCILLC). SCILLC owns the rights to a number of patents, trademarks, copyrights, trade secrets, and other intellectual property. A listing of SCILLC's product/patent coverage may be accessed at www.onsemi.com/site/pdf/Patent-Marking.pdf. SCILLC reserves the right to make changes without further notice to any products herein. SCILLC makes no warranty, representation or guarantee regarding the suitability of its products for any particular purpose, nor does SCILLC assume any liability arising out of the application or use of any product or circuit, and specifically disclaims any and all liability, including without limitation special, consequential or incidental damages. "Typical" parameters which may be provided in SCILLC data sheets and/or specifications can and do vary in different applications and actual performance may vary over time. All operating parameters, including "Typicals" must be validated for each customer application by customer's technical experts. SCILLC does not convey any license under its patent rights nor the rights of others. SCILLC products are not designed, intended, or authorized for use as components in systems intended for surgical implant into the body, or other applications intended to support or sustain life, or for any other application in which the failure of the SCILLC product could create a situation where personal injury or death may occur. Should Buyer purchase or use SCILLC products for any such unintended or unauthorized application, Buyer shall indemnify and hold SCILLC and its officers, employees, subsidiaries, affiliates, and distributors harmless against all claims, costs, damages, and expenses, and reasonable attorney fees arising out of, directly or indirectly, any claim of personal injury or death associated with such unintended or unauthorized use, even if such claim alleges that SCILLC was negligent regarding the design or manufacture of the part. SCILLC is an Equa