

Chipsmall Limited consists of a professional team with an average of over 10 year of expertise in the distribution of electronic components. Based in Hongkong, we have already established firm and mutual-benefit business relationships with customers from, Europe, America and south Asia, supplying obsolete and hard-to-find components to meet their specific needs.

With the principle of "Quality Parts, Customers Priority, Honest Operation, and Considerate Service", our business mainly focus on the distribution of electronic components. Line cards we deal with include Microchip, ALPS, ROHM, Xilinx, Pulse, ON, Everlight and Freescale. Main products comprise IC, Modules, Potentiometer, IC Socket, Relay, Connector. Our parts cover such applications as commercial, industrial, and automotives areas.

We are looking forward to setting up business relationship with you and hope to provide you with the best service and solution. Let us make a better world for our industry!



Contact us

Tel: +86-755-8981 8866 Fax: +86-755-8427 6832

Email & Skype: info@chipsmall.com Web: www.chipsmall.com

Address: A1208, Overseas Decoration Building, #122 Zhenhua RD., Futian, Shenzhen, China







2SD1207

Bipolar Transistor 50V, 2A, Low VCE(sat) NPN Single MP



http://onsemi.com

Applications

• Power supplies, relay drivers, lamp drivers, and automotive wiring

Features

- FBET and MBIT processed
- Low saturation voltage
- Large current capacity and wide SOA

Specifications

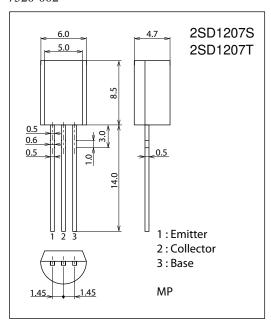
Absolute Maximum Ratings at Ta = 25°C

Parameter	Symbol	Conditions	Ratings	Unit
Collector to Base Voltage	V _{CBO}		60	V
Collector to Emitter Voltage	V _{CEO}		50	V
Emitter to Base Voltage	V _{EBO}		6	V
Collector Current	IC		2	Α
Collector Current (Pulse)	ICP		4	Α
Collector Dissipation	PC		1	W
Junction Temperature	Tj		150	°C
Storage Temperature	Tstg		-55 to +150	°C

Stresses exceeding Maximum Ratings may damage the device. Maximum Ratings are stress ratings only. Functional operation above the Recommended Operating Conditions is not implied. Extended exposure to stresses above the Recommended Operating Conditions may affect device reliability.

Package Dimensions

unit : mm (typ) 7520-002



Product & Package Information

• Package : MP

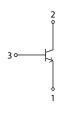
• JEITA, JEDEC : SC-51, TO-92(1-WATT), TO-226AE

• Minimum Packing Quantity : 1,000 pcs./box

Marking

B1207

Electrical Connection



Electrical Characteristics at Ta = 25°C

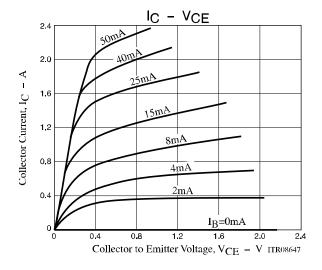
P	0	9 1111	Ratings				
Parameter	Symbol	Conditions	min	typ	max	Unit	
Collector Cutoff Current	ICBO	V _{CB} =50V, I _E =0A			0.1	μΑ	
Emitter Cutoff Current	IEBO	V _{EB} =4V, I _C =0A			0.1	μΑ	
DC Current Gain	hFE1	V _{CE} =2V, I _C =100mA	140		400		
	hFE2	V _{CE} =2V, I _C =1.5A	40				
Gain-Bandwidth Product	fŢ	V _{CE} =10V, I _C =50mA		150		MHz	
Output Capacitance	Cob	V _{CB} =10V, f=1MHz		12		pF	
Collector to Emitter Saturation Voltage	V _{CE} (sat)	I _C =1A, I _B =50mA		0.15	0.4	V	
Base to Emitter Saturation Voltage	V _{BE} (sat)	I _C =1A, I _B =50mA		0.9	1.2	V	
Collector to Base Breakdown Voltage	V(BR)CBO	I _C =10μA, I _E =0A	60			V	
Collector to Emitter Breakdown Voltage	V _(BR) CEO	I _C =1mA, R _{BE} =∞	50			V	
Emitter to Base Breakdown Voltage	V _{(BR)EBO}	I _E =10μA, I _C =0A	6			V	

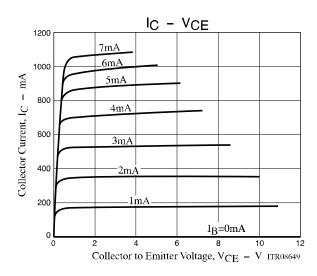
^{*:} The 2SD1207 is graded as follows by $h_{\mbox{\scriptsize FE}}$ at 100mA :

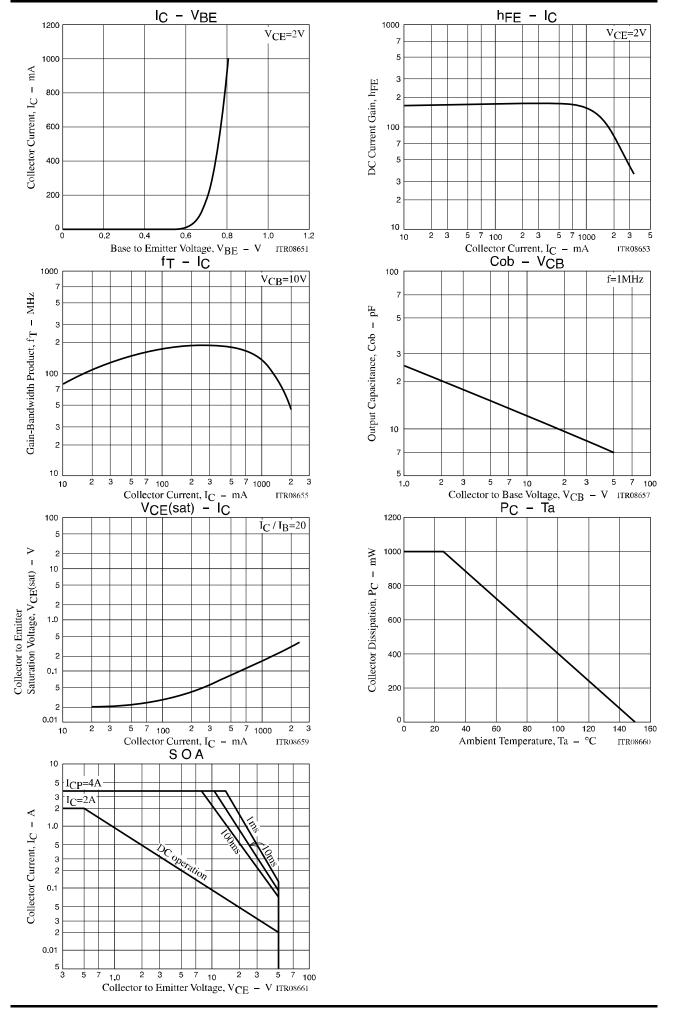
Rank	S	T
$h_{ ext{FE}}$	140 to 280	200 to 400

Ordering Information

Device	Package	Shipping	Memo
2SD1207S		500pcs./bag	
2SD1207S-AE	MP	1,000pcs./box	Di F
2SD1207T		500pcs./bag	Pb Eree
2SD1207T-AE		1,000pcs./box	

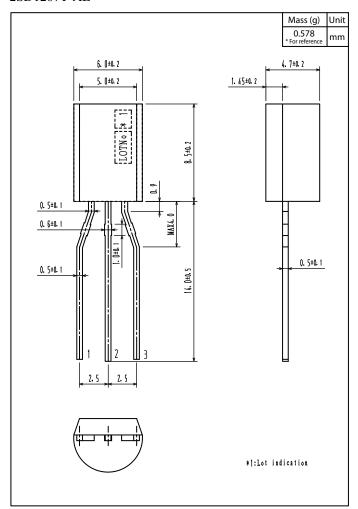






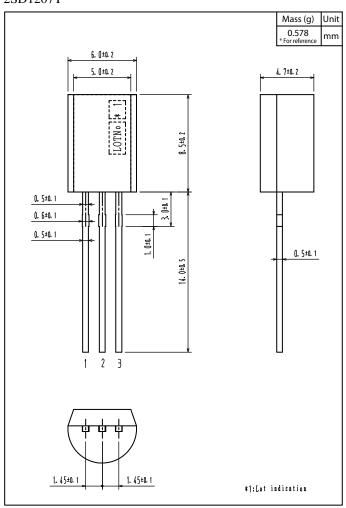
Outline Drawing

2SD1207S-AE 2SD1207T-AE



Outline Drawing

2SD1207S 2SD1207T



ON Semiconductor and the ON logo are registered trademarks of Semiconductor Components Industries, LLC (SCILLC). SCILLC owns the rights to a number of patents, trademarks, copyrights, trade secrets, and other intellectual property. A listing of SCILLC's product/patent coverage may be accessed at www.onsemi.com/site/pdf/Patent-Marking.pdf. SCILLC reserves the right to make changes without further notice to any products herein. SCILLC makes no warranty, representation or guarantee regarding the suitability of its products for any particular purpose, nor does SCILLC assume any liability arising out of the application or use of any product or circuit, and specifically disclaims any and all liability, including without limitation special, consequential or incidental damages. "Typical" parameters which may be provided in SCILLC data sheets and/or specifications can and do vary in different applications and actual performance may vary over time. All operating parameters, including "Typicals" must be validated for each customer application by customer's technical experts. SCILLC does not convey any license under its patent rights nor the rights of others. SCILLC products are not designed, intended, or authorized for use as components in systems intended for surgical implant into the body, or other applications intended to support or sustain life, or for any other application in which the failure of the SCILLC product could create a situation where personal injury or death may occur. Should Buyer purchase or use SCILLC products for any such unintended or unauthorized application, Buyer shall indemnify and hold SCILLC and its officers, employees, subsidiaries, affiliates, and distributors harmless against all claims, costs, damages, and expenses, and reasonable attorney fees arising out of, directly or indirectly, any claim of personal injury or death associated with such unintended or unauthorized use, even if such claim alleges that SCILLC was negligent regarding the design or manufacture of the part. SCILLC is an Equa