imall

Chipsmall Limited consists of a professional team with an average of over 10 year of expertise in the distribution of electronic components. Based in Hongkong, we have already established firm and mutual-benefit business relationships with customers from, Europe, America and south Asia, supplying obsolete and hard-to-find components to meet their specific needs.

With the principle of "Quality Parts, Customers Priority, Honest Operation, and Considerate Service", our business mainly focus on the distribution of electronic components. Line cards we deal with include Microchip, ALPS, ROHM, Xilinx, Pulse, ON, Everlight and Freescale. Main products comprise IC, Modules, Potentiometer, IC Socket, Relay, Connector. Our parts cover such applications as commercial, industrial, and automotives areas.

We are looking forward to setting up business relationship with you and hope to provide you with the best service and solution. Let us make a better world for our industry!



Contact us

Tel: +86-755-8981 8866 Fax: +86-755-8427 6832 Email & Skype: info@chipsmall.com Web: www.chipsmall.com Address: A1208, Overseas Decoration Building, #122 Zhenhua RD., Futian, Shenzhen, China



2SD1269

Silicon NPN epitaxial planar type

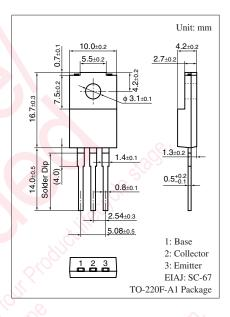
For power switching Complementary to 2SB0944

Features

- \bullet Low collector-emitter saturation voltage $V_{CE(sat)}$
- Satisfactory linearity of forward current transfer ratio h_{FE}
- \bullet Large collector current I_{C}
- Full-pack package which can be installed to the heat sink with one screw.

Absolute Maximum Ratings $T_C = 25^{\circ}C$

*	-		•	
Parameter	Symbol	Rating	Unit	
Collector-base voltage (Emitter open)	V _{CBO}	130	V	
Collector-emitter voltage (Base open)	V _{CEO}	80	v	
Emitter-base voltage (Collector open)	V _{EBO}	7	V	
Collector current	I _C	4	А	
Peak collector current	I _{CP}	8	A	
Collector power	P _C	35	W	
dissipation $T_a = 25^{\circ}C$		2.0		
Junction temperature	Tj	150	°C	
Storage temperature	T _{stg}	-55 to +150	P°C V	



Electrical Characteristics $T_c = 25^{\circ}C \pm 3^{\circ}C$

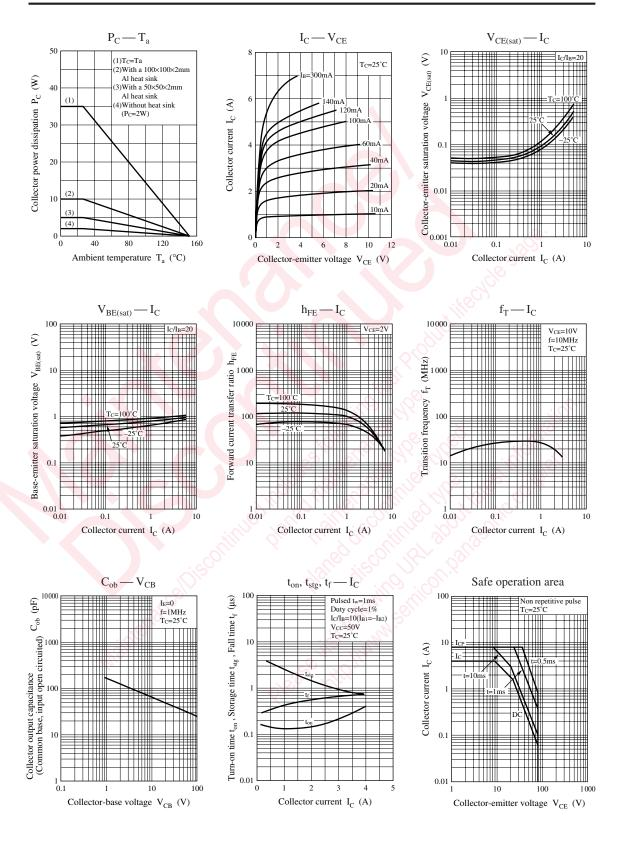
Parameter	Symbol	Conditions	Min	Тур	Max	Unit
Collector-emitter voltage (Base open)	V _{CEO}	$I_{\rm C} = 10 \text{ mA}, I_{\rm B} = 0$	80	0-		V
Collector-base cut-off current (Emitter open)	I _{CBO}	$V_{CB} = 100 \text{ V}, I_E = 0$	2.2		10	μΑ
Emitter-base cut-off current (Collector open)	I _{EBO}	$V_{EB} = 5 V, I_C = 0$			50	μΑ
Forward current transfer ratio	h _{FE1}	$V_{CE} = 2 V, I_C = 0.1 A$	45			—
	h _{FE2} *	$V_{CE} = 2 V, I_C = 1 A$	60		260	
Collector-emitter saturation voltage	V _{CE(sat)}	$I_{\rm C} = 3 \text{ A}, I_{\rm B} = 0.15 \text{ A}$			0.5	V
Base-emitter saturation voltage	V _{BE(sat)}	$I_{\rm C} = 3 \text{ A}, I_{\rm B} = 0.15 \text{ A}$			1.5	V
Transition frequency	f _T	$V_{CE} = 10 \text{ V}, I_C = 0.5 \text{ A}, f = 10 \text{ MHz}$		30		MHz
Turn-on time	t _{on}	$I_C = 1 A, I_{B1} = 0.1 A, I_{B2} = -0.1 A$		0.5		μs
Storage time	t _{stg}	$V_{\rm CC} = 50 \text{ V}$		2.5		μs
Fall time	t _f			0.15		μs

Note) 1. Measuring methods are based on JAPANESE INDUSTRIAL STANDARD JIS C 7030 measuring methods for transistors.

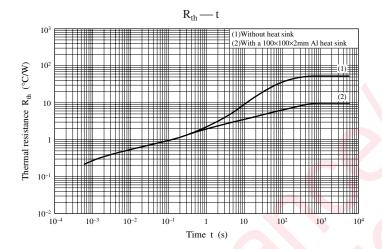
2. *: Rank classification

Rank	R	Q	Р
h _{FE2}	60 to 120	90 to 180	130 to 260

Panasonic



Panasonic



Request for your special attention and precautions in using the technical information and semiconductors described in this book

- (1) If any of the products or technical information described in this book is to be exported or provided to non-residents, the laws and regulations of the exporting country, especially, those with regard to security export control, must be observed.
- (2) The technical information described in this book is intended only to show the main characteristics and application circuit examples of the products, and no license is granted under any intellectual property right or other right owned by our company or any other company. Therefore, no responsibility is assumed by our company as to the infringement upon any such right owned by any other company which may arise as a result of the use of technical information described in this book.
- (3) The products described in this book are intended to be used for standard applications or general electronic equipment (such as office equipment, communications equipment, measuring instruments and household appliances).
 - Consult our sales staff in advance for information on the following applications:
 - Special applications (such as for airplanes, aerospace, automobiles, traffic control equipment, combustion equipment, life support systems and safety devices) in which exceptional quality and reliability are required, or if the failure or malfunction of the products may directly jeopardize life or harm the human body.
 - Any applications other than the standard applications intended.
- (4) The products and product specifications described in this book are subject to change without notice for modification and/or improvement. At the final stage of your design, purchasing, or use of the products, therefore, ask for the most up-to-date Product Standards in advance to make sure that the latest specifications satisfy your requirements.
- (5) When designing your equipment, comply with the range of absolute maximum rating and the guaranteed operating conditions (operating power supply voltage and operating environment etc.). Especially, please be careful not to exceed the range of absolute maximum rating on the transient state, such as power-on, power-off and mode-switching. Otherwise, we will not be liable for any defect which may arise later in your equipment.
- Even when the products are used within the guaranteed values, take into the consideration of incidence of break down and failure mode, possible to occur to semiconductor products. Measures on the systems such as redundant design, arresting the spread of fire or preventing glitch are recommended in order to prevent physical injury, fire, social damages, for example, by using the products.
- (6) Comply with the instructions for use in order to prevent breakdown and characteristics change due to external factors (ESD, EOS, thermal stress and mechanical stress) at the time of handling, mounting or at customer's process. When using products for which damp-proof packing is required, satisfy the conditions, such as shelf life and the elapsed time since first opening the packages.
- (7) This book may be not reprinted or reproduced whether wholly or partially, without the prior written permission of Matsushita Electric Industrial Co., Ltd.