

Chipsmall Limited consists of a professional team with an average of over 10 year of expertise in the distribution of electronic components. Based in Hongkong, we have already established firm and mutual-benefit business relationships with customers from, Europe, America and south Asia, supplying obsolete and hard-to-find components to meet their specific needs.

With the principle of "Quality Parts, Customers Priority, Honest Operation, and Considerate Service", our business mainly focus on the distribution of electronic components. Line cards we deal with include Microchip, ALPS, ROHM, Xilinx, Pulse, ON, Everlight and Freescale. Main products comprise IC, Modules, Potentiometer, IC Socket, Relay, Connector. Our parts cover such applications as commercial, industrial, and automotives areas.

We are looking forward to setting up business relationship with you and hope to provide you with the best service and solution. Let us make a better world for our industry!



Contact us

Tel: +86-755-8981 8866 Fax: +86-755-8427 6832

Email & Skype: info@chipsmall.com Web: www.chipsmall.com

Address: A1208, Overseas Decoration Building, #122 Zhenhua RD., Futian, Shenzhen, China









Please be informed that the data shown in this PDF Document is generated from our Online Catalog. Please find the complete data in the user's documentation. Our General Terms of Use for Downloads are valid (http://phoenixcontact.com/download)



Step switch, without 0 position, Connection method: Screw connection, Number of positions: 2, Function: Four steps, Switching zones: 4, Switching program number: S0251, Rated continuous current: 20 A, Voltage: 690 V

Why buy this product

- The compact rotary switch is designed for use in energy technology applications with the available switching programs
- The use of high-quality materials results in a long mechanical and electrical service life
- High level of safety thanks to non-conductive plastic parts
- The terminal points are designed in such a way that shock protection according to BGV A2 is ensured
- The rotary switch is free from cadmium and compliant with the RoHS directive



Key Commercial Data

Packing unit	1 STK
GTIN	4 046356 785228
GTIN	4046356785228

Technical data

General

Number of connections	16
Color	silver/black
Rotary switch function	Four steps
Switching program number	S0251
Switching angle	60 °
Rated continuous current	20 A
Maximum load current	20 A
Rated surge voltage	6 kV
Rated insulation voltage	690 V (Valid for networks with grounded neutral point, overvoltage category III, degree of pollution 3)



Technical data

General

Rated operating current according to AC-15 (switching of solenoid drives, contactors, valves, pulling electromagnets)	5 A (220 - 240 V)
	4 A (380 - 440 V)
Rated operating current according to AC-21A (switching of ohmic loads including small overloads)	20 A
Rated operating current according to AC-22A (switching of mixed ohmic and inductive loads, including small overloads)	20 A (220 - 500 V)
	20 A (660 - 690 V)
Switching power according to AC-3 (squirrel-cage motors: direct starting, switching off motors during operation, star-delta startup (CH16B))	3 kW (220 - 240 V; 3-phase, 3-pos.)
	5.5 kW (380 - 440 V; 3-phase, 3-pos.)
	5.5 kW (500 V; 3-phase, 3-pos.)
	5.5 kW (660 - 690 V; 3-phase, 3-pos.)
	0.6 kW (110 - 120 V; 1-phase, 2-pos.)
	2.2 kW (220 - 240 V; 1-phase, 2-pos.)
	3 kW (380 - 440 V; 1-phase, 2-pos.)
Switching power according to AC-4 (squirrel-cage motors: starting, reversing, plugging, inching)	0.55 kW (220 - 240 V; 3-phase, 3-pos.)
	1.5 kW (380 - 440 V; 3-phase, 3-pos.)
	1.5 kW (500 V; 3-phase, 3-pos.)
	1.5 kW (660 - 690 V; 3-phase, 3-pos.)
	0.3 kW (110 - 120 V; 1-phase, 2-pos.)
	0.75 kW (220 - 240 V; 1-phase, 2-pos.)
	1.5 kW (380 - 440 V; 1-phase, 2-pos.)
Switching power according to AC-23A (frequent switching of motors or other highly inductive loads)	3.7 kW (220 - 240 V; 3-phase, 3-pos.)
	7.5 kW (380 - 440 V; 3-phase, 3-pos.)
	7.5 kW (500 V; 3-phase, 3-pos.)
	7.5 kW (660 - 690 V; 3-phase, 3-pos.)
	0.75 kW (110 - 120 V; 1-phase, 2-pos.)
	2.5 kW (220 - 240 V; 1-phase, 2-pos.)
	3.7 kW (380 - 440 V; 1-phase, 2-pos.)
Breaking capacity	150 A (220 - 240 V)
	150 A (380 - 440 V)
	80 A (660 - 690 V)
Maximum power dissipation for nominal condition	1.8 W
Ambient temperature (operation)	-35 °C 55 °C (Open, at 100% load, with peaks up to 60°C)
IP immunity to short-circuiting with maximum backup fuse	25 A (gL/gG characteristics)
Rated short-time current resistance	140 A (1 s current)

Dimensions

Width	48 mm
Length	91 mm



Technical data

Dimensions

Height	48 mm
Hole diameter	7 mm
Height	29 mm
Installation depth	62 mm

Ambient conditions

	T T T T T T T T T T T T T T T T T T T
Ambient temperature (operation)	-35 °C 55 °C (Open, at 100% load, with peaks up to 60°C)

Connection data

Conductor cross section solid min.	0.5 mm²	
Conductor cross section solid max.	2.5 mm²	
Conductor cross section AWG min.	20	
Conductor cross section AWG max.	14	
Conductor cross section flexible min.	0.75 mm ²	
Conductor cross section flexible max.	2.5 mm ²	
Min. AWG conductor cross section, flexible	18	
Max. AWG conductor cross section, flexible	14	
Conductor cross section / stranded with ferrule without plastic sleeve min.	2.5 mm²	
Conductor cross section / stranded with ferrule without plastic sleeve max.	2.5 mm²	
Conductor cross section / stranded with ferrule with plastic sleeve min.	1.5 mm²	
Conductor cross section / stranded, with ferrule with plastic sleeve max.	1.5 mm²	
2 conductors with same cross section, solid min.	0.5 mm²	
2 conductors with same cross section, solid max.	2.5 mm²	
Two conductors with the same cross section, AWG solid min.	20	
Two conductors with the same cross section, AWG solid max.	14	
2 conductors with same cross section, stranded min.	0.75 mm²	
2 conductors with same cross section, stranded max.	2.5 mm²	
Two conductors with the same cross section, AWG stranded, min.	18	
Two conductors with the same cross section, AWG stranded, max.	14	
2 conductors with the same cross section/stranded, with ferrule and without plastic sleeve, minimum	2.5 mm²	
2 conductors with the same cross section/stranded, with ferrule and without plastic sleeve, maximum	2.5 mm²	
2 conductors with the same cross section/stranded, with ferrule and plastic sleeve, minimum	1.5 mm²	
2 conductors with the same cross section/stranded, with ferrule and plastic sleeve, maximum	1.5 mm ²	

Standards and Regulations

Flammability rating according to UL 94	V0
--	----

Environmental Product Compliance

China RoHS	Environmentally friendly use period: unlimited = EFUP-e

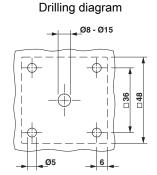


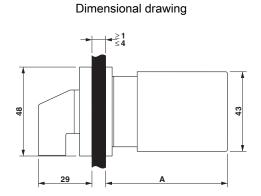
Technical data

Environmental Product Compliance

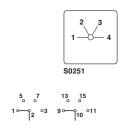
No hazardous substances above threshold values

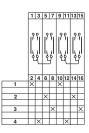
Drawings





Circuit diagram





Approvals

Approvals

Approvals

UL Listed / cUL Listed / EAC / cULus Listed

Ex Approvals

Approval details

UL Listed	UL	http://database.ul.com/cgi-bin/XYV/template/LISEXT/1FRAME/index.htm		FILE E 357353
mm²/AWG/kcmil			20-12	




Approvals

Nominal current IN	20 A
Nominal voltage UN	300 V

cUL Listed	C UL	http://database.ul.com/cgi-bin/XYV/template/LISEXT/1FRAME/index.htm		FILE E 357353
mm²/AWG/kcmil			20-12	
Nominal current IN			20 A	
Nominal voltage UN			300 V	

EAC	ERC	EAC-Zulassung
-----	-----	---------------



Phoenix Contact 2017 © - all rights reserved http://www.phoenixcontact.com

PHOENIX CONTACT GmbH & Co. KG Flachsmarktstr. 8 32825 Blomberg Germany Tel. +49 5235 300

Tel. +49 5235 300 Fax +49 5235 3 41200

http://www.phoenixcontact.com