

Chipsmall Limited consists of a professional team with an average of over 10 year of expertise in the distribution of electronic components. Based in Hongkong, we have already established firm and mutual-benefit business relationships with customers from, Europe, America and south Asia, supplying obsolete and hard-to-find components to meet their specific needs.

With the principle of "Quality Parts, Customers Priority, Honest Operation, and Considerate Service", our business mainly focus on the distribution of electronic components. Line cards we deal with include Microchip, ALPS, ROHM, Xilinx, Pulse, ON, Everlight and Freescale. Main products comprise IC, Modules, Potentiometer, IC Socket, Relay, Connector. Our parts cover such applications as commercial, industrial, and automotives areas.

We are looking forward to setting up business relationship with you and hope to provide you with the best service and solution. Let us make a better world for our industry!



Contact us

Tel: +86-755-8981 8866 Fax: +86-755-8427 6832

Email & Skype: info@chipsmall.com Web: www.chipsmall.com

Address: A1208, Overseas Decoration Building, #122 Zhenhua RD., Futian, Shenzhen, China









SEALED TERMINAL AND WIRE LEAD OPTIONS OPTION -E AND -EW

FEATURES

- 1/4, 1/2, and 1 Amp
- Limit, Overtravel, or Panel Seal
- Butt or Wiping Contact
- Normally Open or Normally Closed
- Momentary or Push/Pull
- Series 23, 30, 39 and 46



Option -EEpoxy-Sealed
Terminals



SPECIFICATIONS

Rating Criteria

Make and Break Current Rating: See page for standard part number

Contact Resistance: 25 milliohms maximum on a new switch. Less than 4 milliohms per inch of wire for wire lead option styles.

Insulation Resistance: 1,000 megohms minimum between mutually insulated parts Voltage Breakdown: 1,000 Vac minimum between mutually insulated parts

Materials and Finishes

Potting Sleeve (Series 39): Thermoset Plastic Wire Leads: #26AWG, (.99mm diameter) insulated Teflon, Copper stranded wire, per MIL-W-16878,Type E. Ends are stripped 0.250" (6.35) and solder dipped. For other specifications, see Page References.

Oteradend		01 1	Length Behind Panel In inches (and millimeters)	
Standard	Standard	Choices	·	,
Part Number	Part Number	of	Standard Switch	•
Red Button	Black Button	Suffix	& Terminals	Body
23-1	23-4	-E	0.665 (16,89)	
30-1	30-3	-E, -EW	0.592 (15,04)	0.645 (16,38)
30-15	30-37	-E, -EW	0.679 (17,25)	0.728 (18,49)
30-17 RED	30-17 BLK	-E, -EW	0.958 (24,33)	1.007 (25,58)
30-16 RED	30-16 BLK	-E, -EW	0.958 (24,33)	1.007 (25,58)
30-251 RED	30-251 BLK	-E, -EW	0.632 (16,05)	0.685 (17,40)
30-252 RED	30-252 BLK	-E, -EW	0.645 (16,38)	0.700 (17,78)
30-32 RED	30-32 BLK	-E, -EW	0.867 (22,02)	0.896 (22,76)
30-6	30-2	-E, -EW	0.605 (15,37)	0.640 (16,26)
30-601 RED	30-601 BLK	-E, -EW	0.592 (15,04)	0.645 (16,38)
39-1*	39-3*	-EW**	0.315 (8,00)	0.440 (11,18)
	39-2	-E,- EW	0.490 (12,45)	0.575 (14,61)
39-12*	39-24*	-EW**	0.455 (11,56)	0.575 (14,61)
39-101		-EW**	0.650 (16,51)	0.775 (19,69)
39-351 RED	39-351 BLK	-EW**	0.350 (8,89)	0.450 (11,43)
39-352 RED*	39-352 BLK*	-E, -EW	0.529 (13,44)	0.630 (16,00)
39-601 RED	39-601 BLK	-EW*	0.315 (8,00)	0.440 (11,18)
39-701***		-EW**	0.800 (20,32)	0.925 (23,50)
39-702***		-E, -EW	0.510 (12,95)	0.750 (19,05)
46-101 RED	46-101 BLK	-E, -EW	0.890 (22,61)	0.957 (24,31)
46-102 RED	46-102 BLK	-E, -EW	0.890 (22,61)	0.957 (24,31)
46-110 RED	46-110 BLK	-E, -EW	0.890 (22,61)	0.957 (24,31)
46-111 RED	46-111 BLK	-E, -EW	0.890 (22,61)	0.957 (24,31)
46-150 RED	46-150 BLK	-E, -EW	0.957 (24,31)	1.024 (26,01)
46-151 RED	46-151 BLK	-E, -EW	0.957 (24,31)	1.024 (26,01)
46-200 RED	46-200 BLK	-E	0.921 (23,39)	
46-201 RED	46-201 BLK	-E	0.921 (23,39)	
46-270 RED	46-270 BLK	-E	0.957 (24,31)	
46-271 RED	46-271 BLK	-E	0.957 (24,31)	

^{*}Epoxy potting sleeve enlarges the diameter of the -EW style to 0.300 (7,62).

^{**}Sealed terminal (-E) option is not necessary; terminals have sealed construction.

^{***}Natural Color Button

[†]Adjustable from 1.214 (30,84) to 1.334 (33,88) dependent on button height, see switch pages.



ORDERING INFORMATION

Use the Selector Charts at the beginning of the section to select a series. Use the pages listed there or referenced here to select a switch.

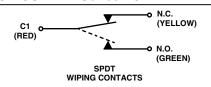
To order epoxy sealed terminals, add the suffix-E to the selected part number as allowed in the chart. *Example: 30-1-E*.

To order the epoxy-potted version with 6-inch wire leads, use the suffix -EW as allowed in the chart. *Example:* 39-1-EW

Available From Your Local Grayhill Distributors. For prices and discounts, contact a local Sales Office, an authorized local Distributor or Grayhill.

Without Options Choice of Button	Standard Part Number Choice of Button Color (see switch pages)	Choices of Options	Length Behind Panel In inches (and millimeters)	
Color (see switch pages)			Standard Switch & Terminals	-EW Style Body
	30-001-A-XX	-E, -EW	1.119 (28,42)	1.172 (29,77)
	30-002-A-XX	-E, -EW	1.132 (28,75)	1.167 (29,64)
	30-015-A-XX	-E, -EW	1.204 (30,58)	1.253 (31,83)
	30-017-A-XX	-E, -EW	Adjustable†	Adjustable†
30-01-01-500-XX	30-1-1-50-XX	-E, -EW	1.100 (27,94)	1.153 (29,29)
30-01-04-500-XX	30-1-4-50-XX	-E, -EW	1.257 (31,93)	1.310 (33,27)
30-05-01-502-XX	30-5-1-52-XX	-E, -EW	0.930 (23,62)	0.983 (24,97)
30-05-04-502-XX	30-5-4-52-XX	-E, -EW	1.130 (28,70)	1.183 (30,05)
	30-601-A-XX	-E, -EW	1.119 (28,42)	1.172 (29,77)
46-01-05-500-XX	46-1-5-50-XX	-E, -EW	1.361 (34,57)	1.428 (36,27)
46-01-07-500-XX	46-1-7-50-XX	-E, -EW	1.451 (36,86)	1.518 (38,56)
46-01-08-500-XX	46-1-8-50-XX	-E	1.381 (35,08)	
46-01-09-500-XX	46-1-9-50-XX	-E	1.381 (35,08)	
46-05-05-502-XX	46-5-5-52-XX	-E, -EW	1.179 (29,95)	1.246 (31,65)
46-05-07-502-XX	46-5-7-52-XX	-E, -EW	1.465 (37,21)	1.532 (38,91)
46-05-08-502-XX	46-5-8-52-XX	-E	1.188 (30,18)	
46-05-09-502-XX	46-5-9-52-XX	-E	1.317 (33,45)	
	46-102-A-XX	-E, -EW	1.417 (35,99)	1.484 (37,69)
	46-111-A-XX	-E, -EW	1.417 (35,99)	1.484 (37,69)
	46-200-A-XX	-E	1.448 (36,78)	
	46-201-A-XX	-E	1.448 (36,78)	

CIRCUITRY: Series 46



^{*}Epoxy potting sleeve enlarges the diameter of the -EW style to 0.300 (7,62).

^{**}Sealed terminal (-E) option is not necessary; terminals have sealed construction.

^{***}Natural Color Button

[†]Adjustable from 1.214 (30,84) to 1.334 (33,88) dependent on button height, see switch pages.



ACCESSORIES

For Pushbutton Switches



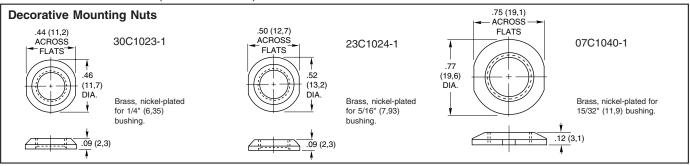


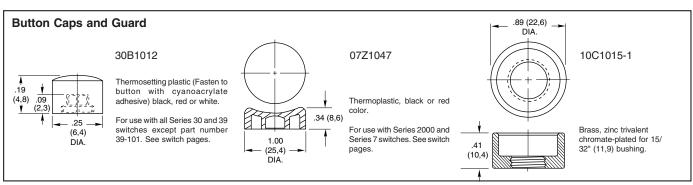


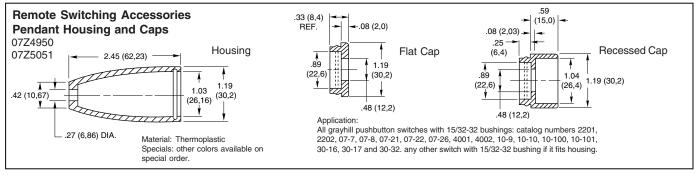
Guard



DIMENSIONS In Inches (and millimeters)







ORDERING INFORMATION:

Mounting Nute Button Cane and Guarde

mounting Nuts, button Caps, and Guards		
Part Number	Color	
114111201	00.0.	
07C1040-1	Decorative Nut	
23C1024	Decorative Nut	
30C1023-1	Decorative Nut	
07Z1047-1 BLK	Black Button Cap	
07Z1047-2 RED	Red Button Cap	
10C1015-1	Button Guard	
30B1012-5	Red Cap	
30B1012-8	White Cap	
30B1012-9	Black Can	

Pendant Housing and Caps

Part Number	Description	
07Z4950 BLK 07Z5051 RED	Red Flat Cap & Housing Black Flat Cap & Housing Red Rcssd Cap & Housing Black Rcssd Cap & Housing	

Sold only as sets of one housing and one cap.

Available from your local Grayhill Distributor.

For prices and discounts, contact a local Sales Office, an authorized local Distributor, or Grayhill.