imall

Chipsmall Limited consists of a professional team with an average of over 10 year of expertise in the distribution of electronic components. Based in Hongkong, we have already established firm and mutual-benefit business relationships with customers from, Europe, America and south Asia, supplying obsolete and hard-to-find components to meet their specific needs.

With the principle of "Quality Parts, Customers Priority, Honest Operation, and Considerate Service", our business mainly focus on the distribution of electronic components. Line cards we deal with include Microchip, ALPS, ROHM, Xilinx, Pulse, ON, Everlight and Freescale. Main products comprise IC, Modules, Potentiometer, IC Socket, Relay, Connector. Our parts cover such applications as commercial, industrial, and automotives areas.

We are looking forward to setting up business relationship with you and hope to provide you with the best service and solution. Let us make a better world for our industry!



Contact us

Tel: +86-755-8981 8866 Fax: +86-755-8427 6832 Email & Skype: info@chipsmall.com Web: www.chipsmall.com Address: A1208, Overseas Decoration Building, #122 Zhenhua RD., Futian, Shenzhen, China



Hardware Guide

Date Modified: April 24, 2012

Part Number	Туре	Mini D Ribbon (MDR) Conn.'s	D Sub Conn.'s	D Ribbon Conn.'s	Shrunk D Ribbon (SDR) Conn.'s	Sheet #	RIA Code
3341-1L ²	Jack Socket Screw		Х	Х		2 of 9	RIA E5 & C3 apply
3341-1S ²	Jack Socket Screw	ĺ	Х	Х			
3341-2	Jack Socket Screw			Х			
3341-3	Jack Socket Screw			Х			
3341-4 ²	Jack Socket Screw	ĺ	Х	Х			
3341-10	Jack Socket Screw	Х					
3341-13	Jack Socket Screw	Х		1		3 of 9	
3341-16	Jack Socket Screw	Х					
3341-17	Jack Socket Screw	Х					
3341-25	Jack Socket Screw	Х		1			
3341-30	Jack Socket Screw	Х				4 of 9	
3341-31	Jack Socket Screw	Х					
3341-32	Jack Socket Screw	Х		1			
3341-35	Jack Socket Screw	Х					
3341-36	Jack Socket Screw	Х					
3342-1 ²	Jack Screw Kits	İ	Х	1		5 of 9	
3342-2 ²	Jack Screw Kits		Х				
3342-3 ²	Jack Screw Kits		Х	Х			
3342-4 ²	Jack Screw Kits		Х	Х			
3344-3	Board Lock Screw	Х					
3344-4	Board Lock Screw	Х					
3344-26	Panel Mount Screw	Х		1		a (a	
3344-38	Panel Mount Screw	Х				6 of 9	
3344-44	Panel Mount Screw	Х					
3344-45	Panel Mount Screw	Х		1			
3475-1	Bail Mount Kits			Х			
3475-4	Bail Mount Kits			Х		7 of 9	
3475-5	Bail Mount Kits			Х			
12600-S-08	Jack Socket Screw			İ	Х		
12600-S-10	Jack Socket Screw			İ	Х		
12600-S-12	Jack Socket Screw			İ	Х	8 of 9	
3344-46	Board Lock Screw			İ	Х		
Mountina h	ardware Guide		Х	1		9 of 9	1

Notes:

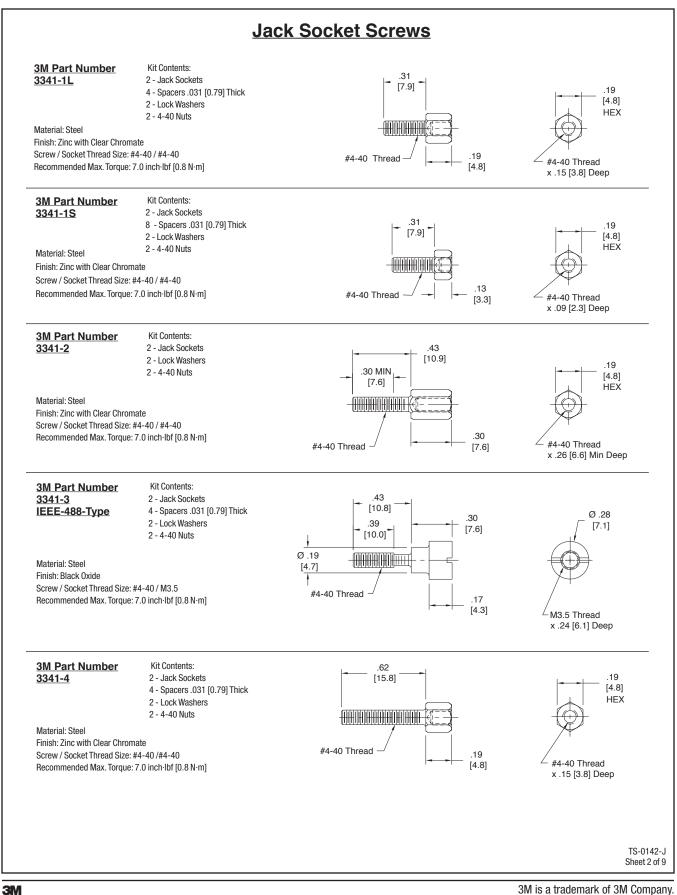
1. Use Table 1 as a guide for selecting the correct mounting hardware.

2. See sheet 9 of 9 for selection guide - 9 to 37 and 50 position D Sub connectors.

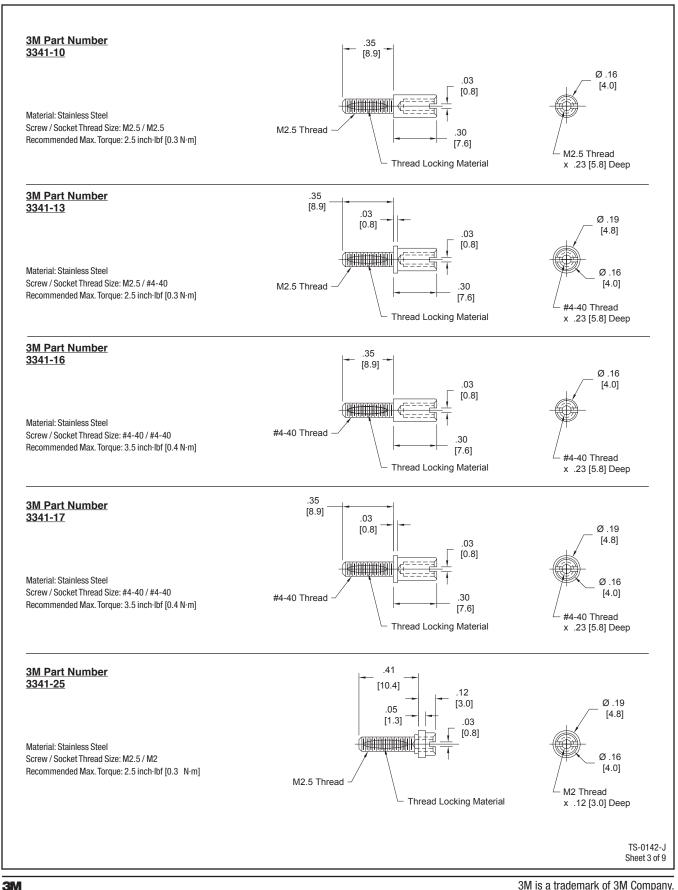
3. See Regulatory Information Appendix (RIA) for chemical compliance information.

TS-0142-J Sheet 1 of 9

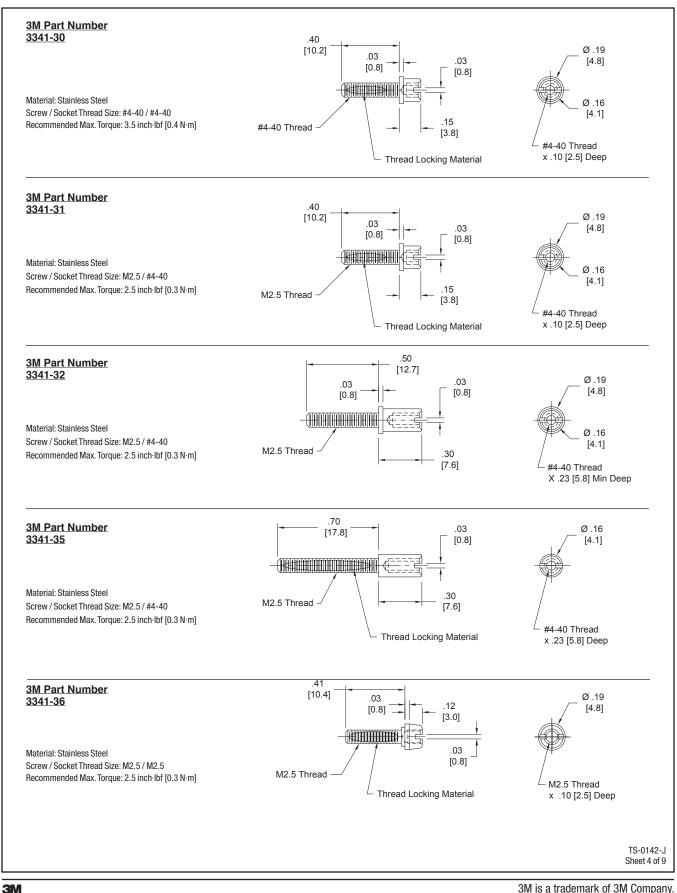
3M Electronic Solutions Division Interconnect Solutions http://www.3Mconnectors.com



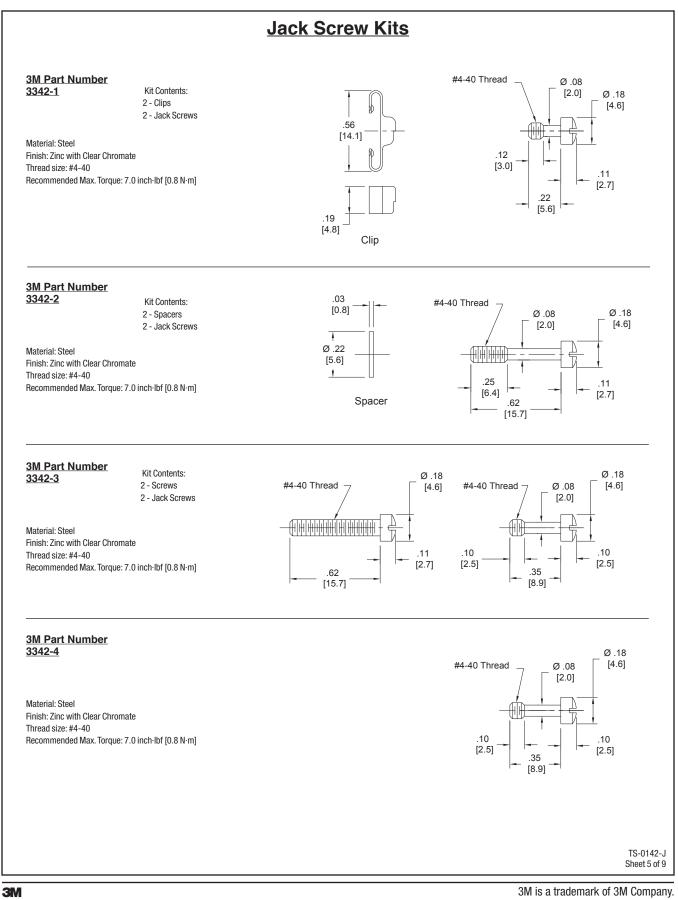
Electronic Solutions Division Interconnect Solutions http://www.3Mconnectors.com



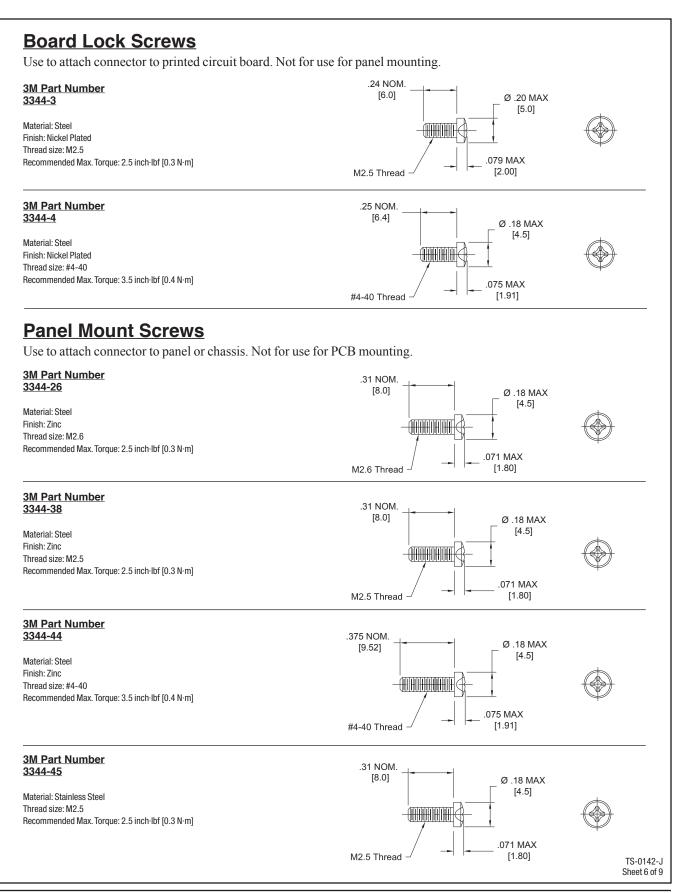
Electronic Solutions Division Interconnect Solutions http://www.3Mconnectors.com



Electronic Solutions Division Interconnect Solutions http://www.3Mconnectors.com

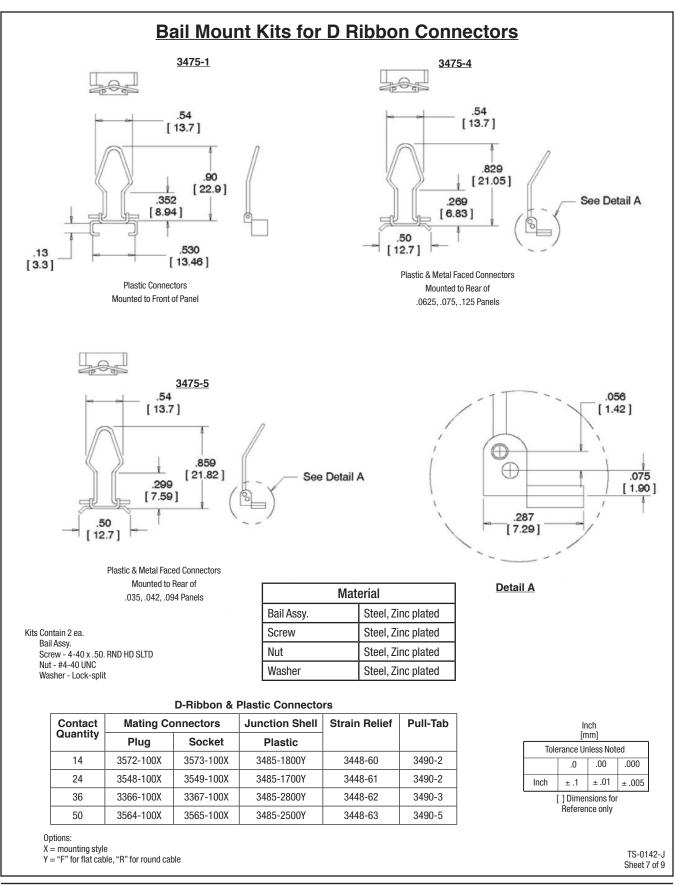


Electronic Solutions Division Interconnect Solutions http://www.3Mconnectors.com

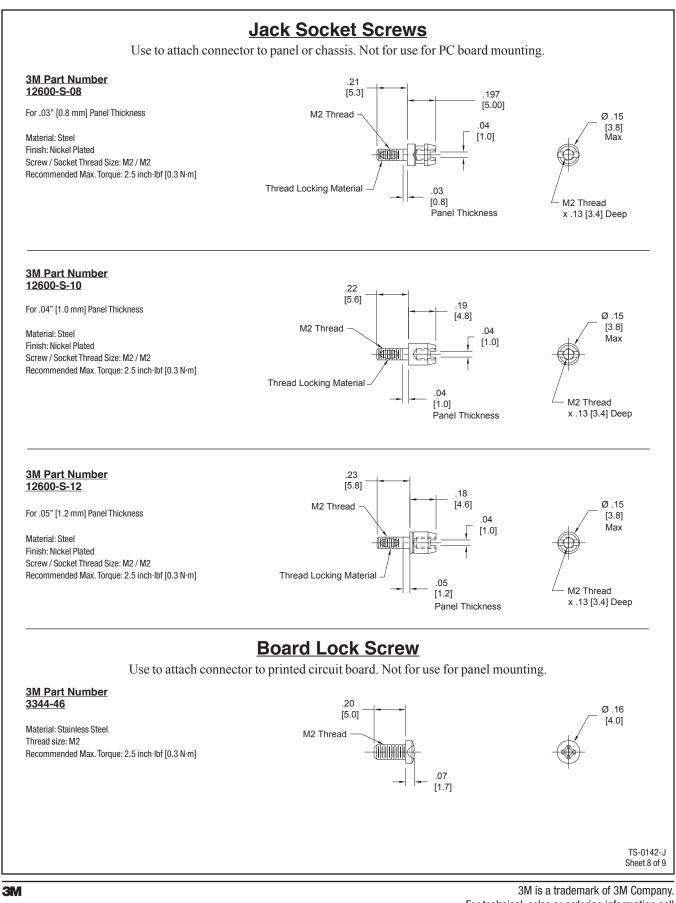


3M Electronic Solutions Division

Interconnect Solutions http://www.3Mconnectors.com



3M Electronic Solutions Division Interconnect Solutions http://www.3Mconnectors.com



Electronic Solutions Division Interconnect Solutions http://www.3Mconnectors.com

D Sub Connectors

Mounting Hardware Guide

Selection Guide - 9 to 37 Position D Sub Connectors

1. To mount a connector to a panel, select the correct Jack Socket Kit from table 1.

- 2. To secure a mating connector to a panel mounted connector, select the correct Jack Screw Kit from table 2.
- 3. To secure two connectors together in a mid-span application where no panel exists, select both the Jack Socket Kit and Jack Screw Kit from table 2.

Panel Mounted Connectors Jack Socket Kits								
Panel	Front I	Mount	Rear Mount					
Thickness	Kit	Spacers	Kit	Spacers				
1/16	3341-1L	2	3341-1L	0				
3/32	3341-1L	2	3341-1S	1				
1/8	3341-4	2	3341-1S	0				

Note: Spacers Placed Under Head of Jack Sockets

Junction	Connectors with Junction Shells						
Shell	Jack Screw Kit	Spacers	Jack Socket Kit				
	3342-1		3341-1L				
3485-2X00	3342-2	2	3341-4				
3357-41XX	3342-2	2	3341-4				
3357-51XX	3342-2	2	3341-4				
3357-65XX	3342-x Supplied		3341-4				
3357-92XX	3342-x Supplied	3341-1L					

Notes:

1. Jack Sockets used for MidSpan Applications.

2. Spacers Placed Under Head of Jack Screws.

Selection Guide - 50 Position D Sub Connectors See TS-0034 Socket and TS-0035 Plug.

Mounting Options Using 3357-9250 Junction Shell & 3505-62 Latch Bracket. See TS-0245.

Front Panel Mounted Connectors: Connectors not designed for this application

Rear Panel Mounted Connectors:

1/16" Panel:1 Spacer Latch Bracket and Panel 3/32" Panel:No Spacers.

>3/32" Panel:Latch Bracket not designed for these applications.

Mid-Span Applications: Mount Latch Bracket directly to either the Plug or Socket Connector.

TS-0142-J Sheet 9 of 9

Electronic Solutions Division Interconnect Solutions http://www.3Mconnectors.com

3M

Important Notice

All statements, technical information, and recommendations related to 3M's products are based on information believed to be reliable, but the accuracy or completeness is not guaranteed. Before using this product, you must evaluate it and determine if it is suitable for your intended application. You assume all risks and liability associated with such use. Any statements related to the product which are not contained in 3M's current publications, or any contrary statements contained on your purchase order shall have no force or effect unless expressly agreed upon, in writing, by an authorized officer of 3M.

Warranty; Limited Remedy; Limited Liability.

This product will be free from defects in material and manufacture for a period of one (1) year from the time of purchase. **3M MAKES NO OTHER WARRANTIES INCLUDING, BUT NOT LIMITED TO, ANY IMPLIED WARRANTY OF MERCHANTABILITY OR FITNESS FOR A PARTICULAR PURPOSE.** If this product is defective within the warranty period stated above, your exclusive remedy shall be, at 3M's option, to replace or repair the 3M product or refund the purchase price of the 3M product. Except where prohibited by law, 3M will not be liable for any indirect, special, incidental or consequential loss or damage arising from this 3M product, regardless of the legal theory asserted.



3M Electronics Solutions Division 6801 River Place Blvd. Austin, TX 78726-9000 U.S.A. 1-800-225-5373 www.3Mconnectors.com

Please recycle. Printed in USA. © 3M 2012. All rights reserved. RIA-2217B-E

3M is a trademark of 3M Company.