imall

Chipsmall Limited consists of a professional team with an average of over 10 year of expertise in the distribution of electronic components. Based in Hongkong, we have already established firm and mutual-benefit business relationships with customers from, Europe, America and south Asia, supplying obsolete and hard-to-find components to meet their specific needs.

With the principle of "Quality Parts, Customers Priority, Honest Operation, and Considerate Service", our business mainly focus on the distribution of electronic components. Line cards we deal with include Microchip, ALPS, ROHM, Xilinx, Pulse, ON, Everlight and Freescale. Main products comprise IC, Modules, Potentiometer, IC Socket, Relay, Connector. Our parts cover such applications as commercial, industrial, and automotives areas.

We are looking forward to setting up business relationship with you and hope to provide you with the best service and solution. Let us make a better world for our industry!



Contact us

Tel: +86-755-8981 8866 Fax: +86-755-8427 6832 Email & Skype: info@chipsmall.com Web: www.chipsmall.com Address: A1208, Overseas Decoration Building, #122 Zhenhua RD., Futian, Shenzhen, China



34 THE **Vishay Spectrol**

Ten Turns Servo or Bushing Mount Hall Effect Sensor in Size 09 (22.2 mm)



www.vishay.com

QUICK REFERENCE DATA				
Sensor type	Multi Turn ROTATIONAL, hall effect			
Output type	Wires or rear turrets			
Market appliance	Industrial			
Dimensions	7/8" (22.2 mm)			

FEATURES

- All electrical angles available up to: 3600°
- Accurate linearity down to: ± 0.5 % RoHS • Very long life: 50M cycles for servo, 10M cycles COMPLIANT for bushing
- Non contacting technology: Hall effect; true power on sensor
- · Model dedicated to applications requiring long life
- Material categorization: For definitions of compliance please see www.vishay.com/doc?99912

ELECTRICAL SPECIFICATIONS				
PARAMETER	STANDARD	SPECIAL		
Electrical angle	10 turns 3600°	Any other angle upon request		
Linearity	±1%	± 0.5 %		
Supply voltage	5 V _{DC} ± 10 %	Other upon request		
Supply current	< 16 mA for single	< 32 mA for redundant		
Output signal	Analog ratiometric 1 % to 99 % of V _{supply} (other on request) or PWM 1 kHz, 10 % to 90 % duty cycle or SPI binary on 5 V or binary on 3.3 V			
Over voltage protection	+ 20 V _{DC}			
Reverse voltage protection	- 10 V _{DC}			
Load resistance recommended	Min. 1 k Ω for analog output and PWM output			
Hysteresis static	10° on drive shaft			

MECHANICAL SPECIFICATIONS		
PARAMETER		
Mechanical travel	3600° continuous	
Bearing type	A sleeve bearing for bushing model/2 ball bearings for servo model	
Standard	IP 50; other on request	
Resolution	12 bits for analog and PWM, 14 bits for SPI	

ORDERING INFORMATION/DESCRIPTION									
34 THE	В	1	Α	Т	Α	2S22	XXXX	BO 1	e1
MODEL	MOUNTING TYPE	NUMBER OF SIGNALS	LINEARITY	OUTPUT TYPE	OUTPUT SIGNAL	SHAFT TYPE	SPECIAL REQUEST	PACKAGING	LEAD FINISH
	B: Bushing S: Servo	1: Single 2: Redundant	A: ± 1 % B: ± 0.5 %	T: Turrets Z: Custom W: Wires	A: Analog CW B: Analog CCW C: PWM CW D: PWM CCW E: SPI CW ⁽¹⁾ F: SPI CW ⁽¹⁾ G: Analog inverted slope H: PWM inverted slope ⁽¹⁾ Z: Other output	2: 3.175 mm 9: Special P: Plain S: Slotted Z: Other type		Box of 1 piece	
	Shaft length from mounting face standard: 22 mm								

Note

⁽¹⁾ SPI output \rightarrow output type: Wires

SAP PART N	SAP PART NUMBERING GUIDELINES						
34 THE	S	2	В	Т	С	2P12	XXXX
MODEL	SERVO TYPE	2 OUTPUT SIGNALS	LINEARITY	OUTPUT TYPE	OUTPUT SIGNAL	SHAFT TYPE	SPECIAL REQUEST
			B: ± 0.5 %				
Revision: 25-Jul-12			-			Docume	ent Number: 57114

Revision: 25-Jul-12

For technical questions, contact: sferprecisionpot@vishay.com

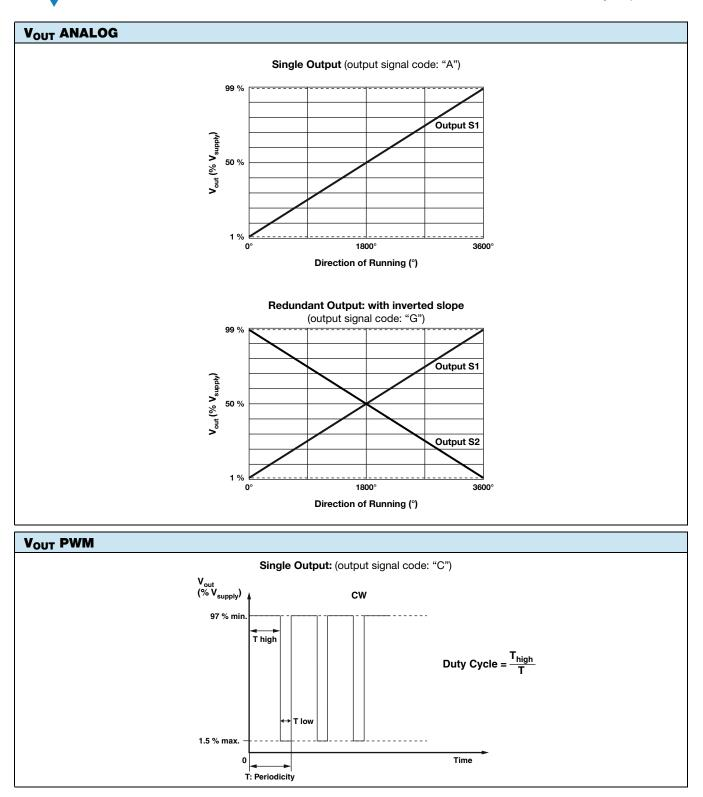
Document Number: 5/114

THIS DOCUMENT IS SUBJECT TO CHANGE WITHOUT NOTICE. THE PRODUCTS DESCRIBED HEREIN AND THIS DOCUMENT ARE SUBJECT TO SPECIFIC DISCLAIMERS, SET FORTH AT www.vishay.com/doc?91000

www.vishay.com

34 THE

Vishay Spectrol



VOUT SPI

Notice on demand

Output signal code: "E" if CW (single or redundant identical) Output signal code: "F" if CCW (single or redundant identical) Output signal code: "K" if CW (if redundant but inverted slope)

2

Document Number: 57114



Vishay Spectrol

MECHANICAL SPECIFICATIONS			
PARAMETER	STANDARD SPECIAL		
Mounting type	Servo mounting type or bushing mount (delivered with nut and washer)		
Housing	Anodized aluminum		
Shaft guiding	2 ball bearings for servo and sleeve bearing for bushing		
Shaft	Stainless steel Ø 3.175 Other on request		
Outputs	Turrets Other on request		
Mechanical travel	3600° and no stop		

ENVIRONMENTAL SPECIFICATIONS				
Operating temperature range	- 40 °C; + 85 °C			
Life	> 10M of cycles for bushing> 50M of cycles for servo			
Rotational speed (max.)	1200 rpm			
Immunity to radiated electromagnetic disturbances	200 V/m 150 kHz/1 GHz, IEC 62132-2 part 2 (level A)			
Immunity to power frequency magnetic field	200 A/m 50 Hz/60 Hz, EN 61000-4-8 (level A)			
Radiated electromagnetic emissions	30 MHz/1 GHz < 30 dBµV/m, EN 61000-6-4 (level A)			
Electrostatic discharges	Contact discharges: ± 4 kV Air discharges: ± 8 kV, EN 61000-4-2			
Sine vibration on 3 axes	1.5 mm or 20 <i>g</i> from 10 Hz to 2000 Hz			
Mechanical shocks on 3 axes	50 g, 11 ms, half sine			

3

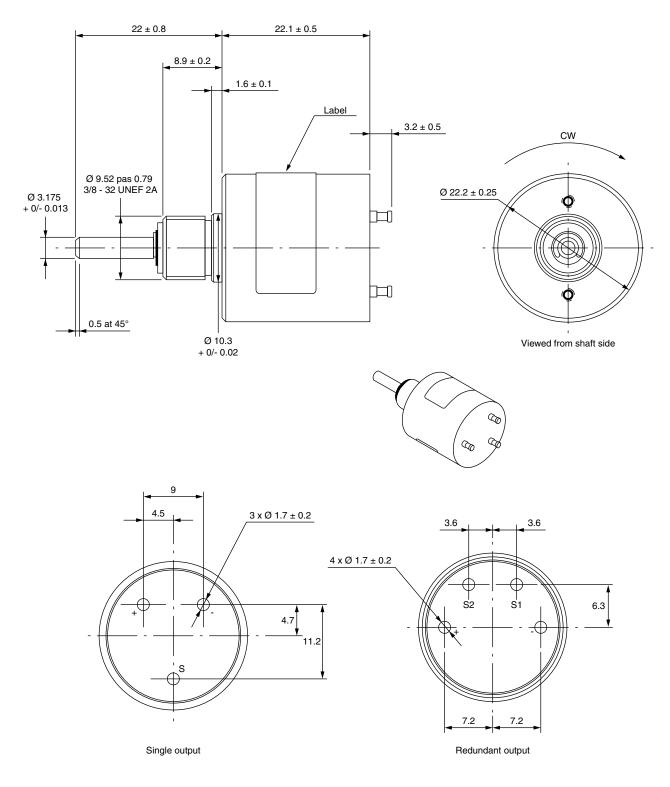
For technical questions, contact: sferprecisionpot@vishay.com THIS DOCUMENT IS SUBJECT TO CHANGE WITHOUT NOTICE. THE PRODUCTS DESCRIBED HEREIN AND THIS DOCUMENT ARE SUBJECT TO SPECIFIC DISCLAIMERS, SET FORTH AT www.vishay.com/doc?91000



Vishay Spectrol

DIMENSIONS in millimeters

Drawing for bushing mount type: 34THEB...



4 For technical questions, contact: <u>sferprecisionpot@vishay.com</u>

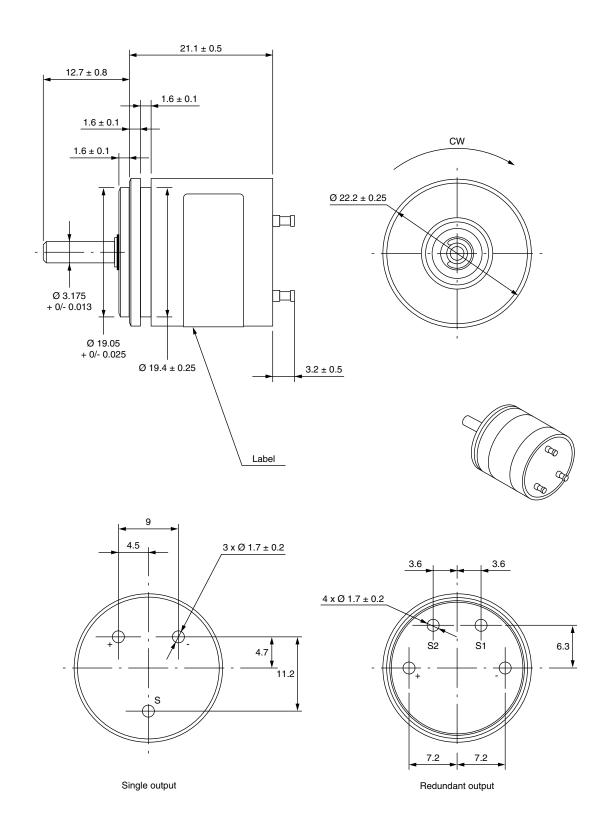
THIS DOCUMENT IS SUBJECT TO CHANGE WITHOUT NOTICE. THE PRODUCTS DESCRIBED HEREIN AND THIS DOCUMENT ARE SUBJECT TO SPECIFIC DISCLAIMERS, SET FORTH AT www.vishay.com/doc?91000



Vishay Spectrol

DIMENSIONS in millimeters

Drawing for servo mount type: 34THES...

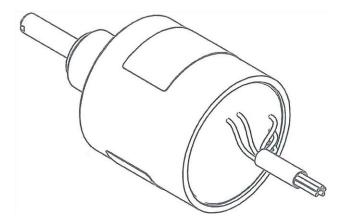


5 For technical questions, contact: <u>sferprecisionpot@vishay.com</u>

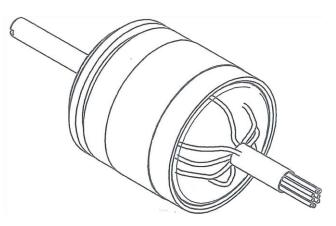
WISHAY. www.vishay.com

BUSHING AND SERVO TYPES

Output by wires for output signal "SPI" single and redundant



SINGLE SPI OUTPUT (servo and bushing)				
WIRE COLOR OUTPUT				
Yellow	GND (-)			
Red	MOSI			
Green	V _{CC} (+)			
White	SS			
Blue	SCLK			



REDUNDANT SPI OUTPUT (servo and bushing)				
WIRE COLOR	OUTPUT			
Black	V-			
Red	V+			
Yellow	O/I 1			
Blue	CLK 1			
White	/SS 1			
Green	O/I 2			
Violet	CLK 2			
Grey	/SS 2			

THIS DOCUMENT IS SUBJECT TO CHANGE WITHOUT NOTICE. THE PRODUCTS DESCRIBED HEREIN AND THIS DOCUMENT ARE SUBJECT TO SPECIFIC DISCLAIMERS, SET FORTH AT www.vishay.com/doc?91000



Vishay

Disclaimer

ALL PRODUCT, PRODUCT SPECIFICATIONS AND DATA ARE SUBJECT TO CHANGE WITHOUT NOTICE TO IMPROVE RELIABILITY, FUNCTION OR DESIGN OR OTHERWISE.

Vishay Intertechnology, Inc., its affiliates, agents, and employees, and all persons acting on its or their behalf (collectively, "Vishay"), disclaim any and all liability for any errors, inaccuracies or incompleteness contained in any datasheet or in any other disclosure relating to any product.

Vishay makes no warranty, representation or guarantee regarding the suitability of the products for any particular purpose or the continuing production of any product. To the maximum extent permitted by applicable law, Vishay disclaims (i) any and all liability arising out of the application or use of any product, (ii) any and all liability, including without limitation special, consequential or incidental damages, and (iii) any and all implied warranties, including warranties of fitness for particular purpose, non-infringement and merchantability.

Statements regarding the suitability of products for certain types of applications are based on Vishay's knowledge of typical requirements that are often placed on Vishay products in generic applications. Such statements are not binding statements about the suitability of products for a particular application. It is the customer's responsibility to validate that a particular product with the properties described in the product specification is suitable for use in a particular application. Parameters provided in datasheets and/or specifications may vary in different applications and performance may vary over time. All operating parameters, including typical parameters, must be validated for each customer application by the customer's technical experts. Product specifications do not expand or otherwise modify Vishay's terms and conditions of purchase, including but not limited to the warranty expressed therein.

Except as expressly indicated in writing, Vishay products are not designed for use in medical, life-saving, or life-sustaining applications or for any other application in which the failure of the Vishay product could result in personal injury or death. Customers using or selling Vishay products not expressly indicated for use in such applications do so at their own risk. Please contact authorized Vishay personnel to obtain written terms and conditions regarding products designed for such applications.

No license, express or implied, by estoppel or otherwise, to any intellectual property rights is granted by this document or by any conduct of Vishay. Product names and markings noted herein may be trademarks of their respective owners.

Material Category Policy

Vishay Intertechnology, Inc. hereby certifies that all its products that are identified as RoHS-Compliant fulfill the definitions and restrictions defined under Directive 2011/65/EU of The European Parliament and of the Council of June 8, 2011 on the restriction of the use of certain hazardous substances in electrical and electronic equipment (EEE) - recast, unless otherwise specified as non-compliant.

Please note that some Vishay documentation may still make reference to RoHS Directive 2002/95/EC. We confirm that all the products identified as being compliant to Directive 2002/95/EC conform to Directive 2011/65/EU.

Vishay Intertechnology, Inc. hereby certifies that all its products that are identified as Halogen-Free follow Halogen-Free requirements as per JEDEC JS709A standards. Please note that some Vishay documentation may still make reference to the IEC 61249-2-21 definition. We confirm that all the products identified as being compliant to IEC 61249-2-21 conform to JEDEC JS709A standards.