# imall

Chipsmall Limited consists of a professional team with an average of over 10 year of expertise in the distribution of electronic components. Based in Hongkong, we have already established firm and mutual-benefit business relationships with customers from, Europe, America and south Asia, supplying obsolete and hard-to-find components to meet their specific needs.

With the principle of "Quality Parts, Customers Priority, Honest Operation, and Considerate Service", our business mainly focus on the distribution of electronic components. Line cards we deal with include Microchip, ALPS, ROHM, Xilinx, Pulse, ON, Everlight and Freescale. Main products comprise IC, Modules, Potentiometer, IC Socket, Relay, Connector. Our parts cover such applications as commercial, industrial, and automotives areas.

We are looking forward to setting up business relationship with you and hope to provide you with the best service and solution. Let us make a better world for our industry!



## Contact us


Tel: +86-755-8981 8866 Fax: +86-755-8427 6832 Email & Skype: info@chipsmall.com Web: www.chipsmall.com Address: A1208, Overseas Decoration Building, #122 Zhenhua RD., Futian, Shenzhen, China





# 306/316/356 SERIES CORDEDGE

Card Edge Connector 0.156" (3.96mm) Pitch



#### **FEATURES:**

- .156" (3.96mm) Contact Spacing with Single Centreline Row
- Accepts .062" (1.57mm) Nominal Thickness P.C. Board
- Low Profile Insulator Body, .460" (11.68mm)
- Contact Termination Options include P.C. Tail & Wire Hole
- Large Variety of Mounting Options
- Accepts between Contact and In-Contact Polarizing Keys
- Pre-assembled Card Guides are available
- RoHS Compliant & UL Recognize

#### **Specifications:**

UL 94V-0 Thermoplastic Polyester			
Copper Alloy			
old Plating on mating area and Tin Plating on tails with Nickel underplating all over			
5 Amperes			
10 milliohms maximum			
1800 VAC rms at sea level between adjacent contacts			
5000 Megohms minimum			
-40°C to +105°C			
16oz (4.45N) maximum per contact pair when tested with .070" (1.78mm) thick gauge			
1oz (0.28N) minimum per contact pair when tested with .054" (1.37mm) thick gauge			

Example Part Number:	306-022-521-178
Series	
Total Number of Contacts	.
Contact Code	
Mounting Options	
Total Number of Contacts:	Contact Rows

Contact Code		<b>Description &amp; Tail Size</b>	Tail Length "G"
500	Wire Hole	.087 x .015 (2.21 x 0.38)	.282 (7.16)
520	P.C. Tail	.046 x .015 (1.17 x 0.38)	.213 (5.41)
521	P.C. Tail	.037 x .015 (0.94 x 0.38)	.125 (3.18)

Mounting Options:	Description
101	No Mounting Lug
102	Ø.128" (Ø3.25mm) Mounting Holes
103	Ø.116" (Ø2.95mm) I.D. Floating Eyelets
104	Ø.156" (Ø3.96mm) Mounting Holes
107	M3-0.5 Metric Threaded Inserts
108	#4-40 Unified Threaded Inserts
112	Ø.128" (Ø3.25mm) Side Mounting Holes
158	.468" (11.89mm) Offset Card Guides
168	.344 (8.74) Offset Card Guides
178	In-Line Card Guides

Series:	Insulator Color Card Slot Leng			
306	Green	Standard Length per MIL-C-21097		
316	Green	.020"(0.51mm) Shorter than Standard		
356	Black	Standard Length per MIL-C-21097		

#### **Ordering Code Notes:**

All connector sizes up to 43 contacts dual row are available upon request.
For contacts with overall tin plating, change the first digit of the contact code from 5 to 4.

3) 5) For details of the mounting options refer to next pages.





BETWEEN CONTACT POLARIZING KEY P/N 306-240-318

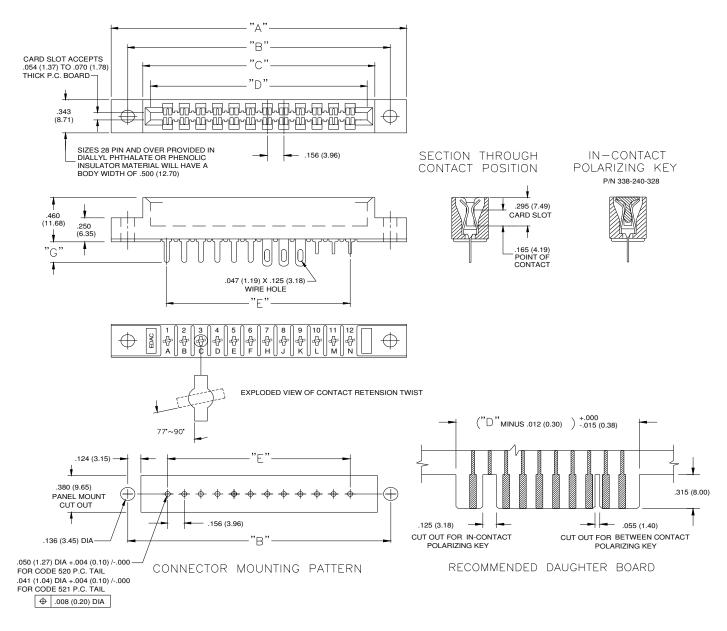




### 306/316/356 SERIES

Card Edge Connector 0.156" (3.96mm) Pitch

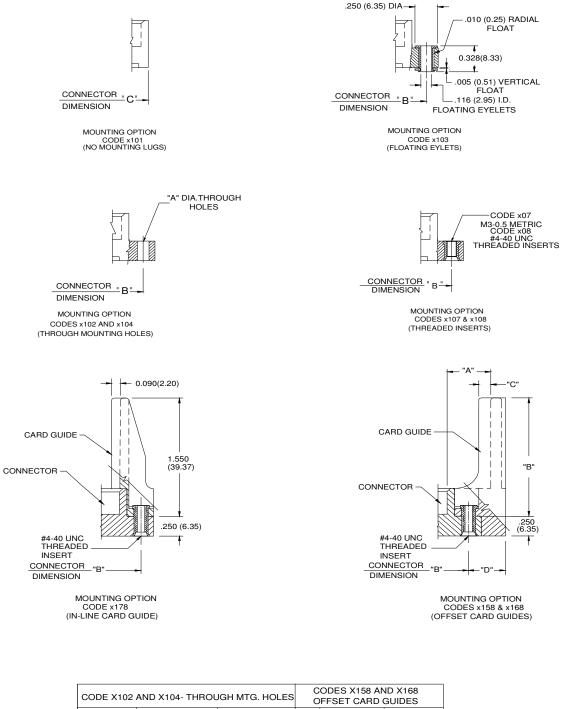
COLUE



NUMBER OF		Δ"		в"	"C"		"D"				"F"	
CONTACTS	А		В		L. L.		306,356		06,356 316			C
Single	inch	mm	Inch	mm	Inch	mm	Inch	mm	Inch	mm	Inch	mm
6	1.842	46.79	1.532	38.91	1.246	31.65	1.100	27.94	1.080	27.43	0.780	19.81
8	2.154	54.71	1.844	46.84	1.558	39.57	1.412	35.86	1.392	35.36	1.092	27.74
10	2.466	62.64	2.156	54.76	1.87	47.50	1.724	43.79	1.704	43.28	1.404	35.66
12	2.778	70.56	2.468	62.69	2.182	55.42	2.036	51.71	2.016	51.21	1.716	43.59
15	3.246	82.45	2.936	74.57	2.65	67.31	2.504	63.60	2.484	63.09	2.184	55.47
18	3.714	94.34	3.404	86.46	3.118	79.20	2.972	75.49	2.952	74.98	2.652	67.36
22	4.338	110.19	4.028	102.31	3.742	95.05	3.596	91.34	3.576	90.83	3.276	83.21
25	4.806	122.07	4.496	114.20	4.21	106.93	4.064	103.23	4.044	102.72	3.744	95.10
28	5.274	133.96	4.964	126.09	4.678	118.82	4.532	115.11	4.512	114.60	4.212	106.98
30	5.586	141.88	5.276	134.01	4.99	126.75	4.844	123.04	4.824	122.53	4.524	114.91
36	6.522	165.66	6.212	157.78	5.926	150.52	5.780	146.81	5.760	146.30	5.460	138.68
40	7.146	181.51	6.836	173.63	6.55	166.37	6.404	162.66	6.384	162.15	6.084	154.53
43	7.614	193.40	7.304	185.52	7.018	178.26	6.872	174.55	6.852	174.04	6.552	166.42



### 306/316/356 SERIES CordEDGE Card Edge Connector 0.156" (3.96mm) Pitch



			OFFSET CARD GUIDES			
	CODE X102	CODE X104		CODE X158	CODE X168	
"A" DIA.	0.128(3.25)	0.156(3.96)	"A"	0.468(11.89)	0.344(8.74)	
CODE X107 AND X108- THREADED INSERTS			"B"	2.755(69.98)	2.505(63.63)	
	CODE X107	CODE X108	"C"	0.125(3.18)	0.060(1.52)	
INSERT	M3-0.5(METRIC)	#4-40 UNC	"D"	0.423(10.74)	0.242(6.15)	