

Chipsmall Limited consists of a professional team with an average of over 10 year of expertise in the distribution of electronic components. Based in Hongkong, we have already established firm and mutual-benefit business relationships with customers from, Europe, America and south Asia, supplying obsolete and hard-to-find components to meet their specific needs.

With the principle of "Quality Parts, Customers Priority, Honest Operation, and Considerate Service", our business mainly focus on the distribution of electronic components. Line cards we deal with include Microchip, ALPS, ROHM, Xilinx, Pulse, ON, Everlight and Freescale. Main products comprise IC, Modules, Potentiometer, IC Socket, Relay, Connector. Our parts cover such applications as commercial, industrial, and automotives areas.

We are looking forward to setting up business relationship with you and hope to provide you with the best service and solution. Let us make a better world for our industry!



Contact us

Tel: +86-755-8981 8866 Fax: +86-755-8427 6832

Email & Skype: info@chipsmall.com Web: www.chipsmall.com

Address: A1208, Overseas Decoration Building, #122 Zhenhua RD., Futian, Shenzhen, China










307/357 SERIES



Card Edge Connector 0.156" (3.96mm) Pitch



FEATURES

- 0.156" (3.96mm) Contact Spacing by 0.200" (5.08mm) Row
- Accepts .062" (1.57mm) Nominal Thickness P.C. Board
- Low Profile Insulator Body, 0.460" (11.68mm)
- Contact Termination Options include P.C. Tail, Wire Hole, Wire Wrap, 90° and Extender Board Bends
- Single or Dual Row Configurations
- Large Variety of Mounting Options
- Accepts between Contact and In-Contact Polarizing Keys
- Pre-assembled Card Guides are available
- RoHS Compliant UL Recognized

Specifications:

Insulator Material	UL 94V-0 Thermoplastic Polyester
Contact Material	Copper Alloy
Contact Plating	Gold Plating on mating area and Tin Plating on tails with Nickel underplating all over
Current Rating	5A Continuous
Contact Resistance	10 milliohms maximum
Withstand Voltage	1800VAC rms at sea level between adjacent contacts
Insulation Resistance	5000 Megohms minimum
Operating Temperature	Operating Temperature: -40°C to +105°C
Insertion Force	16oz (4.45N) maximum per contact pair when tested with .070" (1.78mm) thick gauge
Withdrawal Force	1oz (0.28N) minimum per contact pair when tested with .054" (1.37mm) thick gauge

Example Part Number 307-044-520-202

Series		
Total Number of Contacts		
Contact Code		
Contact Rows		
Mounting Options		

Series:	Insulator Color			
307	Thermoplastic Polyester, Green			
357	Thermoplastic Polyester, Black			
Total Number of Contacts:	Contact Rows			
006, 007, 044	Single Row			
012, 014, 088	Dual Row			

012, 014, 088	Dual Row
Contact Rows :	
1	Single Row (Single Readout Flush Mounting Lugs)
2	Dual Row (Dual Readout Flush Mounting Lugs)

Mounting Options:	Description
01	No Mounting Lug
02	Ø.128" (Ø3.25mm) Mounting Holes
03	Ø.116" (Ø2.95mm) I.D. Floating Eyelets
04	Ø.156" (Ø3.96mm) Mounting Holes
07	M3-0.5 Metric Threaded Inserts
08	#4-40 Unified Threaded Inserts
12	Ø.128" (Ø3.25mm) Side Mounting Holes
58	.468" (11.89mm) Offset Card Guides
68	.344" (8.74mm) Offset Card Guides
78	In-Line Card Guides

			<u> </u>
Cont	act Code	Description & Tail Size	Tail Length "G"
	Single	Row Contacts - Read One Side of Dau	ighter Board
505	Wire Hole	.087 x .013 (2.21 x 0.33)	.282 (7.16)
525	P.C. Tail	.046 x .013 (1.17 x 0.33)	.213 (5.41)
527	P.C. Tail	.046 x .013 (1.17 x 0.33)	.358 (9.09)
531	P.C. Tail	.023 x .013 (0.58 x 0.33)	.213 (5.41)
545	Wire Wrap	.046 x .013 (1.17 x 0.33)	.708 (17.98)
547	Wire Wrap	.046 x .013 (1.17 x 0.33)	.520 (13.21)
558	90 DEGREE B	END (CODE 545 CONTACTS)	
559	90 DEGREE B	END (CODE 527 CONTACTS)	
	Single	Row Contacts - Read Both Sides of Da	ughter Board
501	Wire Hole	.089 x .014 (2.29 x 0.36)	.213 (5.41)
521	P.C. Tail	.046 x .014 (1.17 x 0.36)	.213 (5.41)
541	Wire Wrap	.046 x .014 (1.17 x 0.36)	.495 (12.57)
553	90 DEGREE B	END (CODE 521 CONTACTS)	
554	90 DEGREE B	END (CODE 501 CONTACTS)	
557	90 DEGREE B	END (CODE 541 CONTACTS)	
	Dual I	Row Contacts - Read Both Sides of Daเ	ighter Board
500	Wire Hole	.087 x .013 (2.21 x 0.33)	.282 (7.16)
520	P.C. Tail	.046 x .013 (1.17 x 0.33)	.213 (5.41)
522	P.C. Tail	.046 x .013 (1.17 x 0.33)	.358 (9.09)
524	P.C. Tail	.023 x .013 (0.58 x 0.33)	.213 (5.41)
540	Wire Wrap	.046 x .013 (1.17 x 0.33)	.708 (17.98)
542	Wire Wrap	.046 x .013 (1.17 x 0.33)	.520 (13.21)
555	.062 EXTEND	ER BOARD BEND (CODE 500 CONTACTS	5)
556	.062 EXTEND	ER BOARD BEND (CODE 520 CONTACTS	5)
558	90 DEGREE B	END (CODE 522 AND 540 CONTACTS)	
559	90 DEGREE B	END (CODE 522 AND 540 CONTACTS)	
560	.062 EXTEND	ER BOARD BEND (CODE 522 CONTACTS	5)
Ord	ering Code	e Notes:	
	_		

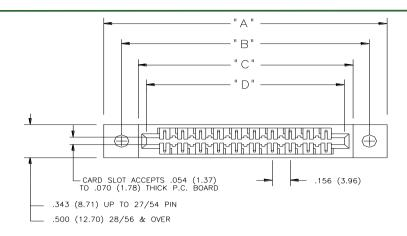
- 1) All connector sizes up to 44 contacts single row / 88 contacts dual row are available upon request.
- 2) For contacts with overall tin plating, change the first digit of the contact code from 5 to 4
- 3) For details of the extender board and 90 degree bends refer to next pages.
- 4) For details of the mounting options refer to next pages.



307/357 SERIES

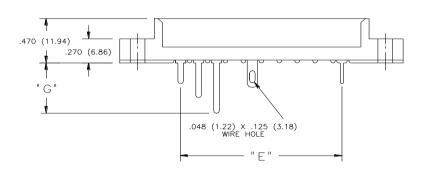


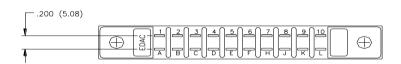
Card Edge Connector 0.156" (3.96mm) Pitch

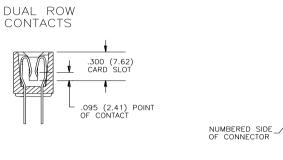


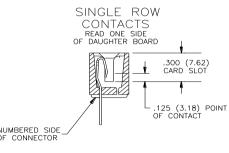


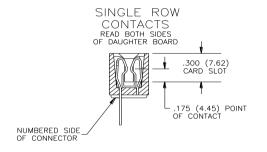


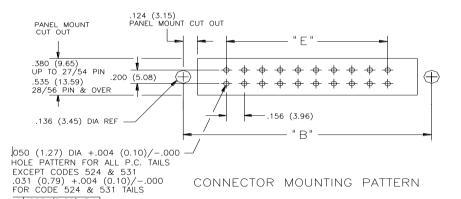


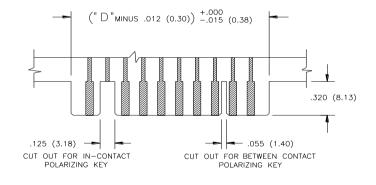












RECOMMENDED DAUGHTER BOARD

NUMBER OF CONTACTS		"A"		"	"B"		"C"		"D"		"E"	
Single	Double	Inch	mm	Inch	mm	Inch	mm	Inch	mm	Inch	mm	
6	12	1.842	46.79	1.532	38.91	1.246	31.65	1.100	27.94	0.780	19.83	
8	16	2.154	54.71	1.844	46.84	1.558	39.57	1.412	35.86	1.092	27.7	
10	20	2.466	62.64	2.156	54.76	1.870	47.50	1.724	43.79	1.404	35.6	
12	24	2.778	70.56	2.468	62.69	2.182	55.42	2.036	51.71	1.716	43.5	
15	30	3.246	82.45	2.936	74.57	2.650	67.31	2.504	63.60	2.184	55.4	
18	36	3.714	94.34	3.404	86.46	3.118	79.20	2.972	75.49	2.652	67.3	
20	40	4.026	102.26	3.716	94.39	3.430	87.12	3.284	83.41	2.964	75.2	
22	44	4.338	110.19	4.028	102.31	3.742	95.05	3.596	91.34	3.276	83.2	
25	50	4.806	122.07	4.496	114.20	4.210	106.93	4.064	103.23	3.744	95.1	
28	56	5.274	133.96	4.964	126.09	4.678	118.82	4.532	115.11	4.212	106.9	
30	60	5.586	141.88	5.276	134.01	4.990	126.75	4.844	123.04	4.524	114.9	
36	72	6.522	165.66	6.212	157.78	5.926	150.52	5.780	146.81	5.460	138.6	
43	86	7.614	193.40	7.304	185.52	7.018	178.26	6.872	174.55	6.552	166.4	
44	88	7.770	197.36	7.460	189.48	7.174	182.22	7.028	178.51	6.708	170.3	

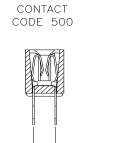
⊕.008 (0.20) DIA



307/357 SERIES



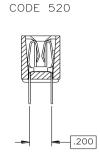
Card Edge Connector 0.156" (3.96mm) Pitch



.200

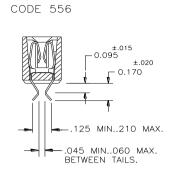
CONTACT

CODE 558



CONTACT

CODE 555



R0.120~0.180

R0.050

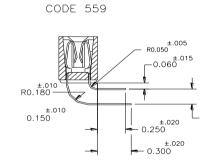
R0.062

R0.062

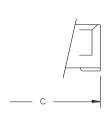
*.015

0.062

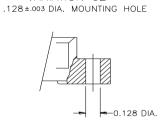
*.025



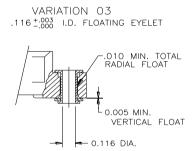
CONTACT

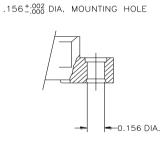


VARIATION 01



VARIATION 02





VARIATION 04

VARIATIONS 07 AND 08
THREADED INSERT

M3-0.5 THREADED INSERT OR

4-40 UNC THREADED INSERT

