

Chipsmall Limited consists of a professional team with an average of over 10 year of expertise in the distribution of electronic components. Based in Hongkong, we have already established firm and mutual-benefit business relationships with customers from, Europe, America and south Asia, supplying obsolete and hard-to-find components to meet their specific needs.

With the principle of "Quality Parts, Customers Priority, Honest Operation, and Considerate Service", our business mainly focus on the distribution of electronic components. Line cards we deal with include Microchip, ALPS, ROHM, Xilinx, Pulse, ON, Everlight and Freescale. Main products comprise IC, Modules, Potentiometer, IC Socket, Relay, Connector. Our parts cover such applications as commercial, industrial, and automotives areas.

We are looking forward to setting up business relationship with you and hope to provide you with the best service and solution. Let us make a better world for our industry!



### Contact us

Tel: +86-755-8981 8866 Fax: +86-755-8427 6832

Email & Skype: info@chipsmall.com Web: www.chipsmall.com


Address: A1208, Overseas Decoration Building, #122 Zhenhua RD., Futian, Shenzhen, China







# Series 43000 .4375" (11.11mm) Center-to-Center Spacing





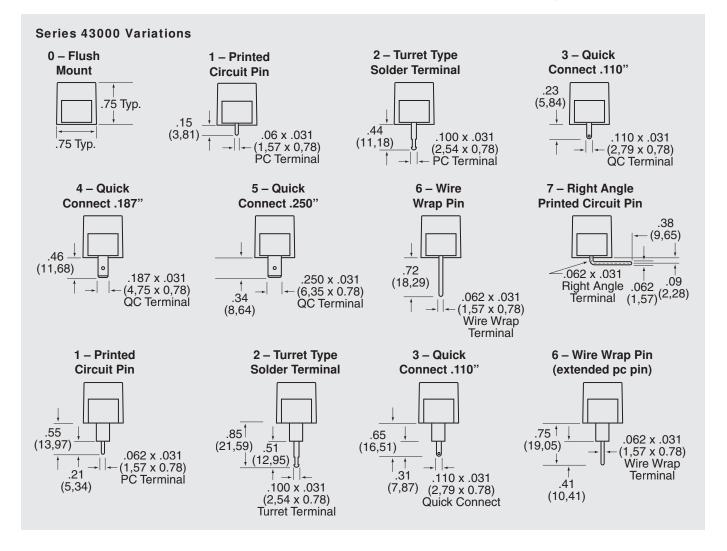
Recognized under the Components Program of Underwriters Laboratories, Inc. Standard 1059, Guide No. XCFR2, File No. E62557.



Guide No. 22.2 No. 158, Report No. LR39186-1.

#### Features:

- Cost-competitive line of .4375" (11.11mm) centerline terminal blocks provides design engineers with multitude of selection choices: base mount and feed thru styles with P.C. pin, turret, quick connect, wire wrap and right angle. Available in up to 28 positions.
- Rated up to 30A, 600V
- Accepts very broad wire range from 22AWG to 12 AWG.
   Variety to top terminations including 6-32 and 8-32 screws, quick connects, wire clamps, jumpers, and covers.
- Unique Curtis contact design helps eliminate fracturing of solder joint due to pin twist.
- Plated brass inserts are standard on all Series 43000 terminal blocks. Standoffs molded into the blocks inhibit the trapping of solder flux – makes it easier to clean boards.
- All terminal blocks for electronic use are made from highly durable, self-extinguishing polypropylene material rated 94 V-0 by Underwriters Laboratories, Inc.
- Custom built terminal blocks for special applications are available. Contact any authorized Curtis distributor or representative, or call the factory direct.



\//:+b---+

#### Specifications:

Center-to-Center Spacing: .4375" (11.11mm)

Wire Range: No. 22AWG to 12AWG

No. of Terminals: 1 thru 26 (28 without mounting

holes)

Voltage Rating: 600V Tightening Torque: 9 in. lb. Current Rating: 20 amps UL

(30 Amps with 10AWG & Lugs)

Housing:

Material Polypropylene

Continuous Use

Temp. (UL Index) 105°C (221°F)

Flammability Rating 94V-0

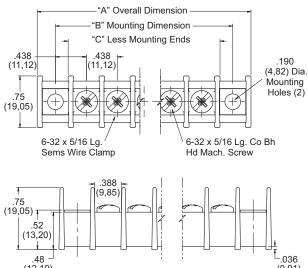
Water Absorption

(24 hrs. % wt. gain) .03%

Breakdown Voltage:

3000V Terminal - Terminal Terminal - Ground 3000V Terminals: Brass - Tin Plated

#### Series 43000 Surface Mount With Mounting Ends



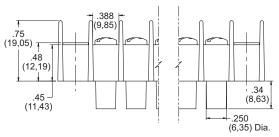
Sems Wire Clamp		Hd Mach. Screw		
75 (19,05) .52 (13,20) .48 (12,19)	9,85)	L.036 (0,91)		

Series 43000 With Mounting Ends					Without Mounting Ends			
	Dimensions							
Number of Terminals	A ± .031 Overall Dimensions (O.D.)		B ± .031 Mounting Dimensions (M.D.)		C ± .031 Less Mounting Positions			
	Inches	Metric (mm)	Inches	Metric (mm)	Inches	Metric (mm)		
1	1.375	34.93	.875	22.23	.500	12.70		
2	1.813	46.05	1.313	33.35	.938	23.83		
3	2.250	57.15	1.750	44.45	1.375	34.93		
4	2.688	68.28	2.188	55.58	1.813	46.05		
5	3.125	79.38	2.625	66.68	2.250	57.15		
6	3.563	90.50	3.063	77.80	2.688	68.28		
7	4.000	101.60	3.500	88.90	3.125	79.38		
8	4.438	112.73	3.938	100.03	3.563	90.50		
9	4.875	123.83	4.375	111.13	4.000	101.60		
10	5.313	134.95	4.813	122.25	4.438	112.73		
11	5.750	146.05	5.250	133.35	4.875	123.83		
12	6.188	157.18	5.688	144.48	5.313	134.95		
13	6.625	168.28	6.125	155.58	5.750	146.05		
14	7.063	179.40	6.563	166.70	6.188	157.18		
15	7.500	190.50	7.000	177.80	6.625	168.28		
16	7.938	201.63	7.438	188.93	7.063	179.40		
17	8.375	212.73	7.875	200.03	7.500	190.50		
18	8.813	223.85	8.313	211.15	7.938	201.63		
19	9.250	235.00	8.750	222.25	8.375	212.73		
20	9.688	246.08	9.188	233.38	8.813	223.85		
21	10.125	257.18	9.625	244.48	9.250	234.95		
22	10.563	268.30	10.063	255.60	9.688	246.08		
23	11.000	279.4	10.500	266.70	10.125	257.18		
24	11.438	290.53	10.938	277.83	10.563	268.30		
25	11.875	301.63	11.375	288.93	11.000	279.40		
26	12.313	312.75	11.813	300.05	11.438	290.53		
27					11.875	301.63		
28					12.313	312.75		

Cariaa 42000 With

Dimensions shown are ± 0.030"

#### 43000 Feed-Thru Series



# How to Order 43 X X X X XX X

#### **MOLDING DESIGN** |-

- 0 = Surface Mount w/ Mounting Ends
- 1 = Surface Mount w/o Mounting Ends
- 2 = Insulated Feed Thru w/ Mounting Ends
- 3 = Insulated Feed Thru w/o Mounting Ends

## INSERT OR BOTTOM TERMINATION DESIGN

- 0 = Surface Mount, No Bottom Termination
- 1 = Printed Circuit Pin
- 2 = Turret Type Solder Terminal
- 3 = Quick Connect .110"
- 4 = Quick Connect .187"
- 5 = Quick Connect .250"
- 6 = Extended Printed Circuit Pin or Wire Wrap
- 7 = Right Angle Printed Circuit Pin

Note: Option 4 & 5 Only Available on Surface Mount Style Molding

#### INSERT/SCREW DIMENSION |-

- 0 = 6-32 Insert and Screw
- 1 = 8-32 Insert and Screw, available on PC Pin, Turret Type Solder Pins, Wire Wrap and Right Angle Versions only

## SPECIALS OR OPTIONAL DESIGNS

0 = None

A-Z = Custom Configuration

#### NUMBER OF POSITIONS

Available 1 thru 26 W/Mounting End 1 thru 28 w/o Mounting Ends

#### HARDWARE OR TOP TERMINATION DESIGN

- 0 = Standard Zinc Plated Steel Screw, Combo Head
- 1 = Wire Clamp Screw
- 2 = Nickel Plated Brass Screw
- 3 = Stainless Steel Screw
- 5 = Without Screws
- 6 = Quick Connects, Screw Type\*
- 8 = Captivated Screw

\*See accessories

#### Series 43000 Accessories

#### **WIRE CLAMP**

4300 – Wire clamp captivated to No. 6-32 or 8-32 screw eliminates need for lugs. Accepts up to No. 12AWG wire. May be ordered factory installed or loose.

#### **MARKING STRIPS**

 $4300-\mbox{Pre-punched black fiber}$  . . . mounts under block. May be imprinted to customer specifications.

To order, specify: Part No. 267A19-1 thru 26 (with mounting hole); Part No. 267A218-1 thru 28 (less mounting hole).

#### **COVERS**

43000 – Rigid .030" thick self-extinguishing vinyl. Black matte-finished on both sides. May double as marking strip when imprinted with white ink. Complete with spring clips for attaching to mounting positions.

Part No. 0196\_ \_ 000, 1 thru 26 poles.

Example: 019605000 would be a 5 pole cover


#### **TINNERMAN NUT**

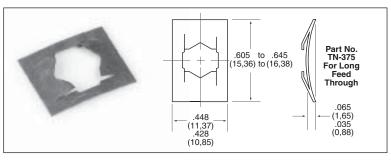
4300 – for special mounting of terminal blocks less mounting position.

Part No. TN-375.

#### **TERMINAL BLOCK JUMPERS**

4300 – Plated brass "Rooster comb" design Type 267A42 permits connections of two to 18 poles. To order, specify; Part No. 267A42-

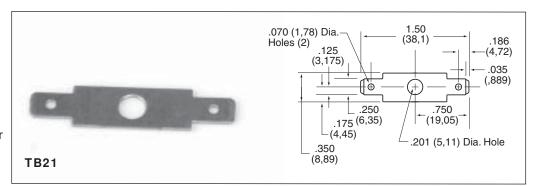


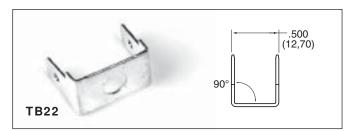





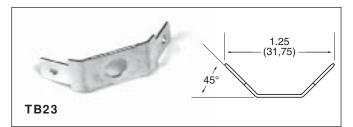
#### QUICK-CONNECT TERMINALS QUICK-CONNECT TERMINALS

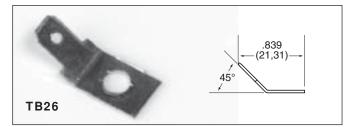
43000 – Available with .250" x .032" quick-connect tabs of tin-plated brass, held in place by terminal screws. Six styles . . . one to six terminations per pole. Factory-assembled or supplied bulk.

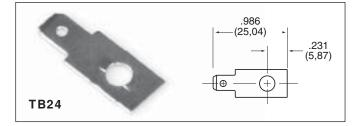












# PC BOARD DRILLING DIMENSIONS 437 Typ. 2-11 Terminals Ø.079 (No. 47 Drill) 12 Terminals and Over Ø.093 (No. 42 Drill)

