# imall

Chipsmall Limited consists of a professional team with an average of over 10 year of expertise in the distribution of electronic components. Based in Hongkong, we have already established firm and mutual-benefit business relationships with customers from, Europe, America and south Asia, supplying obsolete and hard-to-find components to meet their specific needs.

With the principle of "Quality Parts, Customers Priority, Honest Operation, and Considerate Service", our business mainly focus on the distribution of electronic components. Line cards we deal with include Microchip, ALPS, ROHM, Xilinx, Pulse, ON, Everlight and Freescale. Main products comprise IC, Modules, Potentiometer, IC Socket, Relay, Connector. Our parts cover such applications as commercial, industrial, and automotives areas.

We are looking forward to setting up business relationship with you and hope to provide you with the best service and solution. Let us make a better world for our industry!



## Contact us

Tel: +86-755-8981 8866 Fax: +86-755-8427 6832 Email & Skype: info@chipsmall.com Web: www.chipsmall.com Address: A1208, Overseas Decoration Building, #122 Zhenhua RD., Futian, Shenzhen, China



Circuit Breaker for Equipment thermal, Threaded neck type, Reset type, Quick connect terminals



Thermal (T- and TA-Line) www.schurter.com /PG17\_20





#### Description

- Threaded neck type 8 mm
- Thermal circuit breaker
- 1-pole
- Reset type
- Quick connect terminals 6.3 x 0.8 mm

#### Unique Selling Proposition

- Compact design
- Positively trip-free release
- Available with cover
- Different mounting possibilities

#### Standards

#### - IEC 60934

- UL 1077
- CSA C22.2 No. 235
- GB 17701

#### Technical Data

lechnical Data				
Rated Voltage AC	240 V; 50/60 Hz	Overload	IEC: min. 40 trips	
Rated Voltage DC	48 V		@ 6 x lr, cos φ 0.6	
Rated current range AC	0.05 - 16 A		UL / CSA: min. 50 trips	
Conditional short circuit ca-	IEC: Inc, PC1, AC 240 V: 2 kA		@ 1.5 x lr, cos <b>φ</b> 0.75	
pacity		Ambient temperature	-5 °C to 60 °C	
Short circuit capacity Icn	at ln < 6.5 A/240 VAC : 8 x ln	Vibration Resistance	± 1.5 mm @ 10 - 60 Hz	
	at In ≥ 6.5 A/240 VAC : 96 A		acc. to IEC 60068-2-6, test Fc	
Degree of Protection	from front side IP 40 acc. to IEC 60529		5 G @ 60 - 500 Hz	
Dielectric Strength	50 Hz: > $1.5$ kV		acc. to IEC 60068-2-6, test Fc	
2.0.00th Chongai	Impulse 1.2/50 $\mu$ s: > 2.5 kV	Shock Resistance	100 G / 6ms	
Insulation resistance	500 VDC > 100 MΩ		acc. to IEC 60068-2-27, test Ea	
Endurance typical	2 x lr: 500 switching cycles	Tripping Type	Thermal	
Endurance minimum	Reset type	Actuation Type	Reset type	
	AC: $2 \times \text{Ir}$ , $\cos \varphi 0.6$ :	Weight	ca. 10g	
	DC : $2 \times \text{lr}$ , $L/R = 2 - 3 \text{ ms}$ :			
	50 switching cycles			

Detailed information on product approvals, code requirements, usage instructions and detailed test conditions can be looked up in General Product Information



- Power tools
- Household Equipment
- Power supplies and chargers
- Industrial appliances

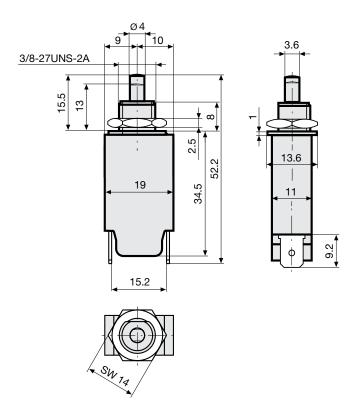
#### Weblinks

pdf datasheet, html-datasheet, General Product Information, Approvals, CE declaration of conformity, RoHS, CHINA-RoHS, REACH, Distributor-Stock-Check, Detailed request for product, Product News

Circuit Breakers	<b>ISCHURTER</b>	1	
	ELECTRONIC COMPONENTS		

### T11-311

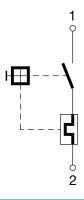
#### Dimension T11-311





#### Diagrams

Rated current ≤7,5 A



#### Typical internal resistance

Rated Current [A]	Internal Resistance [ $\Omega$ ]
0.05	380.000
0.50	5.200
1.00	1.350
2.00	0.300
3.00	0.130
4.00	0.080
5.00	0.040
6.00	0.040
7.00	0.020
8.00	0.012
9.00	0.012
10.00	0.011
11.00	0.0095
12.00	0.0095
13.00	0.0085
14.00	0.0085
15.00	0.0075
16.00	0.0075

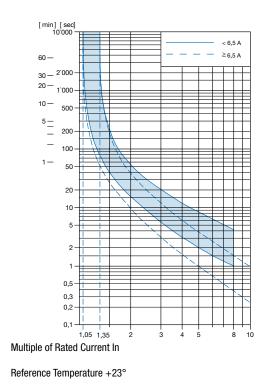
#### Effect of ambient temperature

The units are calibrated for an ambient temperature of  $+23^{\circ}$ C. To determine the rated current for a lower or higher ambient temperature, use a correction factor (typical value) from the table below:

Ambient temperature [°C]	Correction factor
-5	0.87
0	0.90
+10	0.95
+23	1.00
+30	1.04
+40	1.10
+50	1.15
+60	1.20

Example: Rated current = 5 A; Environmental temperature = 40 °C; --> Correction factor = 1.1; Resulting current = 5.5 A --> Fount to next higher rated current: 6 A

#### **Time-Current-Curves**



#### Config. Code

Time in Seconds

#### T11 - 1 2 3 A B - 1.23

The characters are placeholders for the correspondingly keys of selections from the key tables.

#### T11 - 1 2 3 A B - 1.23 = Mounting

Mounting	Configuration key
Threaded neck type 8 mm	3
T11 - 1 <b>2</b> 3 A B - 1.23 <b>= Actuation Type</b>	
Actuation Type	Configuration key
Reset type	1
T11 - 1 2 <b>3</b> A B - 1.23 <b>= Terminal</b>	
Terminal	Configuration key
Terminal Quick connect terminal 6.3x0.8mm	•
	key
Quick connect terminal 6.3x0.8mm	key
Quick connect terminal 6.3x0.8mm	key 1 Configuration

Setting indication Configuration key
Setting indication R

Rated current	Configuration key
0.05 A	0.05
0.1 A	0.1
0.15 A	0.15
0.2 A	0.2
0.3 A	0.3
0.4 A	0.4
0.5 A	0.5
0.6 A	0.6
0.7 A	0.7
0.8 A	0.8
0.9 A	0.9
1.0	1
1.1 A	1.1
1.2 A	1.2
1.3 A	1.3
1.4 A	1.4
1.5 A	1.5
1.6 A	1.6
1.7 A	1.7
1.8 A	1.8
1.9 A	1.9
2.0 A	2

T11 - 1 2 3 A B - 1.23 = Rated current

Other rated currents on request

### T11-311

Rated current	Configuration key	Rated current	Configuration key
2.1 A	2.1	7.0 A	7
2.3 A	2.3	7.5 A	7.5
2.5 A	2.5	8.0 A	8
2.8 A	2.8	8.5 A	8.5
3.0 A	3	9.0 A	9
3.3 A	3.3	9.5 A	9.5
3.5 A	3.5	10.0 A	10
4.0 A	4	11.0 A	11
4.5 A	4.5	12.0 A	12
5.0 A	5	13.0 A	13
5.5 A	5.5	14.0 A	14
6.0	6	15.0 A	15
6.5 A	6.5	16.0 A	16
Other rated currents on request		Other rated currents on request	

#### Variants

Rated current	Construction variants		Config. Code	Order Number	
	Shunt terminal	Setting indication			
1.0			T11-311-1	4400.0063	
3.0 A			T11-311-3	4400.0345	
3.0 A		•	T11-311R-3	4400.0523	
4.5 A			T11-311-4.5	4400.0665	
2.5 A			T11-311-2.5	4400.0730	
12.0 A	•	•	T11-311NR-12	4400.0748	

#### Most Popular.

Availability for all products can be searched real-time:http://www.schurter.com/en/Stock-Check/ Stock-Check-SCHURTER

Packaging Unit 100 Pcs

#### Accessories

Description



T-Linie Zubehör Accessories to T-Line

The specifications, descriptions and illustrations indicated in this document are based on current information. All content is subject to modifications and amendments. Information furnished is believed to be accurate and reliable. However, users should independently evaluate the suitability and test each product selected for their own applications.