

Chipsmall Limited consists of a professional team with an average of over 10 year of expertise in the distribution of electronic components. Based in Hongkong, we have already established firm and mutual-benefit business relationships with customers from, Europe, America and south Asia, supplying obsolete and hard-to-find components to meet their specific needs.

With the principle of "Quality Parts, Customers Priority, Honest Operation, and Considerate Service", our business mainly focus on the distribution of electronic components. Line cards we deal with include Microchip, ALPS, ROHM, Xilinx, Pulse, ON, Everlight and Freescale. Main products comprise IC, Modules, Potentiometer, IC Socket, Relay, Connector. Our parts cover such applications as commercial, industrial, and automotives areas.

We are looking forward to setting up business relationship with you and hope to provide you with the best service and solution. Let us make a better world for our industry!



# Contact us

Tel: +86-755-8981 8866 Fax: +86-755-8427 6832

Email & Skype: info@chipsmall.com Web: www.chipsmall.com

Address: A1208, Overseas Decoration Building, #122 Zhenhua RD., Futian, Shenzhen, China







Surface Mount - 5000W > 5.0SMDJ series




# 5.0SMDJ Series











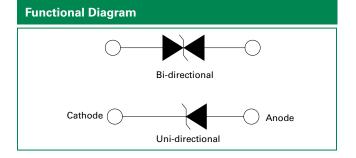
#### **Agency Approvals**

AGENCY	AGENCY FILE NUMBER
<b>71</b>	E230531

## **Maximum Ratings and Thermal Characteristics** (T<sub>A</sub>=25°C unless otherwise noted)

Parameter	Symbol	Value	Unit
Peak Pulse Power Dissipation at $T_L$ =25°C by 10/1000 $\mu$ s Waveform (Fig.2)(Note 1), (Note 2)	P <sub>PPM</sub>	5000	W
Power Dissipation on Infinite Heat Sink at $T_L$ =50°C	P <sub>D</sub>	6.5	W
Peak Forward Surge Current, 8.3ms Single Half Sine Wave (Note 3)	I <sub>FSM</sub>	300	А
Maximum Instantaneous Forward Voltage at 100A for Unidirectional Only	V <sub>F</sub>	5.0	V
Operating Temperature Range	T <sub>J</sub>	-65 to 150	°C
Storage Temperature Range	T <sub>STG</sub>	-65 to 175	°C
Typical Thermal Resistance Junction to Lead	R <sub>eJL</sub>	15	°C/W
Typical Thermal Resistance Junction to Ambient	R <sub>eja</sub>	75	°C/W

- 1. Non-repetitive current pulse, per Fig. 4 and derated above T. (initial) =25°C per Fig. 3.
- 2. Mounted on copper pad area of 0.31x0.31" (8.0 x 8.0mm) to each terminal
- 3. Measured on 8.3ms single half sine wave or equivalent square wave for unidirectional device only, duty cycle=4 per minute maximum.



# **Description**

The 5.0SMDJ series is designed specifically to protect sensitive electronic equipment from voltage transients induced by lightning and other transient voltage events.

#### **Features**

- 5000W peak pulse power capability at 10/1000µs waveform, repetition rate (duty cycles):0.01%
- For surface mounted applications to optimize board space
- Low profile package
- Typical failure mode is short from over-specified voltage or current
- Whisker test is conducted based on JEDEC JESD201A per its table 4a and 4c
- IEC-61000-4-2 ESD 30kV(Air), 30kV (Contact)
- ESD protection of data lines in accordance with IEC 61000-4-2
- EFT protection of data lines in accordance with IEC 61000-4-4
- Built-in strain relief
- Glass passivated chip junction
- Fast response time: typically less than 1.0ps from 0V to BV min

- Excellent clamping capability
- Low incremental surge resistance
- Typical I<sub>R</sub> less than 5μA when V<sub>BR</sub> min>22V
- High temperature to reflow soldering guaranteed: 260°C/40sec
- $V_{BR}$  @  $T_{J} = V_{BR}$  @  $25^{\circ}$  C  $\times$  (1+ $\alpha$ T  $\times$  (T<sub>1</sub>-25)) (a T:Temperature Coefficient, typical value is 0.1%)
- Plastic package is flammability rated V-0 per **Underwriters Laboratories**
- Meet MSL level1, per J-STD-020, LF maximun peak of 260°C
- Matte tin lead–free plated
- Halogen free and RoHS compliant
- Pb-free E3 means 2nd level interconnect is Pb-free and the terminal finish material is tin(Sn) (IPC/JEDEC J-STD-609A.01)

#### **Applications**

TVS devices are ideal for the protection of I/O Interfaces, V<sub>cc</sub> bus and other vulnerable circuits used in Telecom, Computer, Industrial and Consumer electronic applications.

#### **Additional Infomation**









Surface Mount – 5000W > 5.0SMDJ series

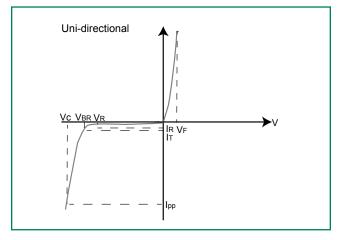
# **Electrical Characteristics** (T<sub>A</sub>=25°C unless otherwise noted)

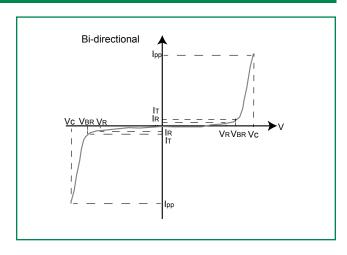
Part Number (Uni)	Part Number (Bi)	Mar	king	Reverse Stand off Voltage V <sub>5</sub>	Voltaç	down ge V <sub>BR</sub> s) @ I <sub>T</sub>	Test Current I <sub>T</sub>	Maximum Clamping Voltage V <sub>C</sub> @ I <sub>pp</sub>	Maximum Peak Pulse Current I <sub>pp</sub>	Maximum Reverse Leakage I <sub>R</sub> @ V <sub>R</sub>	Agency Approval
		UNI	BI	. V <sub>R</sub> (Volts)	MIN	MAX	(mA)	(V) <sup>pp</sup>	(A) pp	(μΑ)	
5.0SMDJ12A	5.0SMDJ12CA	5PEP	5BEP	12.0	13.30	14.70	10	19.9	252.00	800	X
5.0SMDJ13A	5.0SMDJ13CA	5PEQ	5BEQ	13.0	14.40	15.90	10	21.5	233.00	500	X
5.0SMDJ14A	5.0SMDJ14CA	5PER	5BER	14.0	15.60	17.20	10	23.2	216.00	200	X
5.0SMDJ15A	5.0SMDJ15CA	5PES	5BES	15.0	16.70	18.50	1	24.4	205.00	100	X
5.0SMDJ16A	5.0SMDJ16CA	5PET	5BET	16.0	17.80	19.70	1	26.0	193.00	50	X
5.0SMDJ17A	5.0SMDJ17CA	5PEU	5BEU	17.0	18.90	20.90	1	27.6	181.00	20	X
5.0SMDJ18A	5.0SMDJ18CA	5PEV	5BEV	18.0	20.00	22.10	1	29.2	172.00	10	X
5.0SMDJ20A	5.0SMDJ20CA	5PEW	5BEW	20.0	22.20	24.50	1	32.4	155.00	5	X
5.0SMDJ22A	5.0SMDJ22CA	5PEX	5BEX	22.0	24.40	26.90	1	35.5	141.00	5	X
5.0SMDJ24A	5.0SMDJ24CA	5PEZ	5BEZ	24.0	26.70	29.50	1	38.9	129.00	5	X
5.0SMDJ26A	5.0SMDJ26CA	5PFE	5BFE	26.0	28.90	31.90	1	42.1	119.00	5	X
5.0SMDJ28A	5.0SMDJ28CA	5PFG	5BFG	28.0	31.10	34.40	1	45.4	110.00	5	X
5.0SMDJ30A	5.0SMDJ30CA	5PFK	5BFK	30.0	33.30	36.80	1	48.4	103.00	5	X
5.0SMDJ33A	5.0SMDJ33CA	5PFM	5BFM	33.0	36.70	40.60	1	53.3	93.90	5	X
5.0SMDJ36A	5.0SMDJ36CA	5PFP	5BFP	36.0	40.00	44.20	1	58.1	86.10	5	X
5.0SMDJ40A	5.0SMDJ40CA	5PFR	5BFR	40.0	44.40	49.10	1	64.5	77.60	5	X
5.0SMDJ43A	5.0SMDJ43CA	5PFT	5BFT	43.0	47.80	52.80	1	69.4	72.10	5	X
5.0SMDJ45A	5.0SMDJ45CA	5PFV	5BFV	45.0	50.00	55.30	1	72.7	68.80	5	X
5.0SMDJ48A	5.0SMDJ48CA	5PFX	5BFX	48.0	53.30	58.90	1	77.4	64.70	5	X
5.0SMDJ51A	5.0SMDJ51CA	5PFZ	5BFZ	51.0	56.70	62.70	1	82.4	60.70	5	X
5.0SMDJ54A	5.0SMDJ54CA	5PGE	5BGE	54.0	60.00	66.30	1	87.1	57.50	5	X
5.0SMDJ58A	5.0SMDJ58CA	5PGG	5BGG	58.0	64.40	71.20	1	93.6	53.50	5	X
5.0SMDJ60A	5.0SMDJ60CA	5PGK	5BGK	60.0	66.70	73.70	1	96.8	51.70	5	X
5.0SMDJ64A	5.0SMDJ64CA	5PGM	5BGM	64.0	71.10	78.60	1	103.0	48.60	5	X
5.0SMDJ70A	5.0SMDJ70CA	5PGP	5BGB	70.0	77.80	86.00	1	113.0	44.30	5	X
5.0SMDJ75A	5.0SMDJ75CA	5PGR	5BGR	75.0	83.30	92.10	1	121.0	41.40	5	X
5.0SMDJ78A	5.0SMDJ78CA	5PGT	5BGT	78.0	86.70	95.80	1	126.0	39.70	5	X
5.0SMDJ85A	5.0SMDJ85CA	5PGV	5BGV	85.0	94.40	104.00	1	137.0	36.50	5	X
5.0SMDJ90A	5.0SMDJ90CA	5PGX	5BGX	90.0	100.00	111.00	1	146.0	34.30	5	X
5.0SMDJ100A	5.0SMDJ100CA	5PGZ	5BGZ	100.0	111.00	123.00	1	162.0	30.90	5	X
5.0SMDJ110A	5.0SMDJ110CA	5PHE	5BHE	110.0	122.00	135.00	1	177.0	28.30	5	Х
5.0SMDJ120A	5.0SMDJ120CA	5PHG	5BHG	120.0	133.00	147.00	1	193.0	26.00	5	Х
5.0SMDJ130A	5.0SMDJ130CA	5PHK	5BHK	130.0	144.00	159.00	1	209.0	24.00	5	Х
5.0SMDJ150A	5.0SMDJ150CA	5PHM	5BHM	150.0	167.00	185.00	1	243.0	20.60	5	X
5.0SMDJ160A	5.0SMDJ160CA	5PHP	5BHB	160.0	178.00	197.00	1	259.0	19.30	5	X
5.0SMDJ170A	5.0SMDJ170CA	5PHR	5BHR	170.0	189.00	209.00	1	275.0	18.20	5	X

For bidirectional type having V $_R$  of 20 volts and less, the I $_R$  limit is double. For parts without A , the V $_{BR}$  is  $\pm$  10% and V $_C$  is 5% higher than with A parts



## **I-V Curve Characteristics**





- P<sub>PPM</sub> Peak Pulse Power Dissipation Max power dissipation
- V<sub>R</sub> Stand-off Voltage -- Maximum voltage that can be applied to the TVS without operation
- $V_{BR}$  Breakdown Voltage Maximum voltage that flows though the TVS at a specified test current (I,)
- $V_c$  Clamping Voltage Peak voltage measured across the TVS at a specified Ippm (peak impulse current)
- I<sub>R</sub> Reverse Leakage Current Current measured at V<sub>R</sub>
- **V**<sub>F</sub> Forward Voltage Drop for Uni-directional

## Ratings and Characteristic Curves (T<sub>a</sub>=25°C unless otherwise noted)

Figure 1 - TVS Transients Clamping Waveform

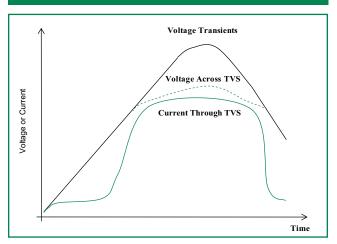
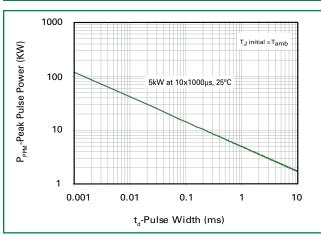


Figure 2 - Peak Pulse Power Rating



continues on next page.

Surface Mount - 5000W > 5.0SMDJ series

## Ratings and Characteristic Curves (T<sub>a</sub>=25°C unless otherwise noted) (Continued)

Figure 3 - Peak Pulse Power Derating Curve

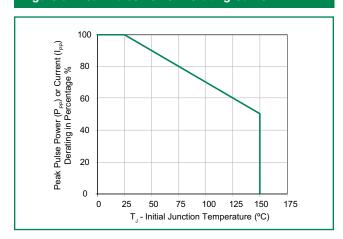


Figure 5 - Typical Junction Capacitance

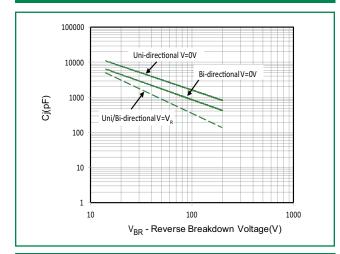


Figure 7 - Maximum Non-Repetitive Peak Forward Surge Current Uni-Directional Only

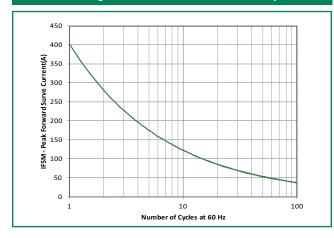


Figure 4 - Pulse Waveform

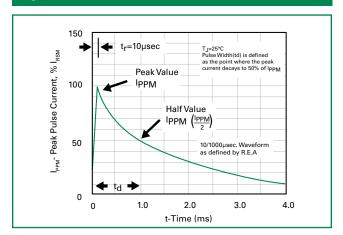


Figure 6 - Typical Transient Thermal Impedance

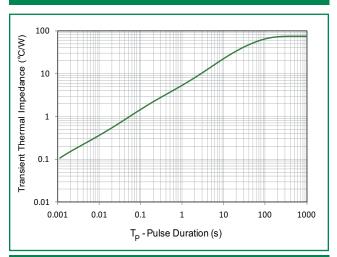
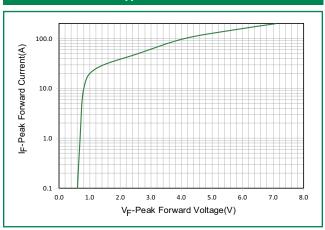


Figure 8 - Peak Forward Voltage Drop vs Peak Forward Current (Typical Values)

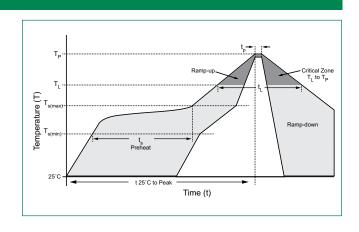


Surface Mount - 5000W > 5.0SMDJ series



# **Soldering Parameters**

Reflow Cor	ndition	Lead-free assembly	
	-Temperature Min (T <sub>s(min)</sub> )	150°C	
Pre Heat	-Temperature Max (T <sub>s(max)</sub> )	200°C	
	-Time (min to max) (t <sub>s</sub> )	60 – 180 secs	
Average ra to peak	mp up rate (Liquidus Temp (T <sub>A</sub> )	3°C/second max	
$T_{S(max)}$ to $T_A$	- Ramp-up Rate	3°C/second max	
Reflow	-Temperature (T <sub>A</sub> ) (Liquidus)	217°C	
	-Time (min to max) (t <sub>s</sub> )	60 – 150 seconds	
Peak Temp	erature (T <sub>P</sub> )	260 <sup>+0/-5</sup> °C	
Time within	n 5°C of actual peak re (t <sub>p</sub> )	20 – 40 seconds	
Ramp-dow	n Rate	6°C/second max	
Time 25°C	to peak Temperature (T <sub>P</sub> )	8 minutes Max.	
Do not exc	eed	280°C	



# **Physical Specifications**

Weight	0.007 ounce, 0.21 grams
Case	JEDEC DO214AB. Molded plastic body over glass passivated junction
Polarity	Color band denotes positive end (cathode) except Bidirectional.
Terminal	Matte Tin-plated leads, Solderable per JESD22-B102

# **Environmental Specifications**

High Temp. Storage	JESD22-A103
нткв	JESD22-A108
Temperature Cycling	JESD22-A104
MSL	JEDEC-J-STD-020, Level 1
H3TRB	JESD22-A101
RSH	JESD22-A111

# **Dimensions**

# DO-214AB (SMC J-Bend)

Cathode Band
(for Uni-directional products only)

A

B

H

B

K

K

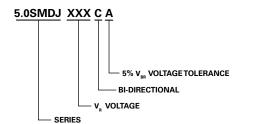
L

Dimensions	Incl	hes	Millimeters		
Dimensions	Min	Max	Min	Max	
А	0.114	0.126	2.900	3.200	
В	0.260	0.280	6.600	7.110	
С	0.220	0.245	5.590	6.220	
D	0.079	0.103	2.060	2.620	
E	0.030	0.060	0.760	1.520	
F	-	0.008	-	0.203	
G	0.305	0.320	7.750	8.130	
Н	0.006	0.012	0.152	0.305	
I	0.129	-	3.300	-	
J	0.094	-	2.400	-	
K	-	0.165	-	4.200	
L	0.094	-	2.400	-	

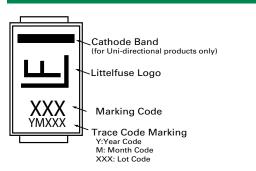


Surface Mount - 5000W > 5.0SMDJ series

# **Part Numbering System**



## **Part Marking System**



## **Packaging Options**

Part number	Component Package	Quantity	Packaging Option	Packaging Specification
5.0SMDJxxxXX	DO-214AB	3000	Tape & Reel - 16mm tape/13" reel	EIA STD RS-481
5.0SMDJxxxXX-T7	DO-214AB	500	Tape & Reel – 16mm tape/7" reel	EIA STD RS-481

# **Tape and Reel Specification**

