mail

Chipsmall Limited consists of a professional team with an average of over 10 year of expertise in the distribution of electronic components. Based in Hongkong, we have already established firm and mutual-benefit business relationships with customers from, Europe, America and south Asia, supplying obsolete and hard-to-find components to meet their specific needs.

With the principle of "Quality Parts, Customers Priority, Honest Operation, and Considerate Service", our business mainly focus on the distribution of electronic components. Line cards we deal with include Microchip, ALPS, ROHM, Xilinx, Pulse, ON, Everlight and Freescale. Main products comprise IC, Modules, Potentiometer, IC Socket, Relay, Connector. Our parts cover such applications as commercial, industrial, and automotives areas.

We are looking forward to setting up business relationship with you and hope to provide you with the best service and solution. Let us make a better world for our industry!



Contact us

Tel: +86-755-8981 8866 Fax: +86-755-8427 6832 Email & Skype: info@chipsmall.com Web: www.chipsmall.com Address: A1208, Overseas Decoration Building, #122 Zhenhua RD., Futian, Shenzhen, China







General data

Signal lamps with lamp socket. The standard illumination is by a filament lamp; illumination with LED is available on request. The mm specification in the product name indicates the appropriate mounting hole diameter of the signal lamps.

For further signal lamps, refer to the "8 mm" and "LUMOTAST" pushbutton ranges as well as the signal indicators of the "RAFIX" control component ranges.

Content

Signal lamps with lamp socket W 2 x 4.6d, 9 . Signal lamps with lamp socket W 2 x 4.6d, 9.1		3 - 36 3 - 37	
Signal lamps with lamp socket T 4.6, 9.1 mm Signal lamps with lamp socket T 4.6, 9.1 mm, Signal lamps with lamp socket T 4.6, 9.1 mm,	, round lens	3 - 38 3 - 39 3 - 39	
Signal lamps with lamp socket T 5.5, 11.1 mm Signal lamps with lamp socket T 5.5, 11.1 mm		3 - 40 3 - 41	
Signal lamps with lamp socket BA 9s (MBC/N Signal lamps with lamp socket BA 9s (MBC/N Signal lamps with lamp socket BA 9s (MBC/N	1CC), 16.2 mm, round lens	3 - 42 3 - 43 3 - 43	
Signal lamps with lamp socket E 10 (MES), 10 Signal lamps with lamp socket E 10 (MES), 10 Signal lamps with lamp socket E 10 (MES), 10 Signal lamps with lamp socket E 10 (MES), 10	6.2 mm, round lens 6.2 mm, round lens	3 - 44 3 - 45 3 - 45 3 - 46	
Signal lamps with lamp socket BA 9s (MBC/N Signal lamps with lamp socket BA 9s (MBC/N		3 - 48 3 - 49	
Signal lamps with lamp socket E 14, 22.3 mm Signal lamps with lamp socket E 14, IP40, 22.3 Signal lamps with lamp socket E 14, 22.3 mm	3 mm	3 - 50 3 - 51 3 - 51	
Signal lamps with lamp socket E 14, 30.5 mm Signal lamps with lamp socket E 14, IP40, 30.3 Signal lamps with lamp socket E 14, IP40, 30.3 Signal lamps with lamp socket E 14, IP40, 30.3	5 mm 5 mm	3 - 52 3 - 53 3 - 53 3 - 54	
Signal lamps with lamp socket BA 15d, 30.5 r Signal lamps with lamp socket BA 15d, IP40, 3 Signal lamps with lamp socket BA 15d, IP40, 3 Signal lamps with lamp socket BA 15d, IP40, 3	30.5 mm 30.5 mm	3 - 56 3 - 57 3 - 58 3 - 58	
Signal lamps	Stock items are marked	3 - 35	

by **bold printed** order numbers.



42 V

1.2 W

Signal lamps with lamp socket W 2 x 4.6d, 9.1 mm



Pict.: red

Technical data

General information Form of lens Colour of lens Diameter of collar

Dimensions Overall height Mounting depth Mounting hole

Mechanical design Mounting Terminals

Lamp socket Lamp

round see order block 11 mm

7 mm 25.5 mm 9.1 mm

ring nut quick connector A 2.8 x 0.5 tin-plated W 2 x 4.6d filament lamp

Electrical characteristics Voltage limit max. Power limit max.

Other specifications Degree of protection IP40 from front side Weight 1 g

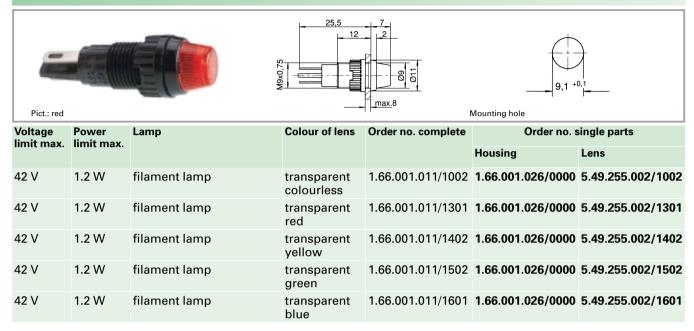
Mounting hole

Accessories Signal lamps with lamp socket W 2 x 4.6d, 9.1 mm

With	Description	Photo	Order no.	Page
Socket	Filament lamp, W 2 x 4.6d base, 24 - 30 V		1.90.120.005/0000	5 - 4
	Filament lamp, W 2 x 4.6d base, 60 V		1.90.120.009/0000	5 - 4
	Filament lamp, W 2 x 4.6d base, 48 V		1.90.120.010/0000	5 - 4
	Filament lamp, W 2 x 4.6d base, 24 V		1.90.120.011/0000	5 - 4
	Filament lamp, W 2 x 4.6d base, 12 V		1.90.120.012/0000	5 - 4
	Filament lamp, W 2 x 4.6d base, 6 V		1.90.120.013/0000	5 - 4
	Protective sleeve made of Buna N (NBR), 7 x 30	-	5.52.011.022/0100	
	Fixing spanner M 9, M 10		5.58.002.025/0105	5 - 25



Signal lamps with lamp socket W 2 x 4.6d, 9.1 mm, round lens



Technical data see page 3 - 36

Please order luminous elements separately.



Signal lamps with lamp socket T 4.6, 9.1 mm



Technical data

General information Form of lens Colour of lens Diameter of collar

Dimensions Overall height Mounting depth Mounting hole

Mechanical design Mounting Terminals Lamp socket Lamp

With Socket see order block see order block 11 mm

see order block 30.5 mm 9.1 mm

ring nut solder terminals T 4.6 filament lamp

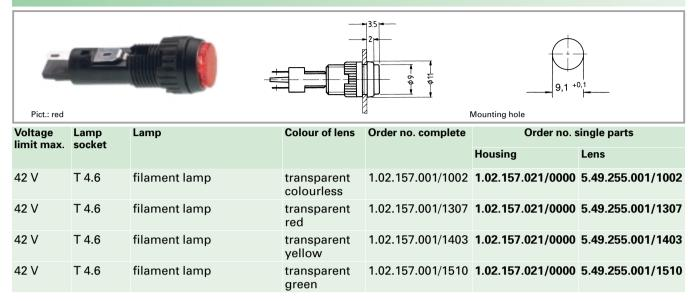
Electrical characteristicsVoltage limit max.42 VPower limit max.1 WOther specificationsDegree of protectionfrom front sideIP40Weight1 g

Accessories Signal lamps with lamp socket T 4.6, 9.1 mm

	Description	Photo	Order no.	Page
ı et	Filament lamp, T 4.6 base, 12 V		1.90.100.012/0000	5 - 6
	Filament lamp, T 4.6 base, 24 V		1.90.100.013/0000	5 - 6
	Fixing spanner M 9, M 10		5.58.002.025/0105	5 - 25



Signal lamps with lamp socket T 4.6, 9.1 mm, round lens



Technical data see page 3 - 38

Please order luminous elements separately.

Signal lamps with lamp socket T 4.6, 9.1 mm, round lens

Pict: colourless Mounting hole						0,1
Voltage limit max.	Lamp socket	Lamp	Colour of lens	Order no. complete	Order no. s Housing	single parts Lens
42 V	T 4.6	filament lamp	transparent colourless	1.02.157.011/1002	1.02.157.021/0000	5.49.255.002/1002
42 V	T 4.6	filament lamp	transparent red	1.02.157.011/1301	1.02.157.021/0000	5.49.255.002/1301
42 V	T 4.6	filament lamp	transparent yellow	1.02.157.011/1402	1.02.157.021/0000	5.49.255.002/1402
42 V	T 4.6	filament lamp	transparent green	1.02.157.011/1502	1.02.157.021/0000	5.49.255.002/1502

Technical data see page 3 - 38

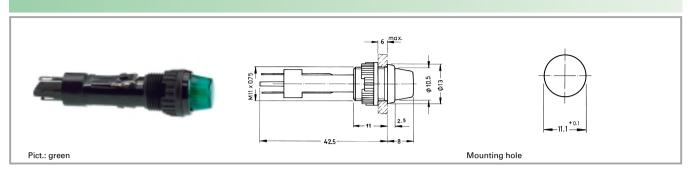
Please order luminous elements separately.



42 V

1.2 W

Signal lamps with lamp socket T 5.5, 11.1 mm



Technical data

General information Form of lens Colour of lens Diameter of collar

Dimensions Overall height Mounting depth Mounting hole

Mechanical design Mounting Terminals Lamp socket

Lamp

round protruding see order block 13 mm

8 mm 42.5 mm 11.1 mm

ring nut solder terminals T 5.5 DIN 49 604 filament lamp

Electrical characteristics Voltage limit max. Power limit max.

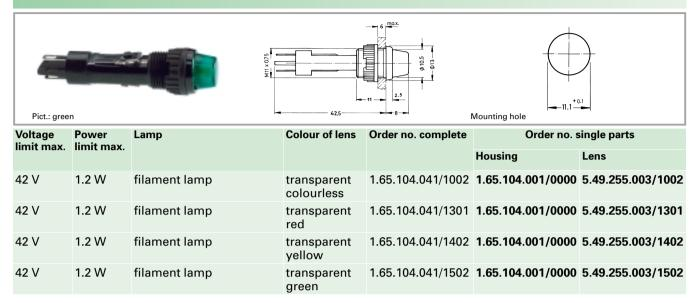
Other specifications Degree of protection	
from front side	IP40
Weight	2.5 g

Accessories Signal lamps with lamp socket T 5.5, 11.1 mm

	Description	Photo	Order no.	Page
With Socket	Filament lamp, T 5.5 base, 24 V		1.90.101.054/0000	5 - 7
	Protective sleeve made of Buna N (NBR), 8 x 30		5.52.011.023/0100	
	Fixing spanner M 11, M 13		5.58.002.026/0105	5 - 25



Signal lamps with lamp socket T 5.5, 11.1 mm, round lens



Technical data see page 3 - 40

Please order luminous elements separately.



Signal lamps with lamp socket BA 9s (MBC/MCC), 16.2 mm



Technical data

General information Form of lens Colour of lens Diameter of collar

Dimensions Overall height Mounting depth Mounting hole

Mechanical design Mounting Terminals

Lamp socket Lamp see order block see order block see order block

see order block 45.8 mm 16.2 mm

ring nut quick-connect terminals for 2x 2.8x0.8 mm tin-plated BA 9 s filament lamp

Electrical characteristics Voltage limit max. Power limit max.

Other specifications Degree of protection from front side

from front side Weight Approvals 250 V 2 W

see order block 10 g SEV at 2 W

Accessories Signal lamps with lamp socket BA 9s (MBC/MCC), 16.2 mm

With Socket	Description	Photo	Order no.	Page
	Protective sleeve for terminals made of Buna N (NBR)		5.52.011.027/0100	
	Fixing spanner M 15, M 16		5.58.002.019/0105	5 - 25



1.63.004.001/1502 1.63.004.091/0000 5.49.205.013/1502

Signal lamps with lamp socket BA 9s (MBC/MCC), 16.2 mm, round lens



transparent

green

Technical data see page 3 - 42

2 W

Accessories:

250 V

Filament lamp, BA 9s base (MBC/MCC), 12 - 15 V: 1.90.060.132/0000 Filament lamp, BA 9s base (MBC/MCC), 24 - 30 V: 1.90.060.133/0000 Filament lamp, BA 9s base (MBC/MCC), 110 - 130 V: 1.90.060.137/0000

IP40

ő 17,20 +0,2 10,50 Pict .: yellow Panel cut-out Voltage Degree of protection from Colour of lens Order no. complete Order no. single parts Power limit max. limit max. front side Housing Lens 250 V 2 W IP65 1.63.004.010/1002 1.63.004.100/0000 5.49.227.007/1002 transparent colourless 250 V 1.63.004.010/1301 1.63.004.100/0000 5.49.227.007/1301 2 W IP65 transparent red

Signal lamps with lamp socket BA 9s (MBC/MCC), 16.2 mm, round lens

250 V 2 W IP65 transparent 1.63.004.010/1402 1.63.004.100/0000 5.49.227.007/1402 yellow 250 V 2 W IP65 1.63.004.010/1502 1.63.004.100/0000 5.49.227.007/1502 transparent green

Technical data see page 3 - 42

Accessories:

Filament lamp, BA 9s base (MBC/MCC), 12 - 15 V: 1.90.060.003/0000 Filament lamp, BA 9s base (MBC/MCC), 24 - 30 V: 1.90.060.014/0000 Socket



Signal lamps with lamp socket E 10 (MES), 16.2 mm



Technical data

General information Form of lens Colour of lens Diameter of collar

Dimensions Overall height Mounting depth Mounting hole

Mechanical design Mounting Terminals Lamp socket Lamp

round see order block 20 mm

see order block see order block 16.2 mm

ring nut see order block E 10 filament lamp

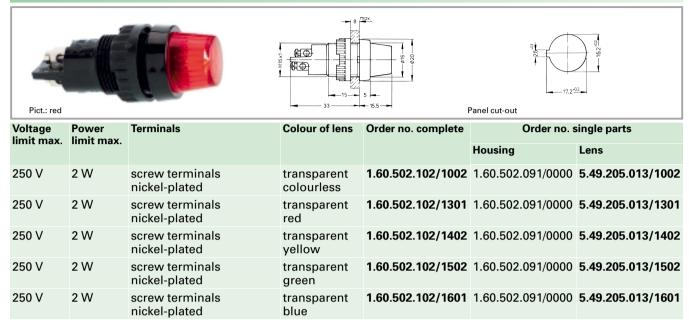
Electrical characteristics Voltage limit max. Power limit max.	250 V 2 W
Other specifications Degree of protection from front side Weight Approvals at 2W	IP40 11 g
(T=°C)	VDE

Accessories Signal lamps with lamp socket E 10 (MES), 16.2 mm

	Description	Photo	Order no.	Page
With Socket	Filament lamp, E 10 (MES) base, 24 - 30 V	411111	1.90.010.033/0000	5 - 11
	Filament lamp, E 10 (MES) base, 110 - 130 V		1.90.010.037/0000	5 - 11
	Protective sleeve for terminals		5.52.011.026/0100	
	Fixing spanner M 15, M 16		5.58.002.019/0105	5 - 25



Signal lamps with lamp socket E 10 (MES), 16.2 mm, round lens



Technical data see page 3 - 44

Approval: VDE, SEV T70°C.

Versions with 2.8 x 0.8 quick-connect terminals available on request.

screw terminals

screw terminals

nickel-plated

nickel-plated

Signal lamps with lamp socket E 10 (MES), 16.2 mm, round lens

Pict.: Scree	w terminals, yel	Iow			Panel cut-out		
Voltage limit max.	Power limit max.	Terminals	Colour of lens	Order no. complete	Order no. s Housing	single parts Lens	
250 V	2 W	screw terminals nickel-plated	transparent colourless	1.60.502.002/1002	1.60.502.098/0000		
250 V	2 W	screw terminals nickel-plated	transparent red	1.60.502.002/1301	1.60.502.098/0000	5.49.227.005/1301	
250 V	2 W	screw terminals nickel-plated	transparent yellow	1.60.502.002/1402	1.60.502.098/0000	5.49.227.005/1402	

transparent

transparent

green

blue

Technical data see page 3 - 44

2 W

2 W

Approval: VDE, SEV T70°C.

With Socket

250 V

250 V

1.60.502.002/1502 1.60.502.098/0000 5.49.227.005/1502

1.60.502.002/1601 1.60.502.098/0000 5.49.227.005/1601



Signal lamps with lamp socket E 10 (MES), 16.2 mm, round lens

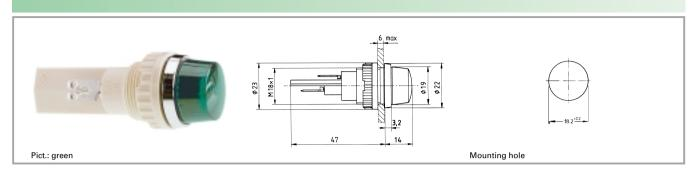
Pict.: Screw terminals, yellow					18 - 18 - 18 - 18 - 18 - 18 - 18 - 18 -	Panel cut-out	
		Power	Terminals	Colour of lens	Order no. complete		ingle parts
		limit max.		colour of lens			•••
						Housing	Lens
250) V	2 W	screw terminals nickel-plated	transparent colourless	1.60.502.001/1002	1.60.502.099/0000	5.49.227.004/1002
250	V V	2 W	screw terminals nickel-plated	transparent red	1.60.502.001/1301	1.60.502.099/0000	5.49.227.004/1301
250	V V	2 W	screw terminals nickel-plated	transparent yellow	1.60.502.001/1402	1.60.502.099/0000	5.49.227.004/1402
250	V	2 W	screw terminals nickel-plated	transparent green	1.60.502.001/1502	1.60.502.099/0000	5.49.227.004/1502
250) V	2 W	screw terminals nickel-plated	transparent blue	1.60.502.001/1601	1.60.502.099/0000	5.49.227.004/1601

Technical data see page 3 - 44

Approval: VDE, SEV T70°C.



Signal lamps with lamp socket BA 9s (MBC/MCC), 18.2 mm



Technical data

General information Form of lens Colour of lens Diameter of collar

Dimensions Overall height Mounting depth Mounting hole

Mechanical design Mounting Terminals

Lamp socket Lamp

round see order block 22 mm

14 mm 47 mm 18.2 mm

ring nut quick-connect terminals for 2x 2.8x0.8 mm tin-plated BA9s filament lamp

Electrical characteristics Voltage limit max.

Power limit max.

Other specifications Degree of protection from front side Weight Approvals

250 V 2 W

IP65 22 g VDE T120°C bei 2 W

Accessories Signal lamps with lamp socket BA 9s (MBC/MCC), 18.2 mm

With	Description	Photo	Order no.	Page
Socket	Filament lamp, BA 9s base (MBC/MCC), 12 - 15 V		1.90.060.132/0000	5 - 8
	Filament lamp, BA 9s base (MBC/MCC), 24 - 30 V		1.90.060.133/0000	5 - 8
	Filament lamp, BA 9s base (MBC/MCC), 110 - 130 V	1	1.90.060.137/0000	5 - 8
	Protective sleeve for terminals made of Buna N (NBR)		5.52.011.027/0100	



Signal lamps with lamp socket BA 9s (MBC/MCC), 18.2 mm, round lens

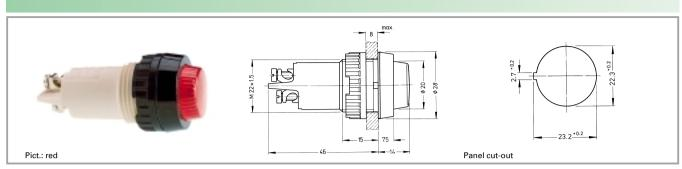
Pict: green Mounting hole						
Voltage limit max.		amp Colour of lens	Order no. complete	Order no. single parts		
					Housing	Lens
250 V	2 W	filament lamp	transparent colourless	1.63.018.001/1002	1.63.018.091/0000	5.49.205.018/1002
250 V	2 W	filament lamp	transparent red	1.63.018.001/1301	1.63.018.091/0000	5.49.205.018/1301
250 V	2 W	filament lamp	transparent yellow	1.63.018.001/1402	1.63.018.091/0000	5.49.205.018/1402
250 V	2 W	filament lamp	transparent green	1.63.018.001/1502	1.63.018.091/0000	5.49.205.018/1502

Technical data see page 3 - 48

Please order luminous elements separately. When ordering as single parts, please add 1 x sealing ring 5.30.120.009/0100 for each signal lamp to your order.



Signal lamps with lamp socket E 14, 22.3 mm



Technical data

General information Form of lens Colour of lens Diameter of collar

Dimensions Overall height Mounting depth Mounting hole

Mechanical design Mounting Terminals Lamp socket Lamp

With Socket round see order block 28 mm

14 mm 46 mm 22.3 mm

ring nut see order block E 14 filament lamp

Electrical characteristics Voltage limit max. Power limit max.

Other specifications

Degree of protection from front side Weight Approvals 1W (T100°C) Approvals 2W (T85°C) 250 V 2 W

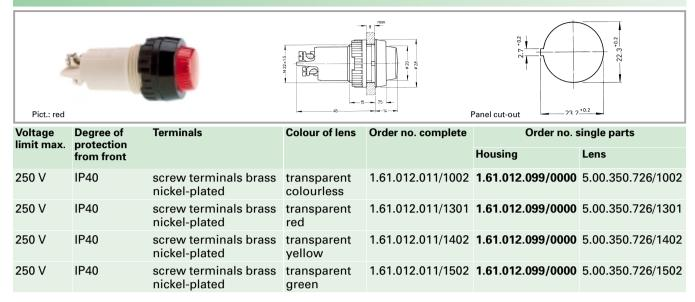
see order block 21 g VDE VDE, DEMKO, NEMKO

Accessories Signal lamps with lamp socket E 14, 22.3 mm

Description	Photo	Order no.	Page
Filament lamp, E 14 base, 24 - 30 V	(ille:	1.90.020.033/0000	5 - 12
Sealing ring for IP65	\bigcirc	5.30.075.010/0100	5 - 31
Protection against contact to VBG 4		5.50.240.063/0209	5 - 32
Protective sleeve for terminals made of Buna N (NBR)		5.52.011.029/0100	
Fixing spanner M 20, M 22, for ring nut		5.58.002.018/0105	5 - 25



Signal lamps with lamp socket E 14, IP40, 22.3 mm



Technical data see page 3 - 50

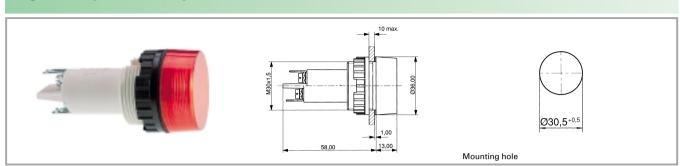
Signal lamps with lamp socket E 14, 22.3 mm, screw-on lens, IP40 +0.2 528-23 2+0.2 Pict.: yellow Panel cut-out Voltage Degree of Terminals Colour of lens Order no. complete Order no. single parts protection limit max. Housing Lens from front 250 V **IP40** screw terminals brass transparent 1.61.012.061/1002 1.61.012.099/0000 5.49.229.006/1002 nickel-plated colourless 250 V IP40 1.61.012.061/1301 1.61.012.099/0000 5.49.229.006/1301 screw terminals brass transparent nickel-plated red 250 V IP40 1.61.012.061/1402 1.61.012.099/0000 5.49.229.006/1402 screw terminals brass transparent nickel-plated yellow 250 V **IP40** screw terminals brass 1.61.012.061/1502 1.61.012.099/0000 5.49.229.006/1502 transparent nickel-plated green

Technical data see page 3 - 50

3



Signal lamps with lamp socket E 14, 30.5 mm



Technical data

General information Form of lens Colour of lens Diameter of collar

Dimensions Overall height Mounting depth Mounting hole

Mechanical design Mounting Terminals

Lamp socket Lamp

With

round see order block 36 mm

see order block 58 mm 30.5 mm

ring nut screw-terminals and quick-connect terminals for 2 x 2.8 x 0.8 mm E 14 filament lamp

Electrical characteristics Voltage limit max. Power limit max.

Other specifications Degree of protection from front side

Weight

250 V 5 W

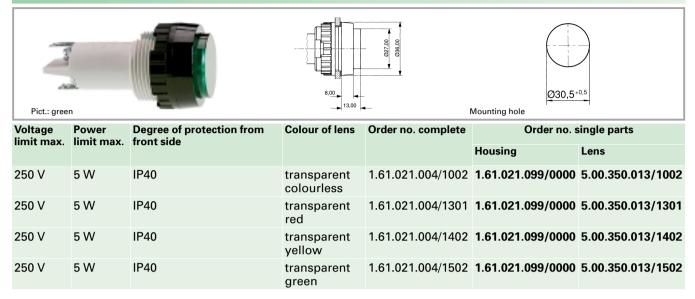
see order block 40 g

Accessories Signal lamps with lamp socket E 14, 30.5 mm

Socket	Description	Photo	Order no.	Page
	Protection against contact to VBG 5		5.50.240.065/0200	5 - 32
	Protective sleeve for terminals	-	5.52.011.031/0100	
	Fixing spanner M 25, M 30		5.58.002.020/0105	5 - 25



Signal lamps with lamp socket E 14, IP40, 30.5 mm



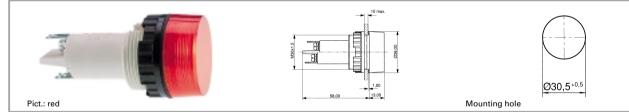
Technical data see page 3 - 52

Accessories:

Filament lamp, E 14 base, 24 - 30 V: **1.90.020.033/0000** Filament lamp, E 14 base, 24 V: **1.90.020.053/0000** Filament lamp, E 14 base, 220 - 260 V: **1.90.020.061/0000**

Single-wire screw terminal with clamp: 2×0.75 to 2.5 mm^2 , stranded core with wire end sleeve: 2×0.75 to 1.5 mm^2 , quick-connect terminal suitable for $2 \times 2.8 \times 0.8$ tin-plated for soldering.

Signal lamps with lamp socket E 14, IP40, 30.5 mm



	Power limit max.	Degree of protection from front side	Colour of lens	Order no. complete	Order no. single parts	
					Housing	Lens
250 V	5 W	IP40	transparent colourless	1.61.021.001/1002	1.61.021.099/0000	5.49.233.005/1002
250 V	5 W	IP40	transparent red	1.61.021.001/1301	1.61.021.099/0000	5.49.233.005/1301
250 V	5 W	IP40	transparent yellow	1.61.021.001/1402	1.61.021.099/0000	5.49.233.005/1402
250 V	5 W	IP40	transparent green	1.61.021.001/1502	1.61.021.099/0000	5.49.233.005/1502

Technical data see page 3 - 52

Accessories:

Filament lamp, E 14 base, 24 - 30 V: **1.90.020.033/0000** Filament lamp, E 14 base, 24 V: **1.90.020.053/0000** Filament lamp, E 14 base, 220 - 260 V: **1.90.020.061/0000**

Single-wire screw terminal with clamp: 2×0.75 to 2.5 mm^2 , stranded core with wire end sleeve: 2×0.75 to 1.5 mm^2 , quick-connect terminal suitable for $2 \times 2.8 \times 0.8$ tin-plated for soldering.

Stock items are marked by **bold printed** order numbers.



Signal lamps with lamp socket E 14, IP40, 30.5 mm



Technical data see page 3 - 52

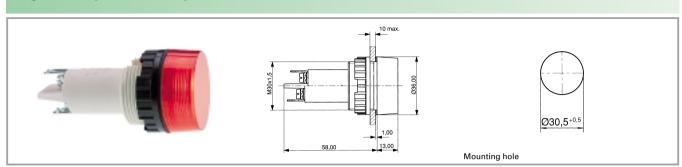
Accessories:

Filament lamp, E 14 base, 24 - 30 V: **1.90.020.105/0000** Filament lamp, E 14 base, 220 - 260 V: **1.90.020.115/0000**

Single-wire screw terminal with clamp: 2×0.75 to 2.5 mm^2 , stranded core with wire end sleeve: 2×0.75 to 1.5 mm^2 , quick-connect terminal suitable for $2 \times 2.8 \times 0.8$ tin-plated for soldering.



Signal lamps with lamp socket BA 15d, 30.5 mm



Technical data

General information Form of lens Colour of lens Diameter of collar

Dimensions Overall height Mounting depth Mounting hole

Mechanical design Mounting Terminals

Lamp socket Lamp

With

round see order block 36 mm

see order block 58 mm 30.5 mm

ring nut screw-terminals and quick-connect terminals for 2 x 2.8 x 0.8 mm BA 15 d filament lamp

Electrical characteristics Voltage limit max. Power limit max.

Other specifications Degree of protection from front side

Weight

see order block 40 g

250 V

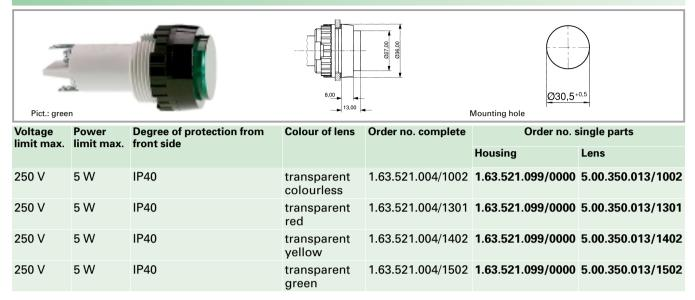
5 W

Accessories Signal lamps with lamp socket BA 15d, 30.5 mm

With Socket	Description	Photo	Order no.	Page
	Protection against contact to VBG 5		5.50.240.065/0200	5 - 32
	Protective sleeve		5.52.011.031/0100	
	Fixing spanner M 25, M 30		5.58.002.020/0105	5 - 25



Signal lamps with lamp socket BA 15d, IP40, 30.5 mm



Technical data see page 3 - 56

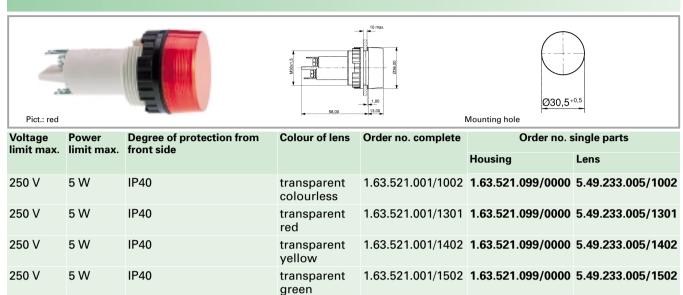
Accessories:

Filament lamp, BA 15d base, 12 - 15 V: **1.90.070.003/0000** Filament lamp, BA 15d base, 24 - 30 V: **1.90.070.004/0000** Filament lamp, BA 15d base, 24 V: **1.90.070.053/0000** Filament lamp, BA 15d base, 220 - 260 V: **1.90.070.061/0000**

Single-wire screw terminal with clamp: 2×0.75 to 2.5 mm^2 , stranded core with wire end sleeve: 2×0.75 to 1.5 mm^2 , quick-connect terminal suitable for $2 \times 2.8 \times 0.8$ tin-plated for soldering.



Signal lamps with lamp socket BA 15d, IP40, 30.5 mm



Technical data see page 3 - 56

Accessories:

With

Socket

Filament lamp, BA 15d base, 12 - 15 V: **1.90.070.003/0000** Filament lamp, BA 15d base, 24 - 30 V: **1.90.070.004/0000** Filament lamp, BA 15d base, 24 V: **1.90.070.053/0000** Filament lamp, BA 15d base, 220 - 260 V: **1.90.070.061/0000**

Single-wire screw terminal with clamp: 2×0.75 to 2.5 mm^2 , stranded core with wire end sleeve: 2×0.75 to 1.5 mm^2 , quick-connect terminal suitable for $2 \times 2.8 \times 0.8$ tin-plated for soldering.

Signal lamps with lamp socket BA 15d, IP40, 30.5 mm 00.960 Ø30,5^{+0,5} 38 N Pict.: yellow Mounting hole Voltage Power Degree of protection from Colour of lens Order no. complete Order no. single parts limit max. limit max. front side Housing Lens 250 V 1.63.521.011/1002 1.63.521.099/0000 5.49.233.008/1002 5 W **IP40** transparent colourless 250 V 5 W IP40 transparent 1.63.521.011/1301 1.63.521.099/0000 5.49.233.008/1301 red 250 V **IP40** 1.63.521.011/1402 1.63.521.099/0000 5.49.233.008/1402 5 W transparent yellow

transparent green

Technical data see page 3 - 56

5 W

Accessories:

250 V

Filament lamp, BA 15d base, 24 - 30 V: **1.90.070.105/0000** Filament lamp, BA 15d base, 220 - 260 V: **1.90.070.109/0000**

IP40

Single-wire screw terminal with clamp: 2×0.75 to 2.5 mm^2 , stranded core with wire end sleeve: 2×0.75 to 1.5 mm^2 , quick-connect terminal suitable for $2 \times 2.8 \times 0.8$ tin-plated for soldering.

1.63.521.011/1502 1.63.521.099/0000 5.49.233.008/1502