

Chipsmall Limited consists of a professional team with an average of over 10 year of expertise in the distribution of electronic components. Based in Hongkong, we have already established firm and mutual-benefit business relationships with customers from, Europe, America and south Asia, supplying obsolete and hard-to-find components to meet their specific needs.

With the principle of "Quality Parts, Customers Priority, Honest Operation, and Considerate Service", our business mainly focus on the distribution of electronic components. Line cards we deal with include Microchip, ALPS, ROHM, Xilinx, Pulse, ON, Everlight and Freescale. Main products comprise IC, Modules, Potentiometer, IC Socket, Relay, Connector. Our parts cover such applications as commercial, industrial, and automotives areas.

We are looking forward to setting up business relationship with you and hope to provide you with the best service and solution. Let us make a better world for our industry!



Contact us

Tel: +86-755-8981 8866 Fax: +86-755-8427 6832

Email & Skype: info@chipsmall.com Web: www.chipsmall.com


Address: A1208, Overseas Decoration Building, #122 Zhenhua RD., Futian, Shenzhen, China





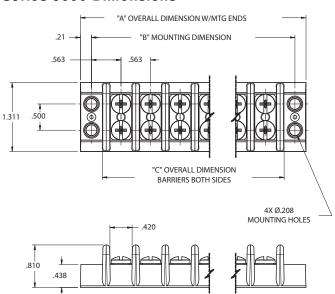


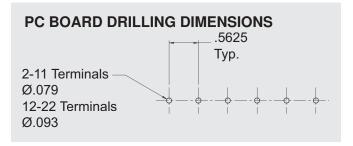
Series 5600 .563" (14.29mm) Center-to-Center Spacing



Series 5600 Variations 0 = Flush Mount 1 = Turret Type Solder Terminal

Series 5600 Dimensions



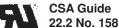


Features:

- Durable, Hi-Temp, phenolic is self-extinguishing, resists breakage and conforms to UL94V-0
- Terminal Flexibility is ideal for surface mount, sub-panel or chassis connections. One thru 22 terminals. 9/16" center-tocenter spacing.
- Economical Closed-Back Design does not require costly insulation strip
- Broad Wire Range using 8-32 or 10-32 external twin screws, UL recognized for No. 22 AWG to No. 10 AWG.
 Variations include double solder lug, single solder lug, wire wrap and printed circuit pin
- UL Electrical Ratings 50Amp up to 600VAC dependent on options
- · Field Wiring to 40A
- Factory Wiring to 50A
- Recognition
 Various terminal types are UL recognized and CSA certified.



UL Standard 1059, Guide No. XCFR2





Designed to meet IEC 947-7-1

Specifications:

Center-to-Center Spacing: .563" (14.29mm)

Wire Range: No. 22AWG to No. 8AWG (No. 8 with ring lug

for #10 screw only)

No. of Terminals: 1 thru 22

Voltage Rating: 600V

Tightening Torque: 16 in.-lbs. with #8 screws 20 in.-lbs. with #10 screws

Current Rating:

50A with #8 or #10 screw and ring lug

40A with #10 screw 35A with #8 Screw

(Options may affect current rating)

Housing:

Material Phenolic

Continuous Use

Temp. (UL Index) 150°C (302°F)

Flammability Rating 94V-0

Water Absorption

(24 hrs. % wt. gain) .1%

Breakdown Voltage:

Terminal - Terminal 7,500 Vrms
Terminal - Ground 6,000 Vrms



How to Order

56 0 0 0 0 00 0

MOLDING DESIGN

- 1 = Barriers Both Sides
- 2 = w/ Mounting Ends
- 3 = Y Pin with Barriers
- 4 = Y Pin with Mounting Ends
- 5 Thru 9 to be assigned.

TERMINATION DESIGN

Part No. Digit	Terminal Plate Type	Screw Type	Approval	*Field/ Factory
0 =	STEEL	STEEL	UR/cUR	2
1 =	STEEL	**BRASS	UR	1

- ** SEMS NOT AVAILABLE IN BRASS
- *1 = FACTORY WIRING ONLY
- 2 = FACTORY & FIELD WIRING

SCREW SIZE 1

0 = 8-32 Thread 1 = 10-32 Thread

		1 =		
Number	Dimensions			
of Terminals	"A" (Min-Max) Overall Dim. w/ Mounting Ends	"B" (Min-Max) Mounting Dim.		
1	1.551–1.539	1.131–1.119		
2	2.116–2.100	1.694–1.682		
3	2.680-2.660	2.258–2.242		
4	3.245–3.221	2.823–2.803		
5	3.809–3.781	3.387–3.363		
6	4.374–4.342	3.952–3.924		
7	4.938-4.902	4.516–4.484		
8	5.503-5.463	5.081–5.045		
9	6.067–6.023	5.645–5.605		
10	6.632–6.584	6.210–6.166		
11	7.196–7.144	6.774–6.726		
12	7.761–7.705	7.339–7.287		
13	8.325-8.265	7.903–7.847		
14	8.888–8.828	8.468–8.408		
15	9.452–9.388	9.030-8.970		
16	10.017–9.949	9.595–9.531		
17	10.581–10.509	10.159–10.091		
18	11.146–11.070	10.724–10.652		
19	11.710–11.630	11.288–11.212		
20	12.273–12.193	11.853–11.773		
21	12.837–12.753	12.415–12.335		
22	13.402–13.314	12.978–12.898		

Dimensions shown are ± 0.030"

SPECIALS OR OPTIONAL DESIGNS

- 0 = None
- 1 = Double Tab, Flat (TB91)
- 2 = Double Tab, 45° Bend (TB92)
- 3 = Double Tab, 90° Bend (TB93)
- 7 = Single Tab, Flat (TB97)
- 8 = Single Tab, 45° Bend (TB98)
- 9 = Single Tab, 90° Bend (TB99) A thru Z to be assigned by engineering for special configurations (optional jumper available)

NUMBER OF POLES AVAILABLE

Available

01-22 w/ Mounting Ends

01-22 w/ Barriers Both Ends

SCREW TYPE

- 0 = Binder Head, Combo Slot, Zinc Plated, Steel
- 2 = Binder Head, Combo Slot, Nickel Plated, Brass
- 4 = Wire Clamp Sems, Combo Slot, Zinc Plated, Steel
- 6 = Quick Connects Tabs Supplied w/ Binder Head (see special options)



Double Sided	Single Sided
TB91	TB97
TB92	/ TB98
TB93	l TB99

Series 5600 Accessories

QUICK CONNECT TERMINALS

.250" x .032" quick connect tabs available in 6 different styles. Tin-plated brass tabs are held in place by terminal screws. Terminal blocks can accommodate 1 to 6 terminations per pole. Factory assembled or shipped bulk.

WIRE CLAMPS

Wire clamp captivated screws eliminate the need for lugs. Available for both 8-32 & 10-32 thread options, these screws accept up to No. 10AWG wire and may be factory installed or shipped bulk.

TERMINAL BLOCK JUMPERS

Jumpers constructed of plated brass permit connections of 2 poles

