imall

Chipsmall Limited consists of a professional team with an average of over 10 year of expertise in the distribution of electronic components. Based in Hongkong, we have already established firm and mutual-benefit business relationships with customers from, Europe, America and south Asia, supplying obsolete and hard-to-find components to meet their specific needs.

With the principle of "Quality Parts, Customers Priority, Honest Operation, and Considerate Service", our business mainly focus on the distribution of electronic components. Line cards we deal with include Microchip, ALPS, ROHM, Xilinx, Pulse, ON, Everlight and Freescale. Main products comprise IC, Modules, Potentiometer, IC Socket, Relay, Connector. Our parts cover such applications as commercial, industrial, and automotives areas.

We are looking forward to setting up business relationship with you and hope to provide you with the best service and solution. Let us make a better world for our industry!



Contact us


Tel: +86-755-8981 8866 Fax: +86-755-8427 6832 Email & Skype: info@chipsmall.com Web: www.chipsmall.com Address: A1208, Overseas Decoration Building, #122 Zhenhua RD., Futian, Shenzhen, China






59085 Vane Sensor





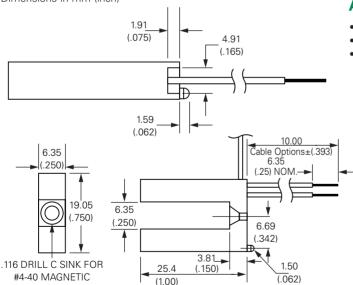
Agency Approvals



Note: Contact Littelfuse for specific agency approval ratings

Dimensions

Dimensions in mm (inch)



Description

The 59085 is a reed vane sensor with integral actuator magnet. It's actuation occurs when a suitable low carbon steel vane passes through the slot between the magnet and switch. It is normally open, normally closed, high voltage normally closed or changeover contacts. It is capable of switching up to 265Vac/300Vdc at 10VA. It is ideally suited to position and limit sensing, security, linear actuator, industrial process control and shaft rotation applications.

Features

- Sensor and magnet contained in single housing
- Sensor operates when ferrous vane passes through slot

Benefits

 Hermetically sealed, magnetically operated contacts continue to operate long after optical and other technologies fail due to contamination

Applications

- Position and limit sensing
- Security system switch
- Linear actuators

- Choice of cable length and connector
- Quick and reliable single screw mounting with location feature
- No standby power requirement
- Industrial process control
- Shaft rotation sensing

© 2016 Littelfuse Revised: 05/11/16 Specifications are subject to change without notice.

59085 Vane Sensor

Electrical Ratings

Contact Type			Normally Open	Change Over	Normally Closed	Normally Closed H.V.
Switch Type			1	3	4	5
Contact Rating ¹		VA/Watt - max.	5	5	10	10
Voltage ⁴	Switching ² Breakdown ³	Vdc - max. Vac - max. Vdc - min.	175 120 200	175 120 200	200 140 250	300 265 400
Current ⁴	Switching ² Carry	Adc - max. Aac - max. Adc - max.	0.25 0.18 1.5	0.25 0.18 1.5	0.5 0.35 1.2	0.4 0.30 1.4
Resistance ⁵	Contact, Initial Insulation	Ω - max. Ω - min.	0.2 10 ⁹	0.2 10 ⁹	0.2 10 ¹⁰	0.2 10 ¹⁰
Capacitance	Contact	pF - typ.	0.3	0.3	0.3	0.2
Temperature	Operating	°C	-40 to +105	-40 to +105	-40 to +105	-20 to +105

Product Characteristics

Operate Time ⁶		ms - max.	3.0	3.0	1.0	1.0
Release Time 6		ms - max.	3.0	3.0	1.0	1.0
Shock 7	11ms ½ sine	G - max.	50	50	100	100
Vibration ⁷	50-2000 Hz	G - max.	30	30	30	30

Notes:

1. Contact rating - Product of the switching voltage and current should never exceed the wattage rating. Contact Littelfuse for additional load/life information.

2. When switching inductive and/or capacitive loads, the effects of transient voltages and/or currents should be considered. Refer to Application Notes AN108A and AN107 for details. 3. Breakdown Voltage - per MIL-STD-202, Method 301.

4. Electrical Load Life Expectancy - Contact Littelfuse with voltage, current values along with type of load.

5. This resistance value is for 11.81mm wire length. Resistance changes when wire lengthens.

6. Operate (including bounce)/Release Time - per EIA/NARM RS-421-A, diode suppressed coil (Coil II).

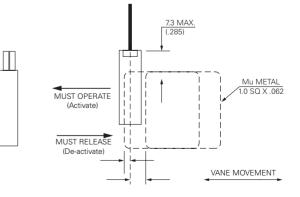
7. Shock and Vibration - per EIA/NARM RS-421-A and MIL-STD-202.

8. For custom modifications to the wire length or size, or adding a special connector, please contact Littelfuse.

Activation

Select Option				
Switch Type		Activation Distance mm (inch) Average	De-Activation Distance mm (inch) Average	
1	Normally Open	1.4 (055)	5.5 (.216)	
3	Change Over	1.4 (055)	5.5 (.216)	
4	Normally Closed	1.4 (055)	5.5 (.216)	
5	High Voltage (Normally Closed)	1.4 (055)	5.5 (.216)	

Schematics	Switch Type
Black Black	1
Black Blue White	3
Black Black	4 and 5





Cable Length Specification

able Type: 24 AWG 7/32 PVC 105°C UL1430/UL1569				
Select Option	Cable Length mm (inch)			

300 (11.81)

Termination Specification

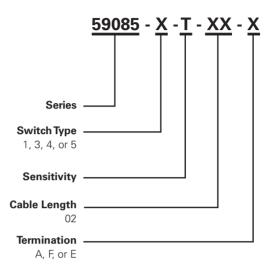
Termination Options

02

(

Select Option	Description (Two-wire versions illustrated)			
А	Tinned leads (6.4±0.76)mm			
F	Untinned leads (6.4±0.76)mm			
E	JST type XHP 2.5mm pitch			

Part Numbering System



Packaging

Packaging Option	Packaging Specification	Quantity	Quantity & Packaging Code	Taping Width
Bulk	Bulk	500	N/A	N/A