

Chipsmall Limited consists of a professional team with an average of over 10 year of expertise in the distribution of electronic components. Based in Hongkong, we have already established firm and mutual-benefit business relationships with customers from, Europe, America and south Asia, supplying obsolete and hard-to-find components to meet their specific needs.

With the principle of "Quality Parts, Customers Priority, Honest Operation, and Considerate Service", our business mainly focus on the distribution of electronic components. Line cards we deal with include Microchip, ALPS, ROHM, Xilinx, Pulse, ON, Everlight and Freescale. Main products comprise IC, Modules, Potentiometer, IC Socket, Relay, Connector. Our parts cover such applications as commercial, industrial, and automotives areas.

We are looking forward to setting up business relationship with you and hope to provide you with the best service and solution. Let us make a better world for our industry!



# Contact us

Tel: +86-755-8981 8866 Fax: +86-755-8427 6832

Email & Skype: info@chipsmall.com Web: www.chipsmall.com

Address: A1208, Overseas Decoration Building, #122 Zhenhua RD., Futian, Shenzhen, China









# Isolated, Wide Bandwidth Millivolt and Voltage Input

5B40 & 5B41

### **FEATURES**

Isolated Analog Input Voltages.
Amplifies, Protects, and Filters Analog Input.
10kHz bandwidth which ideally suits them to measuring signals that vary rapidly with time.
Generates an output of -5V to +5V.

Module circuitry can withstand 240v rms at the input screw-terminals.

All 5B40 & 5B41 series modules are mix-and-match and Hot Swappable.

#### **APPLICATIONS**

Industrial signal conditioning Industrial signal isolation Industrial signal filtering

#### **PRODUCT OVERVIEW**

The 5B Series represents an innovative generation of low cost, high performance plug-in signal conditioners. Designed for industrial applications, these modules incorporate highly reliable transformer-based isolation and automated surface-mount manufacturing technology. They are compact, economical components whose performance exceeds that available from more expensive devices. Combining 1500 V rms continuous isolation, +0.05% calibrated accuracy, small size and low cost, the 5B Series is an attractive alternative to expensive signal conditioners and in-house designs

All modules are potted and identical in pin-out and size (2.27" x 2.32" x 0.595"). They can be mixed and matched, permitting users to address their exact needs, and may be "hot swapped without disturbing field wiring or power. The isolated input modules provide 0 to +5V or +5V outputs and accept J, K, T, E, R, S, N, or B type thermocouples.

These modules feature complete signal conditioning functions including 240 V rms input protection, filtering, chopper stabilized low drift +1 uV/oC amplification, 1500 V rms isolation, and sensor excitation when required.

All modules feature excellent common mode rejection and meet industrial transient surge withstand specifications.

#### Rev. 0

Information furnished by Analog Devices is believed to be accurate and reliable. However, no responsibility is assumed by Analog Devices for its use, nor for any infringements of patents or other rights of third parties that may result from its use. Specifications subject to change without notice. No license is granted by implication or otherwise under any patent or patent rights of Analog Devices. Trademarks and registered trademarks are the property of their respective companies.

#### **FUNCTIONAL BLOCK DIAGRAM**

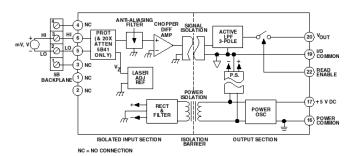


Figure 1. 5B40 and 5B41 Functional Block Diagram

There are also a number of backplanes and mounting sockets which provide a complete signal conditioning solution for end users. Each backplane incorporates screw terminals for field wiring inputs and outputs and cold junction sensors for thermocouple applications.

These signal conditioners are designed to provide an easy and convenient solution to signal conditioning problems of both designers and end users in measurement and control applications. Typical uses include microcomputer-based measurement systems, standard data acquisition systems, programmable controllers, analog recorders and dedicated control systems. The 5 B series modules are ideally suited to applications where monitoring and control of temperature, pressure, flow, rotation and other analog signals are required.

The 5B Series modules and backplanes are approved by Factory Mutual (FM) and the 5B Series modules are approved by the Canadian Standards Association (CSA) for use in Class 1, Division 2, Groups A, B, C, and D locations. These approvals certify that the 5B Series is suitable for use in locations where a hazardous concentration of flammable gas may exist only under fault conditions of operation. Equipment of this category is called "nonincendive" and they need no special enclosures or other physical safeguards.

The 5B series modules and backplanes have been tested and passed the stringent heavy industrial requirements of the European Union's electromagnetic compatibility (ENC) directive – EN50082-1 and EN50081-2. When used according to installation directions (refer to 5B series User Manual), any errors caused by EMI/RFI interference will be less than 0.1% of the full scale 5B measurement range for field strengths up to 10 V/M and frequencies up to 1 GHz.

## **GENERAL DESCRIPTION**

The 5B40 and 5B41 are wide-bandwidth single-channel signal conditioning modules that amplify, protect, filter and isolate analog input voltages. Both modules provide a 10 kHz bandwidth which ideally suits them to measuring signals that vary rapidly with time. Examples include pressure inside a plastic injection molding machine, strain on an automobile chassis during a crash test and vibrations on a machine bearing shortly before failure.

The 5B40 and 5B41 protect the computer side from damage due to field-side over-voltage faults. All models withstand 240V rms at their input terminals without damage thereby shielding computer-side circuitry from field-side over-voltage conditions. In addition, 5B40 and 5B41 Series modules are mix-and-match and hot swappable, so can be inserted or removed from any socket in the same backplane without disrupting system power.

A chopper-stabilized input amplifier provides low drift and stable gain. At the amplifier input, a stable, laser-trimmed zero-scale input offset is subtracted from the input signal to set the zero-scale value. For user convenience, the zero can be optionally factory-set to meet custom needs, This allows

suppression of a zero-scale input value many times larger than the total span for precise expanded-scale measurements.

A single-pole anti-aliasing filter resides at each modules input. A three-pole, low-pass filter in the output stage sets the bandwidth and yields optimal noise performance for accurate measurement of small signals in high electrical noise.

Signal isolation by transformer coupling uses a proprietary modulation technique for linear, stable and reliable performance. The differential input circuit on the field side is fully floating, eliminating the need for any input grounding. A demodulator on the computer side of the signal transformer recovers the original signal, which is then filtered and buffered to provide a low-noise, low-impedance output signal. The output common must be kept within 3Vdc of power common.

A series output switch eliminates the need for external multiplexing in many applications. The switch is turned on by an active-low enable input. If the switch is to be on at all times, the enable-input should be grounded to power common as it is on the 5B01 and 5B08 backplanes.



Figure 2

## 5B40 and 5B41 Models Available

Model	Input Range	Output Range	Model	Input Range	Output Range
5B40-01	-10 mV to +10 mV	-5 V to +5 V	5B41-01	-1 V to +1 V	-5 V to +5 V
5B40-02	-50 mV to +50 mV	-5 V to +5 V	5B41-02	-5 V to +5 V	-5 V to +5 V
5B40-03	-100 mV to +100 mV	-5 V to +5 V	5B41-03	-10 V to +10 V	-5 V to +5 V
5B40-04	-10 mV to +10 mV	0 V to +5 V	5B41-04	-1 V to +1 V	0 V to +5 V
5B40-05	-50 mV to +50 mV	0 V to +5 V	5B41-05	-5 V to +5 V	0 V to +5 V
5B40-06	-100 mV to +100 mV	0 V to +5 V	5B41-06	-10 V to +10 V	0 V to +5 V
5B40-Custom	*	*	5B41-07	-20 V to +20 V	-5 V to +5 V
			5B41-Custom	*	*

<sup>\*</sup> Custom Input/Output ranges are available. Refer to configuration guide.

## 5B40 and 5B41 Specifications

Description	Model 5B40	Model 5B41			
	Input Ranges				
Standard Ranges	±10 mV to ±100 mV	±1 V to ±20 V			
Custom Ranges	±5 mV to ±500 mV	±0.5 V to ±20 V			
Output Ranges (R <sub>L</sub> > 50 kΩ) <sup>4</sup>	-5 V to +5 V or 0 V to +5 V	*			
	Accuracy <sup>2</sup>				
Initial @ +25°C	±0.05% Span ±10 μV RTI ±0.05% (Vz¹)	±0.05% Span ±0.05% (Vz <sup>1</sup> )			
Nonlinearity	±0.02% Span	*			
Input Offset vs. Temperature	±1 μV/°C	±20 μV/°C			
Output Offset vs. Temperature	±40 μV/°C	*			
Gain vs. Temperature	±25 ppm of Reading/°C	±50 ppm of Reading/°C			
Input Bias Current	±3 nA	±0.2 nA			
	Input Resistance				
Power On	200 ΜΩ	650 kΩ			
Power Off	40 kΩ	650 kΩ			
Overload	40 kΩ	650 kΩ			
Noise					
Input, 0.1 Hz to 10 Hz Bandwidth	0.4 μV rms	2 μV rms			
Output, 100 kHz Bandwidth	10 mV peak-peak	*			
Bandwidth, -3 dB	10 kHz	*			
Output Rise Time, 10% to 90% Span	35 µs	*			
Common-Mode Voltage (CMV) <sup>3</sup>					
Input-to-Output, Continuous	1500 V rms, maximum	*			
Output-to-Power, Continuous	±3 V maximum	*			
Transient	ANSI/IEEE C37.90.1-1989	*			

	Common-Mode Rejection (CMR)				
1 k $\Omega$ Source Imbalance, 50/60 Hz	100 dB	90 dB			
Normal Mode Rejection	-3 dB @ 10 kHz	*			
	Input Protection				
Continuous	240 V rms, maximum	*			
Transient	ANSI/IEEE C37.90.1-1989	*			
Output Resistance	50 Ω	*			
Voltage Output Protection	Continuous Short to Ground	*			
Output Selection Time	6 µs @ C <sub>load</sub> = 0 to 2,000 pF	*			
Output Enable Control					
Max Logic "0"	+1 V	*			
Min Logic "1"	+2.5 V	*			
Max Logic "1"	+36 V	*			
Input Current "0"	0.4 mA	*			
Power Supply Voltage	+5 V ±5%	*			
Power Supply Current	30 mA	*			
Power Supply Sensitivity, RTI	±2 μV/Vs%	±0.4 mV/Vs%			
Mechanical Dimensions	2.275" x 2.375" x 0.595" (57.8 mm x 59.1 mm x 15.1 mm)	*			
Environmental					
Temperature Range					
Rated Performance	-25°C to +85°C	*			
Operating	-40°C to +85°C	*			
Storage	-40°C to +85°C	*			
Relative Humidity	0 to 93% @ +40°C non-condensing	*			
RFI Susceptibility	±0.5% Span error @ 400 MHz, 5 Watt, 3 ft	*			

<sup>\*</sup> Specifications same as model 5B40. 

<sup>1</sup> Vz is the nominal input voltage that results in a 0 V output. 

<sup>2</sup> Includes the combined effects of repeatability, hysteresis, and nonlinearity and assumes  $R_L > 50 \text{ k}\Omega$ . Loads heavier than 50 k $\Omega$  will degrade nonlinearity and gain temperature

coefficient.

The output common must be kept within ±3 V of power common. Specifications subject to change without notice.

## PIN CONFIGURATIONS AND FUNCTIONAL DESCRIPTIONS

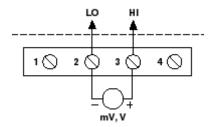


Figure 3 5B40 & 5B41 Input Field Connections

Table 1. Pin Function Descriptions—

Pin No.	Description
2	LO
3	HI

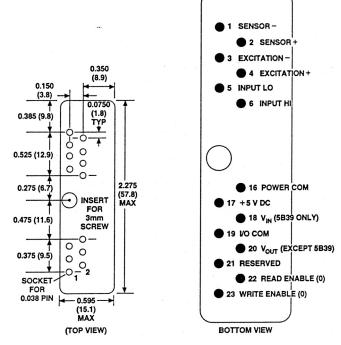


Figure 4 . Model 5B Series Module, with pin-out assignments.

## **ESD CAUTION**

ESD (electrostatic discharge) sensitive device. Electrostatic charges as high as 4000 V readily accumulate on the human body and test equipment and can discharge without detection. Although this product features proprietary ESD protection circuitry, permanent damage may occur on devices subjected to high energy electrostatic discharges. Therefore, proper ESD precautions are recommended to avoid performance degradation or loss of functionality.



# **OUTLINE DIMENSIONS**

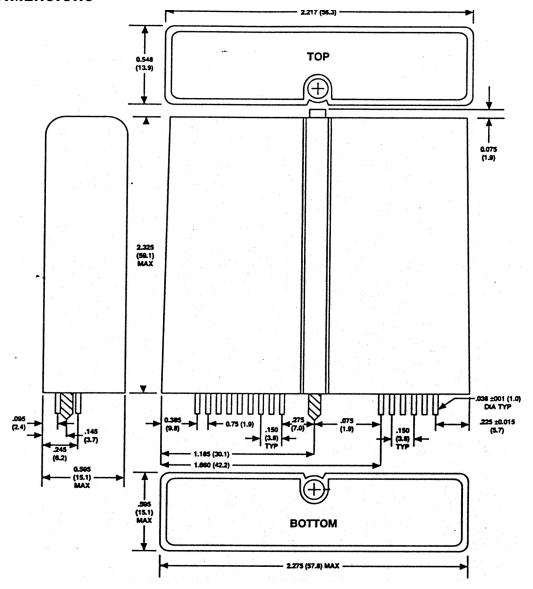


Figure 5. Outline Dimensions

5B40 & 5B41

# NOTES

L	D	1	n	&	L	D	1	1
J	D	4	u	œ	J	D	4	ı

NOTES

