

Chipsmall Limited consists of a professional team with an average of over 10 year of expertise in the distribution of electronic components. Based in Hongkong, we have already established firm and mutual-benefit business relationships with customers from, Europe, America and south Asia, supplying obsolete and hard-to-find components to meet their specific needs.

With the principle of "Quality Parts, Customers Priority, Honest Operation, and Considerate Service", our business mainly focus on the distribution of electronic components. Line cards we deal with include Microchip, ALPS, ROHM, Xilinx, Pulse, ON, Everlight and Freescale. Main products comprise IC, Modules, Potentiometer, IC Socket, Relay, Connector. Our parts cover such applications as commercial, industrial, and automotives areas.

We are looking forward to setting up business relationship with you and hope to provide you with the best service and solution. Let us make a better world for our industry!



# Contact us

Tel: +86-755-8981 8866 Fax: +86-755-8427 6832

Email & Skype: info@chipsmall.com Web: www.chipsmall.com

Address: A1208, Overseas Decoration Building, #122 Zhenhua RD., Futian, Shenzhen, China







## IEC Appliance Inlet C8 polarized, Screw-on Mounting, Front Side, Solder, Quick Connect or PCB Terminal



# C8 polarized



70° C









# **Description**

- Panel Mount
- Screw-on mounting, from front side
- Appliance Inlet , Pin temperature 70 °C , Protection class II
- Solder, Quick Connect or PCB Terminal

#### **Approvals**

- VDE Certificate Number: 40034368
- UL File Number: E96454

#### Weblinks

pdf datasheet, html-datasheet, General Product Information, RoHS, CHINA-RoHS, REACH, Distributor-Stock-Check, Accessories, Detailed request for product

#### **Technical Data**

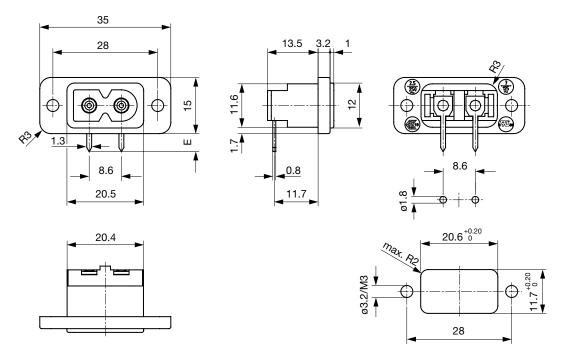
Ratings IEC	2.5 A / 250 VAC; 50 Hz
Ratings UL/CSA	2.5 A / 250 VAC; 60 Hz
	7 A / 125 VAC; 60 Hz
Dielectric Strength	> 1.5 kVAC between L-N
	> 3 kVAC between L/N-PE
	(1 min/50 Hz)
Allowable Operation Tempe-	-25 °C to 70 °C
rature	
IP-Protection	from front side IP 20 acc. to IEC 60529
Insulation cover	Suitable for appliances with protection
	class II acc. to IEC 61140
Material: Housing	PA6, black / grey / white, UL 94V-0

appliance inlet/-outlet	C8p acc. to IEC 60320-1
	UL 498, CSA C22.2 no. 42 (for cold
	conditions) pin-temperature 70 °C,
	2.5 A, Protection Class II

Detailed information on product approvals, code requirements, usage instructions and detailed test conditions can be looked up in General Product Information

#### **Dimensions**

Solder terminals for PCB

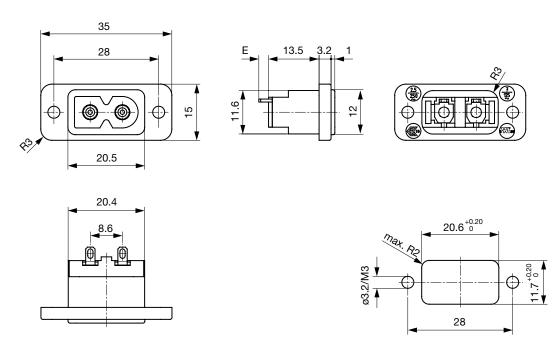


E: PCB terminal standard: 4.8 mm

E: PCB terminal short: 3.2 mm

E: PCB terminal long: 5.9 mm

# Terminals orientation A

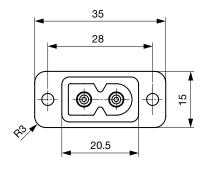


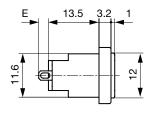
E: Solder terminals short: 3.6 mm (L=4.8 mm)

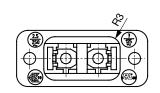
E: Solder terminals long: 7.3 mm (L=8.5 mm)

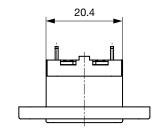
E: Quick connect terminals 2.8x0.8 mm: 9.6 mm

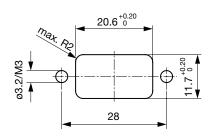
#### Terminals orientation B












- E: Solder terminals short: 3.6 mm (L=4.8 mm)
- E: Solder terminals long: 7.3 mm (L=8.5 mm)
- E: Quick connect terminals 2.8x0.8 mm: 9.6 mm

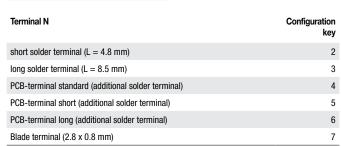
#### Config. Code

## 2577 - H - A B C 0- D - E G F

The characters are placeholders for the correspondingly keys of selections from the key tables.



Terminal L	Configuration key
Blade terminal (2.8 x 0.8 mm)	7
PCB-terminal (standard)	А
PCB-terminal (short)	В
PCB-terminal (long)	С



2577 - H - A **B** C 0- D - E G F = **Terminals** 

Symbols similar as in table A

Terminal N	Configuration key
PCB-terminal (standard)	А
PCB-terminal (short)	В
PCB-terminal (long)	С
Symbols similar as in table A	

# 2577 - H - A B **C** 0- D - E G F = **Terminals**

Terminal Ground	Configuration key
without terminal	0

Symbols similar as in table A

# 2577 - H - A B C 0- D - E G F = Color

Color	Configuration key
Black	A
Grey	В
White	D

# 2577 - H - A B C 0- D - E G F = Style

Style	Configuration key		
flange with countersunk holes	1		
flange with through holes	2		

# 2577 - H - A B C O- D - E G F = Mass S

Mass "s"	Configuration key
00	

The dimension "S" is dispalyed in  $(^1/_{10}$  mm). This information is also valid for the

#### 2577 - H - A B C O- D - E G **F** = **Orientation of Terminals**

Orientation of Terminals	Configuration key
horizontal	Α
vertical	В

#### **All Variants**

Terminals L / N	Orientation of Ter- minals	Color	Style	Config. Code	Order Number	
short solder terminal ( $L = 4.8 \text{ mm}$ )	horizontal	Black	flange with through holes	2577-X-2200-A-200A	6160.0101	
long solder terminal ( $L = 8.5 \text{ mm}$ )	horizontal	Black	flange with through holes	2577-X-3300-A-200A	6160.0102	
PCB-terminal standard (additional solder terminal)	horizontal	Black	flange with through holes	2577-X-4400-A-200A	6160.0103	
PCB-terminal (short)	horizontal	Black	flange with through holes	2577-X-BB00-A-200A	6160.0104	
PCB-terminal (long)	horizontal	Black	flange with through holes	2577-X-CC00-A-200A	6160.0105	
Blade terminal (2.8 x 0.8 mm)	horizontal	Black	flange with through holes	2577-X-7700-A-200A	6160.0106	
short solder terminal (L = 4.8 mm)	vertical	Black	flange with through holes	2577-X-2200-A-200B	6160.0143	

The listet variants should be available from stock Other versions on request www.schurter.com/contact

Most Popular.

Availability for all products can be searched real-time: http://www.schurter.com/en/Stock-Check/Stock-Check-SCHURTER

Packaging unit 100 Pcs

#### **Mating Outlets/Connectors**

Category / Description



Power Supply Cord Overview complete

Cord Sets 2.5 A, North America, Black, 2.5 m, SVT 2x18AWG, IEC C7p, 002500 mm, SVT 2x18 AWG, black

Power Supply Cord further types to 2577