# imall

Chipsmall Limited consists of a professional team with an average of over 10 year of expertise in the distribution of electronic components. Based in Hongkong, we have already established firm and mutual-benefit business relationships with customers from, Europe, America and south Asia, supplying obsolete and hard-to-find components to meet their specific needs.

With the principle of "Quality Parts, Customers Priority, Honest Operation, and Considerate Service", our business mainly focus on the distribution of electronic components. Line cards we deal with include Microchip, ALPS, ROHM, Xilinx, Pulse, ON, Everlight and Freescale. Main products comprise IC, Modules, Potentiometer, IC Socket, Relay, Connector. Our parts cover such applications as commercial, industrial, and automotives areas.

We are looking forward to setting up business relationship with you and hope to provide you with the best service and solution. Let us make a better world for our industry!



# Contact us

Tel: +86-755-8981 8866 Fax: +86-755-8427 6832 Email & Skype: info@chipsmall.com Web: www.chipsmall.com Address: A1208, Overseas Decoration Building, #122 Zhenhua RD., Futian, Shenzhen, China



Model 64

#### Features:

- 1/4" square
- Cermet





# Electrical

Standard Resistance Range, Ohms	10 to 1Meg		
Standard Resistance Tolerance	±10%		
Input Voltage, Maximum	200Vdc or rms not to exceed power rating		
Slider Current, Maximum	100mA or within rated power, whichever is less		
Power Rating, Watts	0.25 at 85°C derating to 0 at 150°C		
End Resistance, Maximum	2 Ohms		
Actual Electrical Travel, Turns, Nominal	12		
Dielectric Strength	900Vrms		
Insulation Resistance, Minimum	1,000 Megohms		
Resolution	Essentially infinite		
Contact Resistance Variation, Maximum	1% or 1 Ohms, whichever is greater		

# Environmental

eal 85°C Fluorinert®			
Temperature Coefficient, Maximum	±100ppm/°C		
Operating Temperature Range	-65°C to +150°C		
Thermal Shock	5 cycles, -65°C to +150°C (1% ΔRT, 1% ΔVR)		
Moisture Resistance	Ten 24 hour cycles (1% ART, IR 1,000 Megohms Min.)		
Shock, 6ms Sawtooth	100G's (1% ΔRT, 1% ΔVR)		
Vibration	20G's, 10 to 2,000 Hz (1% ΔRT, 1% ΔVR)		
High Temperature Exposure	250 hours at 125°C (2% ΔRT, 2% ΔVR)		
Rotational Life	200 cycles (2% ART)		
Load Life at 0.25 Watts	1,000 hours at 85°C (2% ΔRT)		
Resistance to Solder Heat	260°C for 10 sec. (1% ΔRT)		
Approximation of the second seco			

General Note

TT Electronics reserves the right to make changes in product specification without notice or liability. All information is subject to TT Electronics' own data and is considered accurate at time of going to print.

Model 64



### Mechanical

Mechanical Stops	Clutch action, both ends
Torque, Starting Maximum	3 ozin. (0.021 N-m)
Weight, Nominal	.014 oz. (0.40 grams)

### **Packaging Information**

#### Standard: Tubes

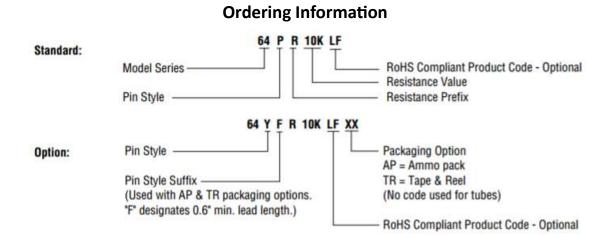
All units oriented with #1 pin to same side.

	Pin Style		P,W,Y	X,Z
Magazine	Width	=	0.38" (9.65 mm)	0.38" (9.65 mm)
	Height	=	0.62" (15.75mm)	0.62" (15.75mm)
	Length	=	14.5" (368 mm)	16.9" (429 mm)
Capacity =		=	50 Units	50 Units

#### Option: Tape & Reel, Ammo Pack (Available only for 64Y and 64Z) All units oriented with #1 pin to the right of the direction of feed.

	Seat Plane to Centerline of Sprocket Hole	=	.71" (18 mm)
Таре	Width	=	18 mm
	Sprocket	=	Single Hole .50" spacing
	Capacity	=	1,000 Units
Reel	Diameter	=	14" (363 mm)
Ammo	Tape Fold	=	12"
	Box	=	1.8" x 13" x 10"

(46mm x 330mm x 254mm)



General Note

TT Electronics reserves the right to make changes in product specification without notice or liability. All information is subject to TT Electronics' own data and is considered accurate at time of going to print.

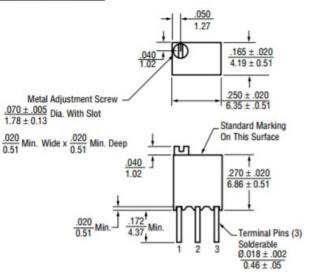
# Model 64

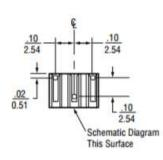


## **Outline Drawings**

#### TOP ADJUSTMENT (Inch/mm)

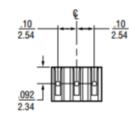
Model 64W and 64Y





Model 64Y

Model 64W

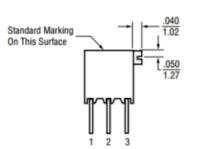


Note: Model 64W dimensions applicable to all models except as noted.

#### SIDE ADJUSTMENT (Inch/mm)

Model 64X and 64Z

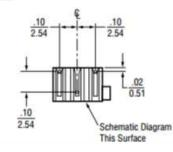
↓ 1.02



.092 2.34

Model 64X

Model 64Z



General Note

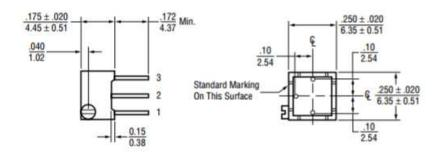
TT Electronics reserves the right to make changes in product specification without notice or liability. All information is subject to TT Electronics' own data and is considered accurate at time of going to print.

Model 64

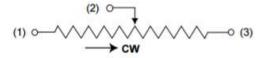



### **Outline Drawings**

Model 64P



### **Circuit Diagram**





## **Standard Resistance Values**

10	100	1K	10K	50K	250K
20	200	2K	20K	100K	500K
50	500	5K	25K	200K	1Meg

General Note

TT Electronics reserves the right to make changes in product specification without notice or liability. All information is subject to TT Electronics' own data and is considered accurate at time of going to print.