

Chipsmall Limited consists of a professional team with an average of over 10 year of expertise in the distribution of electronic components. Based in Hongkong, we have already established firm and mutual-benefit business relationships with customers from, Europe, America and south Asia, supplying obsolete and hard-to-find components to meet their specific needs.

With the principle of "Quality Parts, Customers Priority, Honest Operation, and Considerate Service", our business mainly focus on the distribution of electronic components. Line cards we deal with include Microchip, ALPS, ROHM, Xilinx, Pulse, ON, Everlight and Freescale. Main products comprise IC, Modules, Potentiometer, IC Socket, Relay, Connector. Our parts cover such applications as commercial, industrial, and automotives areas.

We are looking forward to setting up business relationship with you and hope to provide you with the best service and solution. Let us make a better world for our industry!



Contact us

Tel: +86-755-8981 8866 Fax: +86-755-8427 6832

Email & Skype: info@chipsmall.com Web: www.chipsmall.com

Address: A1208, Overseas Decoration Building, #122 Zhenhua RD., Futian, Shenzhen, China









NTS350 Series

350 Watts

Data Sheet

Total Power: 200 - 350 Watts **Input Voltage:** 85 - 264 Vac 120 - 300 Vdc

of Outputs: Single

SPECIAL FEATURES

- Active power factor correction
- IEC EN6100-3-2 compliance
- Remote sense
- Power fail and remote inhibit
- Single wire current sharing
- Built-in EMI filter
- Low output ripple
- 5 V standby
- 12 V fan output
- Overvoltage protection
- Overload protection
- Thermal overload protection
- DC power good
- Built in OR-ing diode/FET
- Optional fan cover (-CF suffix)
- Optional end fan cover (-CEF suffix)

SAFETY

TUV 60950
UL 0950
CSA 60950
cULus 60950 (-CEF)
NEMKO 60950
AUSTEL 60950

CB Certificate and report

CE Mark (LVD)CCC Certificate



Electrical Specifications			
Input			
Input range:	85 - 264 Vac (wide range)		
Frequency:	47 - 440 Hz (47- 63 Hz for -CEF versions)		
Inrush current:	38 A max., cold start @ 25 °C		
Efficiency:	85% typical at full load		
EMI filter:	FCC Class B conducted and radiated; CISPR22 Class B conducted and radiated; EN55022 Class B conducted and radiated; VDE0878PT3 Class B conducted and radiated.		
Safety ground leakage current:	< 0.5 mA @ 50/60 Hz, 264 Vac input		
Output			
Maximum power:	200 W for convection; 350 W with 30CFM forced air		
Adjustment range:	± 5%		
Standby output:	5 V @ 2 A regulated, ± 5%		
Fan output:	12 V @ 1 A, -5 %, +7%, 0.5 A for -CF version		
Hold-up time:	20 ms @ 350 W load, 115 Vac nominal line at factory voltage setting		
Overload protection:	Short circuit protection on all outputs. Case overload protected @ 115 - 130% of peak rating		
Overvoltage protection:	20 - 35% above nominal output		



Logic Control	
Power failure	TTL logic signal goes high 100 - 500 msec after main output. It goes low at least 4 msec before loss of regulation
Remote on/off	Requires an external contact closure to inhibit outputs
DC OK	TTL logic goes high after the output is in regulation. It goes low when there is loss of regulation.
Remote sense	Compensates for 0.5 V lead drop min. Will operate without remote sense connected. Reverse connection protected.

Environmental Specifications		
Operating temperature:	0° to 50 °C ambient derate each output as 2.5% per degree from 50° to 70 °C.	
Storage temperature:	-40 °C to +85 °C	
Electromagnetic susceptibility:	Designed to meet EN61000-4; -2, -3, -4, -5, -6, -8, -11 Level 3	
Humidity:	Operating; non-condensing 10% to 90% RH	
Vibration:	Three orthogonal axes, sweep at 1 oct/min, 5 min. dwell at four major resonances. 2 G peak 8 Hz to 500 Hz, operational	
MTBF demonstrated:	1M hours at full load and 25 °C ambient conditions	

Ordering Information							
Model Number	Output Voltage	Minimum Load	Maximum Load with Convection Cooling	Maximum Load with 30CFM Forced Air	Peak Load¹	Regulation ²	Ripple P/P (PARD) ³
NTS353	12 V	0 A	16.6 A	29.2 A	33 A	± 2%	120 mV
NTS355	24 V	0 A	8.3 A	14.6 A	16.5 A	± 2%	240 mV
NTS358	48 V	0 A	4.2 A	7.3 A	8.2 A	± 2%	480 mV
NTS359	54 V	0 A	3.7 A	6.5 A	7.4 A	± 2%	540 mV

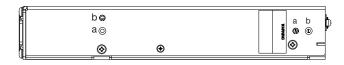
- 1. Peak current lasting < 30 seconds with a maximum 10% duty cycle.
- 2. At 25 °C including initial tolerance, line voltage, load currents and output voltages adjusted to factory settings.
- 3. Peak-to-peak with 20 MHz bandwidth and 10 µF (tantalum capacitor) in parallel with a 0.1 µF capacitor at rated line voltage and load ranges.
- 4. CF suffix added to the model number indicates cover with top fan. -CEF suffix added to the model number indicates cover with end mounted fan cover and AC inlet
- 5. This product is a Component Power Supply and is only for inclusion by professional installers within other equipment and must not be operated as a standalone product. EMC compliance to appropriate standards must be verified at the system level. This product is for sale to OEMs and System Integrators, including through Distribution Channels. It is not intended for sale to End Users.

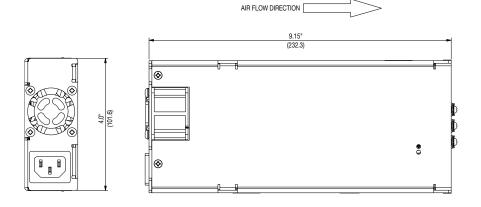
Pin Assignments			
Connector			
SK1	PIN 1	Line	
	PIN 3	Neutral	
	PIN 5	Ground	
SK5	PIN 1	V1 swp	
1 5	PIN 2	- Remote Sense	
6 10	PIN 3	+ Remote Sense	
	PIN 4	5VSB (standby)	
	PIN 5	5VSB return	
	PIN 6	+12V	
	PIN 7	Common	
	PIN 8	Inhibit	
	PIN 9	DC power good (DC OK)	
	PIN 10	Power Fail (POK)	

Adjustment Potentiometers			
P1	+V1 Output adjust		
P3	+5VSB adjust		
Mating Connectors			
SK1 AC input	Molex 09-50-8051 (USA)		
	Molex 09-91-0500 (UK)		
	PINS:08-52-0113		
SK2,3,4	Molex BB-124-08		
SK5 Control signals	Molex 90142-0010		
	PINS: 90119-2110		
Or	Amp: 87977-3		
	PINS: 87309-8		
Artesyn Embedded Technologies Connector Kit #70-841-022 includes all of the above			

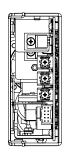
- 1. Specifications subject to change without
- 2.All dimensions in inches (mm), tolerance is \pm 0.2".
- 3. Specifications are at factory settings
- 4. Mounting maximum insertion depth is 0.12".
- 5.Warranty: 2 year
- 6.Weight: NTS35X 1.65 lbs/750g. NTS35X-CF 2 lbs/909g. NTS35X-CEF 2.25 lbs/1022g.

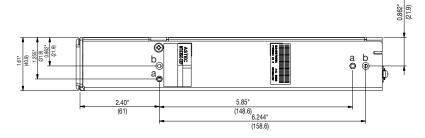
Mechanical Drawing - CEF option

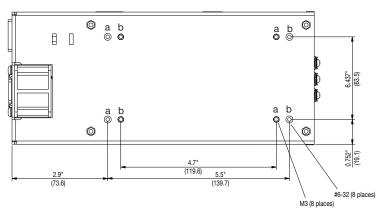




In This Ip







WORLDWIDE OFFICES

Americas

2900 S.Diablo Way Tempe, AZ 85282 USA +1 888 412 7832

Europe (UK)

Waterfront Business Park Merry Hill, Dudley West Midlands, DY5 1LX United Kingdom +44 (0) 1384 842 211

Asia (HK)

14/F, Lu Plaza 2 Wing Yip Street Kwun Tong, Kowloon Hong Kong +852 2176 3333

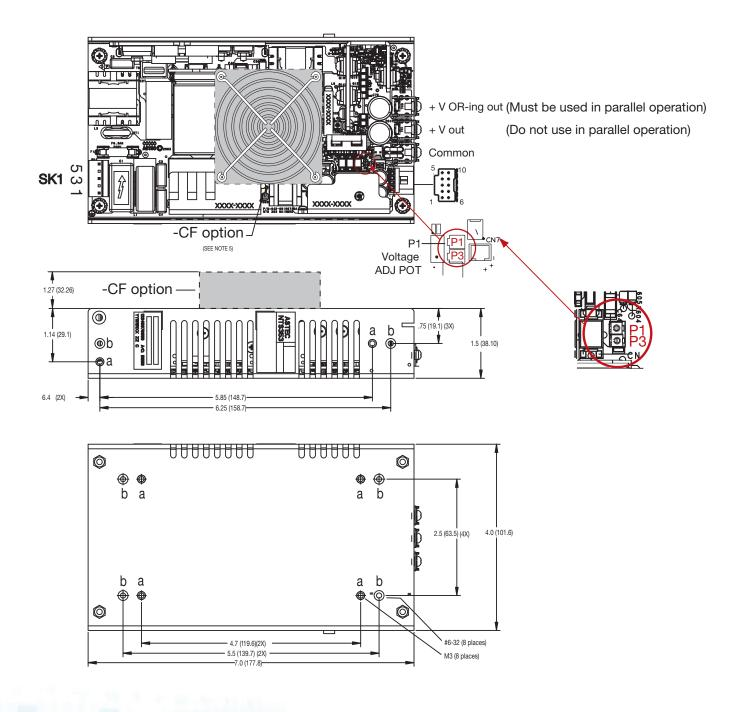


www.artesyn.com

For more information: www.artesyn.com/power For support: productsupport.ep@artesyn.com

Artesyn Embedded Technologies, Artesyn and the Artesyn Embedded Technologies logo are trademarks and service marks of Artesyn Embedded Technologies, Inc. All other names and logos referred to are trade names, trademarks, or registered trademarks of their respective owners. © 2016 Artesyn Embedded Technologies, Inc. All rights reserved. For full legal terms and conditions, please visit www.artesyn.com/legal.

Mechanical Drawing



In the life the