imall

Chipsmall Limited consists of a professional team with an average of over 10 year of expertise in the distribution of electronic components. Based in Hongkong, we have already established firm and mutual-benefit business relationships with customers from, Europe, America and south Asia, supplying obsolete and hard-to-find components to meet their specific needs.

With the principle of "Quality Parts, Customers Priority, Honest Operation, and Considerate Service", our business mainly focus on the distribution of electronic components. Line cards we deal with include Microchip, ALPS, ROHM, Xilinx, Pulse, ON, Everlight and Freescale. Main products comprise IC, Modules, Potentiometer, IC Socket, Relay, Connector. Our parts cover such applications as commercial, industrial, and automotives areas.

We are looking forward to setting up business relationship with you and hope to provide you with the best service and solution. Let us make a better world for our industry!



Contact us

Tel: +86-755-8981 8866 Fax: +86-755-8427 6832 Email & Skype: info@chipsmall.com Web: www.chipsmall.com Address: A1208, Overseas Decoration Building, #122 Zhenhua RD., Futian, Shenzhen, China





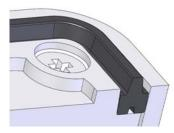
720 GFX Series Sealed and Rugged Keypads

These tough, water resistant keypads feature moving, tactile keys with a responsive 'over-centre' action. Keytop graphics can be easily customized by the use of legend tiles under 'snap-on' transparent keycaps. Once snapped into place the tamper resistant keycaps encapsulate and protect the keytop graphics.

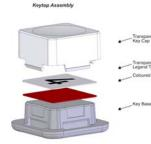


The keypad can be installed on the surface or under the panel.

Fit the supplied silicone seal into the seal groove on the keypad Use the groove on top for underpanel, and on back for surface fix. The wide part of the seal goes into the groove - see picture below of the seal fitted to the back of the keypad.



To customise the layout place a colour tile and a legend tile onto the key base, and clip the keycap over the top.



Connection Details for 4 Key Keypad

CONTACT CONNECTIONS • • • • • 5 4 3 2 1



CONTACT MATRIX	
CONNEC. PIN	ROW/ COLUMN
1	common
2	D
3	С
4	В
5	A

Connection Details for 12 Key Keypad CONTACT CONNECTIONS

8 7 6 5 4 3 2 1 (As vie wed from rear of keypad)



MATRIX	
CONNEC. PIN	ROW/ COLUMN
1	Α
2	В
3	1
4	2
5	3
6	-
7	D
8	С

CONTACT

Connection Details

for 16 Key Keypad CONTACT CONNECTIONS • • • • • • • • • • • • 8 7 6 5 4 3 2 1 (As viewed from rear of keypad) з в С D KEY LOCATION (As wed from front of keypad)

CONTACT MATRIX CONNEC. ROW/ PIN COLUMN A 1 2 в 3 4 2 3 5 6 4 D С 8

White Colour Tiles and Set A Legends are included; Set A Legends comprises :-1 2 3 4 5 6 7 8 9 0 + = x ÷ * # . $\leftarrow \uparrow \rightarrow \downarrow$ ac i/o ent ce/e Additional Legends (Tile sets B,C,D,E,F,) & Colours (White, Grey, Red, Green, Blue, Yellow) are available

Electrical

Contact Bounce Contact Resistance Insulation Resistance Breakdown Voltage Switch Rating Connection

Mechanical

Operational Life Keytop Travel Actuation Force Connector Mating Connector

Performance

Operational Temp Impact Rating Vibration/Shock Water / Dust sealed IP65 (when fixed to suitable panel)

5 ms (max) 100 ohms (max) 50 Mohms (min) 500 V AC (max 60 secs.) 24V DC 50mA (max) X-Y Matrix

-20°C to 60°C

ETSI 300 019 5M3

5 J

2 million cycles (min) per key 1.4mm nominal 150 grams nominal 0.1"pitch, gold plated square pin Molex 2695 Series or equivalent

Part Numbers 7207-041020

7207-121020 7207-161020

Accessories 4200-00

& Replacement Seals

Dimensions

Panel Cutout DXF

Surface Model STEP

Overall sizes

4500-00

4500-10

720GFX SERIES 4 KEY 720GFXSERIES 12 KEY 720GFX SERIES 16 KEY

RS232 Encoder Interface Module 450 USB Encoder Interface Module 450i USB Encoder Interface Module with Buzzer and Illumination Control Colour & Legend Tiles go to www.storm-interface.com



www.storm-interface.c

Whilst every effort is made to ensure details are correct at time of print, specifications are subject to change without notice

FM 39602

Download .dxf and .stp files from

www.storm-interface.com

See following page.

Storm is a trademark of Keymat Technology Ltd. Storm Interface is a trading name of Keymat Technology Ltd. Storm Interface products include technology protected by international patents and design registration. All rights reserved

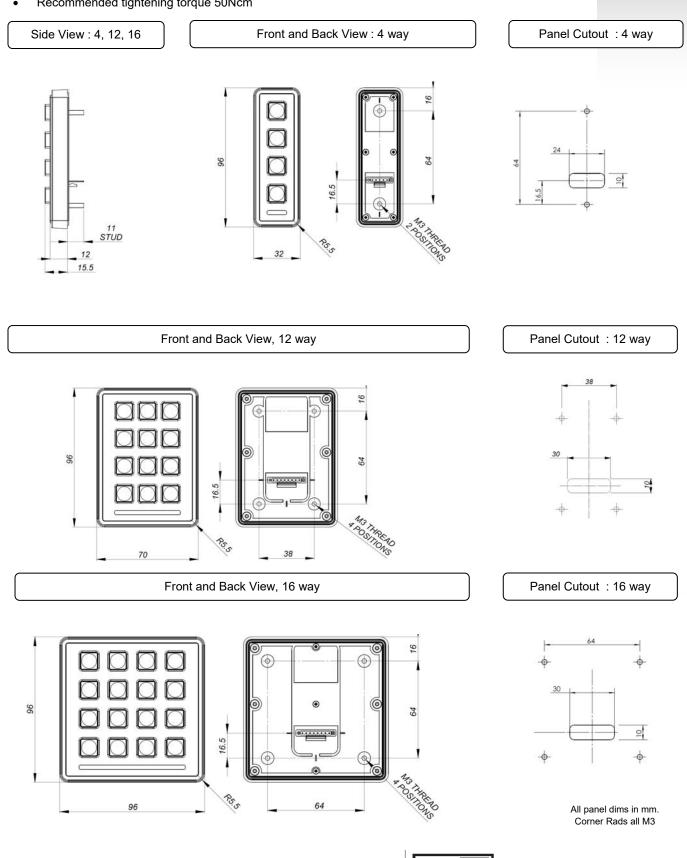
Datasheet 072-x7-08KT Rev 2 Dec 2016



720 GFX Series Sealed and Rugged Keypads

Install the keypad onto the surface of a panel as follows :-

- Fit the seal to the rear of the keypad •
- Place the keypad onto the panel and fit the self locking nuts to the studs on the back •
- Recommended tightening torque 50Ncm



Whilst every effort is made to ensure details are correct at time of print, specifications are subject to change without notice www.storm-interface.com



Storm is a trademark of Keymat Technology Ltd. Storm Interface is a trading name of Keymat Technology Ltd. Storm Interface products Include technology protected by International patents and design registration. All rights reserved