

Chipsmall Limited consists of a professional team with an average of over 10 year of expertise in the distribution of electronic components. Based in Hongkong, we have already established firm and mutual-benefit business relationships with customers from, Europe, America and south Asia, supplying obsolete and hard-to-find components to meet their specific needs.

With the principle of "Quality Parts, Customers Priority, Honest Operation, and Considerate Service", our business mainly focus on the distribution of electronic components. Line cards we deal with include Microchip, ALPS, ROHM, Xilinx, Pulse, ON, Everlight and Freescale. Main products comprise IC, Modules, Potentiometer, IC Socket, Relay, Connector. Our parts cover such applications as commercial, industrial, and automotives areas.

We are looking forward to setting up business relationship with you and hope to provide you with the best service and solution. Let us make a better world for our industry!



Contact us

Tel: +86-755-8981 8866 Fax: +86-755-8427 6832

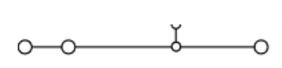
Email & Skype: info@chipsmall.com Web: www.chipsmall.com


Address: A1208, Overseas Decoration Building, #122 Zhenhua RD., Futian, Shenzhen, China











Order No.	7904180000

Part designation ZDU 4/3AN

Version Feed-through terminal, 4 mm², Tension clamp

connection, Wemid, dark beige, TS 35

EAN 4008190575953

Qty. 50 pc(s).

Product notes

Note, technical data When using twin ferrules, the rated voltage is 690

V.

Product description Z-series standard ranges provide solutions for

conductor cross-sections from 0.05 to 35 mm².

PT OKIECEX/ATEX rating data

EU-type examination certificate KEMA00ATEX2107U

Download, German KEMA00ATEX2107U_d.pdf

Download English KEMA00ATEX2107U_e.pdf

IECEX Certificate of Conformity IECEXULD05.0009U

ATEX voltage 550 V
ATEX current 28 A
ATEX conductor cross-section 4 mm²
IECEx voltage 550 V
IECEx current 28 A
IECEx conductor cross-section 4 mm²

Voltage when using cross-connections CrossConnectionGuide.pdf

Operating temperature range Einsatztemperaturbereich siehe EG-

Baumusterprüfbescheinigung/IECEx-Certificate of

Conformity

Marking EN 60079-7 Ex e II
Marking ATEX Directive 94/9/EC Ex II 2 G D

Additional technical data

Colour of insulating material dark beige Connection direction top



Additional tachnical data	
Additional technical data End plate required	Yes
Explosion-tested version "Ex e"	Yes
Installation advice	TS 35
	Wemid
Insulating material	
Levels cross-connected internally	No
No. of identical terminals	1
No. of levels	1
No. of terminal strips per level	3
Open sides	right
Operating temperature range	- 50 °C, + 120 °C
Product family	Z-series .
Type of connection	Clamped
Type of mounting	Snap-on
UL 94 flammability rating of insulation material	V-0
Version	Feed-through terminal
CSA rating data	
Voltage (CSA)	600 V
CSA current	35 A
Min. cross-section (CSA)	AWG 26
Max. cross-section (CSA)	AWG 10
Conductors for clamping (additional connection)	
Flexible with ferrule, min. (DIN 46228 pt 1)	0.5 mm ²
Flexible with ferrule, max. (DIN 46228 pt 1)	4 mm²
Conductors for clamping (rated connection)	
Clamping range, min.	0.13 mm²
Clamping range, max.	6 mm²
Type of connection	Tension clamp connection
2nd type of connection	clamped
Connection direction	top
No. of connections	3
Stripping length	12 mm
Blade size	0.6 x 3.5 mm
Gauge to IEC 60947-1	A4
Solid, min.	0.5 mm ²
Solid, max.	6 mm²
Stranded, min.	0.5 mm ²
Stranded, max.	6 mm²
Flexible, min.	0.5 mm ²
Flexible, max.	6 mm²
Flexible with ferrule, min. (DIN 46228/1)	0.5 mm ²
Flexible with ferrule, max. (DIN 46228/1)	4 mm²
Flexible, min., ferrule with plastic collar (DIN 46228 pt 4)	0.5 mm²
Flexible, max., ferrule with plastic collar (DIN 46228 pt 4)	4 mm ²
Twin wire-end ferrule, min.	0.5 mm ²



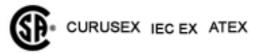
Twin wire end ferrule, max.

1.5 mm²

AWG conductor size, min.	etion) AWG 26	
AWG conductor size, max.	AWG 10	
AWG conductor size, min.	0.13 mm²	
AWG conductor size, max.	5.26 mm ²	
Dimensions		
Width	6.1 mm	
Height of lowest version	43.5 mm	
Length	83.5 mm	
TS 35 offset	50.5 mm	
Rating data		
Rated cross-section	4 mm²	
Rated voltage	800 V	
Rated impulse voltage	8 kV	
Rated current	32 A	
Standards	IEC 60947-7-1	
Current with max. conductor	41 A	
Pollution severity	3	
UL rating data		
Voltage (UL)	600 V	
Current (UL)	33 A	
Min. cross-section (UL)	AWG 26	
Max. cross-section (UL)	AWG 10	

Approvals

Approvals institutes













Downloads	
STEP	7904180000_28611_ZDU_4-3AN_STP.stp
	'
Classifications	
eClass 4.1	27-14-11-20
eClass 5.0	27-14-11-20
eClass 5.1	27-14-11-20

Similar products



1632050000	ZDU 4	Feed-through terminal, 4 mm², Tension clamp connection, Wemid, dark beige, TS 35
1632060000	ZDU 4 BL	Feed-through terminal, 4 mm², Tension clamp connection, Wemid, blue, TS 35
1683590000	ZDU 4 GE	Feed-through terminal, 4 mm², Tension clamp connection, Wemid, yellow, TS 35
1683630000	ZDU 4 GR	Feed-through terminal, 4 mm², Tension clamp connection, Wemid, grey, TS 35
1636830000	ZDU 4 OR	Feed-through terminal, 4 mm², Tension clamp connection, Wemid, Orange, TS 35
1683580000	ZDU 4 RT	Feed-through terminal, 4 mm², Tension clamp connection, Wemid, red, TS 35
1683650000	ZDU 4 SW	Feed-through terminal, 4 mm², Tension clamp connection, Wemid, black, TS 35
1683640000	ZDU 4 WS	Feed-through terminal, 4 mm², Tension clamp connection, Wemid, white, TS 35
1651900000	ZDU 4/10/BEZ	Feed-through terminal, 4 mm², Tension clamp connection, Wemid, dark beige, TS 35
7904190000	ZDU 4/3AN BL	Feed-through terminal, 4 mm², Tension clamp connection, Wemid, blue, TS 35
7904290000	ZDU 4/4AN	Feed-through terminal, 4 mm², Tension clamp connection, Wemid, dark beige, TS 35
7904300000	ZDU 4/4AN BL	Feed-through terminal, 4 mm ² , Tension clamp connection, Wemid, blue, TS 35

