

Chipsmall Limited consists of a professional team with an average of over 10 year of expertise in the distribution of electronic components. Based in Hongkong, we have already established firm and mutual-benefit business relationships with customers from, Europe, America and south Asia, supplying obsolete and hard-to-find components to meet their specific needs.

With the principle of "Quality Parts, Customers Priority, Honest Operation, and Considerate Service", our business mainly focus on the distribution of electronic components. Line cards we deal with include Microchip, ALPS, ROHM, Xilinx, Pulse, ON, Everlight and Freescale. Main products comprise IC, Modules, Potentiometer, IC Socket, Relay, Connector. Our parts cover such applications as commercial, industrial, and automotives areas.

We are looking forward to setting up business relationship with you and hope to provide you with the best service and solution. Let us make a better world for our industry!



Contact us

Tel: +86-755-8981 8866 Fax: +86-755-8427 6832

Email & Skype: info@chipsmall.com Web: www.chipsmall.com

Address: A1208, Overseas Decoration Building, #122 Zhenhua RD., Futian, Shenzhen, China







ATC 800 B Series NPO Ceramic, High RF Power **Ultra-Low ESR Multilayer Capacitors**

- Case B Size (.110" x .110")
- Rugged, reliable **NPO** dielectric
- Case optimized for highest self resonant frequency
- Capacitance Range 0.1 pF to 1000 pF
- Lowest ESR
- Capable of highest **RF Power**
- RoHS Compliant / Lead-Free

ATC's 800 B Series offers superb performance in demanding high RF power applications requiring consistent and reliable operation. The combination of highly conductive metal electrode systems, optimized case geometries, and proprietary dielectrics, yields the lowest ESR. ATC's new NPO low loss rugged dielectrics are designed to provide superior heat transfer in high RF power applications. Ultra-low ESR and superior thermal performance insure that the 800 B Series products are your best choice for high RF power applications from VHF through microwave frequencies.

Typical applications: VHF / UHF / HDTV Broadcast Transmitters, Wireless Communications, Public Safety Radio, Avionics, Telecom, WiMAX, Microwave Communication Systems and Satellite Systems.

Typical circuit applications: High RF Power Filter Networks, Combiners, Couplers, Matching Networks, Output Coupling, Antenna Coupling, and DC Blocking and Bypassing.

ENVIRONMENTAL TESTS

ATC 800 B Series Capacitors are designed and manufactured to meet and exceed the requirements of EIA-198, MIL-PRF-55681 and MIL-PRF-123.

THERMAL SHOCK:

MIL-STD-202, Method 107, Condition A

MOISTURE RESISTANCE:


MIL-STD-202. Method 106

LOW VOLTAGE HUMIDITY:

MIL-STD-202, Method 103, Condition A, with 1.5 Volts DC applied while subjected to an environment of 85°C with 85% relative humidity for 240 hours min.

LIFE TEST:

MIL-STD-202, Method 108, for 2000 hours, at 125°C 200% WVDC applied



ELECTRICAL AND MECHANICAL **SPECIFICATIONS**

QUALITY FACTOR (Q): > 2000 @ 1 MHz

TEMPERATURE COEFFICIENT OF CAPACITANCE (TCC): 0 ±30 PPM/°C (-55°C to +125°C)

INSULATION RESISTANCE (IR):

0.1 pF to 1000 pF:

10⁵ Megohms min. @ +25°C at rated WVDC 10⁴ Megohms min. @ +125°C at rated WVDC

WORKING VOLTAGE (WVDC):

See Capacitance Values Table, page 2

DIELECTRIC WITHSTANDING VOLTAGE (DWV):

Case B: 250% of rated WVDC for 5 secs

RETRACE: Less than ±(0.02% or 0.02 pF), whichever is greater

AGING EFFECTS: None

PIEZOELECTRIC EFFECTS: None

(No capacitance variation with voltage or pressure)

CAPACITANCE DRIFT: ±(0.02% or 0.02 pF), whichever is greater

OPERATING TEMPERATURE RANGE:

From -55°C to +125°C (No derating of working voltage)

TERMINATION STYLES: RoHS Compliant and Solder Plate

See Mechanical Configurations, page 3

TERMINAL STRENGTH: Terminations for chips withstand a pull of 5 lbs. min., 15 lbs. typical, for 5 seconds in direction perpendicular to the termination surface of the capacitor. Test per MIL-STD-202, method 211.



AMERICAN

ATC North America +1-631-622-4700 sales@atceramics.com TECHNICAL

ATC Europe

+46 8 6800410 sales@atceramics-europe.com sales@atceramics-asia.com

CERAMICS

ATC Asia +86-755-2396-8759



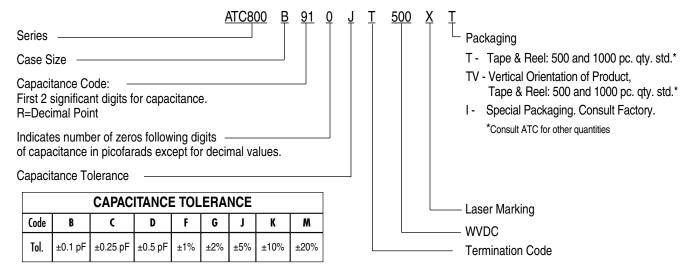
ATC 800 B Capacitance Values

CAP.	CAP. (pF)	TOL.	RATED WVDC	CAP.	CAP. (pF)	TOL.	RATED WVDC	CAP. CODE	CAP. (pF)	TOL.	RATED WVDC	CAP.	CAP. (pF)	TOL.	RATED WVDC
0R1	0.1	В		2R4	2.4			200	20			151	150		
0R2	0.2			2R7	2.7			220	22			161	160		300
0R3	0.3	B, C		3R0	3.0			240	24			181	180		
0R4	0.4	B, C		3R3	3.3			270	27			201	200		
0R5	0.5			3R6	3.6	В, С,		300	30			221	220	1	
0R6	0.6			3R9	3.9	D D		330	33			241	240		
0R7	0.7			4R3	4.3			360	36			271	270		
0R8	0.8			4R7	4.7			390	39			301	300		
0R9	0.9			5R1	5.1		500	430	43		500	331	330	F, G, J, K,	200
1R0	1.0			5R6	5.6			470	47	F, G,		361	360		
1R1	1.1		500	6R2	6.2			510	51	J, K,		391	390		
1R2	1.2			6R8	6.8			560	56	М		431	430	M	
1R3	1.3	В, С,		7R5	7.5	B, C, J,		620	62			471	470		
1R4	1.4	D		8R2	8.2	K, M		680	68			511	510		
1R5	1.5			9R1	9.1			750	75			561	560		100
1R6	1.6			100	10			820	82			621	620		
1R7	1.7			110	11			910	91			681	680		
1R8	1.8			120	12	E G 1		101	100		300	751	750		 -
1R9	1.9			130	13	F, G, J, K, M		111	110			821	820		50
2R0	2.0			150	15	17, 141		121	120			911	910		30
2R1	2.1			160	16			131	130			102	1000		
2R2	2.2			180	18										

VRMS = 0.707 X WVDC

• SPECIAL VALUES, TOLERANCES, HIGHER WVDC AND MATCHING AVAILABLE. PLEASE CONSULT FACTORY.

ATC PART NUMBER CODE



The above part number refers to a 800 B Series (case size B) 91 pF capacitor,

J tolerance (±5%), 500 WVDC, with T termination (Tin Plated over Nickel Barrier Termination, RoHS Compliant), laser marking and tape and reel packaging.

ATC accepts orders for our parts using designations *with* or *without* the "ATC" prefix. Both methods of defining the part number are equivalent, i.e., part numbers referenced with the "ATC" prefix are interchangeable to parts referenced without the "ATC" prefix. Customers are free to use either in specifying or procuring parts from American Technical Ceramics.

For additional information and catalogs contact your ATC representative or call direct at (+1-631) 622-4700.

Consult factory for additional performance data.

AMERICAN TECHNICAL CERAMICS

ATC North America +1-631-622-4700 sales@atceramics.com **ATC Europe** +46 8 6800410 sales@atceramics-europe.com

ATC Asia

86-755-2396-8759 sales@atceramics-asia.com

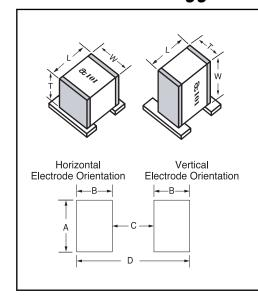
ATC 800 B Capacitors: Mechanical Configurations

SERIES TI	ATC TERM.	CASE SIZE	OUTLINES	BODY DIMENSIONS Inches (mm)			LEAD AND TERMINATION DIMENSIONS AND MATERIALS		
	CODE	& TYPE	W/T IS A Termination surface	LENGTH (L)	WIDTH (W)	THICKNESS (T)	OVERLAP (Y)	MATERIAL	
800B	Т	B Solderable Nickel Barrier	$\begin{array}{c c} Y \to \longleftarrow & \downarrow \\ \hline \downarrow & \underline{W} \\ \to L \longleftarrow & \to T \longleftarrow \end{array}$.110 +.020010 (2.79 +0.51 -0.25)	.110 ±.015 (2.79 ±0.38)	.070 (1.78) max.	.015 (0.38) ±.010 (0.25)	RoHS Compliant Tin Plated over Nickel Barrier Termination	
800B	W	B Solder Plate	$\begin{array}{c c} Y \to \downarrow & & \\ \hline & \underline{W} & \\ \to \downarrow L \downarrow & \uparrow & \to \uparrow T \downarrow \leftarrow \end{array}$.110 +.020010 (2.79 +0.51 -0.25)	.110 ±.015 (2.79 ±0.38)	.070 (1.78) max.	.015 (0.38) ±.010 (0.25)	Tin/Lead Solder Plated over Nickel Barrier Termination	

ATC 800 B Capacitors: Non-Magnetic Mechanical Configurations

ATC SERIES	ATC TERM.	CASE SIZE	OUTLINES	BODY DIMENSIONS Inches (mm)			LEAD AND TERMINATION DIMENSIONS AND MATERIALS		
& CASE SIZE	CODE	& TYPE	W/T IS A Termination surface	LENGTH (L)	WIDTH (W)	THICKNESS (T)	OVERLAP (Y)	MATERIAL	
800B	TN	B Non-Mag Solderable Barrier	$\begin{array}{c c} Y \to \downarrow & & \\ \hline & \underline{W} & \\ \to \downarrow & \downarrow & \\ & \downarrow & \uparrow & \rightarrow \uparrow \uparrow \leftarrow \end{array}$.110 +.020010 (2.79 +0.51 -0.25)	.110 ±.015 (2.79 ±0.38)	.070 (1.78) max.	.015 (0.38) ±.010 (0.25)	RoHS Compliant Tin Plated over Non-Magnetic Barrier Termination	

Suggested Mounting Pad Dimensions



Case B Vertical Mount

Cap Value	Pad Size	A Min	B Min	C Min	D Min
All	Normal	.090 (2.29)	.050 (1.27)	.075 (1.91)	.175 (4.45)
Values	High Density	.070 (1.78)	.030 (.762)	.075 (1.91)	.135 (3.43)

Case B Horizontal Mount

Cap Value	Pad Size	A Min	B Min	C Min	D Min
All	Normal	.130 (3.30)	.050 (1.27)	.075 (1.91)	.175 (4.45)
Values	High Density	.110 (2.79)	.030 (.762)	.075 (1.91)	.135 (3.43)

inches (mm)

Sales of ATC products are subject to the terms and conditions contained in American Technical Ceramics Corp. Terms and Conditions of Sale (ATC document #001-992 Rev. B; 12/05). Copies of these terms and conditions will be provided upon request. They may also be viewed on ATC's website at www.atceramics.com/productfinder/default.asp. Click on the link for Terms and Conditions of Sale.

ATC has made every effort to have this information as accurate as possible. However, no responsibility is assumed by ATC for its use, nor for any infringements of rights of third parties which may result from its use. ATC reserves the right to revise the content or modify its product without prior notice.

© 2006 American Technical Ceramics Corp. All Rights Reserved

ATC # 001-1033 Rev. H 10/10

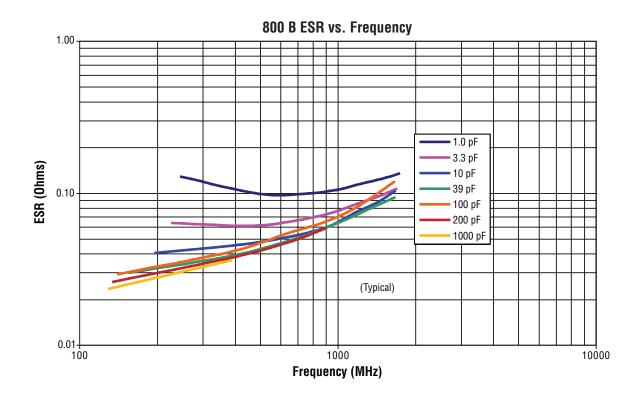
AMERICAN TECHNICAL CERAMICS

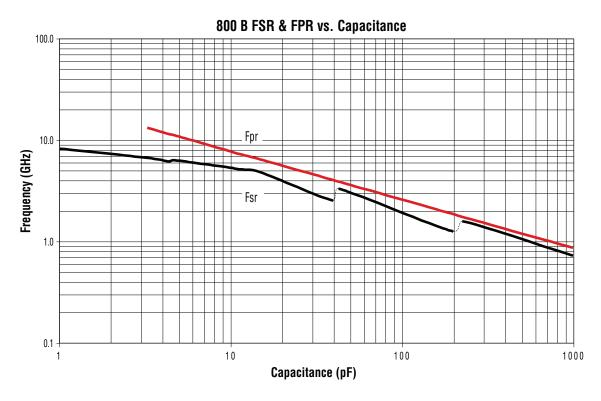
ATC North America +1-631-622-4700 sales@atceramics.com +46 8 6800410 ATC Europe
+ada 8 6800410 sales@atceramics-europe.com

ATC Asia

86-755-2396-8759 sales@atceramics-asia.com

ATC 800 B Performance Data





ATC 800 B Series Data Sheet Test Condition Description

Capacitors vertically mounted in series microstrip configuration on 23.3-mil thick Rogers RO4350[®] softboard, 52-mils wide 1/2 oz. Cu traces. **FSR** = lowest frequency at which S11 response, referenced at capacitor edge, crosses real axis on Smith Chart. **FPR** = lowest frequency at which there is a notch in S21 magnitude response.

AMERICAN TECHNICAL CERAMICS

ATC North America +1-631-622-4700 sales@atceramics.com ATC Europe +46 8 6800410 sales@atceramics-europe.com ATC Asia 86-755-2396-8759 sales@atceramics-asia.com