

Chipsmall Limited consists of a professional team with an average of over 10 year of expertise in the distribution of electronic components. Based in Hongkong, we have already established firm and mutual-benefit business relationships with customers from, Europe, America and south Asia, supplying obsolete and hard-to-find components to meet their specific needs.

With the principle of "Quality Parts, Customers Priority, Honest Operation, and Considerate Service", our business mainly focus on the distribution of electronic components. Line cards we deal with include Microchip, ALPS, ROHM, Xilinx, Pulse, ON, Everlight and Freescale. Main products comprise IC, Modules, Potentiometer, IC Socket, Relay, Connector. Our parts cover such applications as commercial, industrial, and automotives areas.

We are looking forward to setting up business relationship with you and hope to provide you with the best service and solution. Let us make a better world for our industry!



## Contact us

Tel: +86-755-8981 8866 Fax: +86-755-8427 6832

Email & Skype: info@chipsmall.com Web: www.chipsmall.com

Address: A1208, Overseas Decoration Building, #122 Zhenhua RD., Futian, Shenzhen, China







## Model 8140 Series



#### **Features:**

- 7/8" diameter
- 10-turn\*
- Hybrid





#### **Model Styles Available**

8141	1/8" Shaft, 1/4" Bushing	
8143	1/8" Shaft, Servo	
8144	6 mm Shaft, 3/8" Bushing	
8146	1/4" Shaft, 3/8" Bushing	
8148 (for heavy side load applications)	1/4" Shaft, 3/8" Bushing	

#### **Electrical**

Resistance Range	1K to 100K ohms		
Standard Resistance Tolerance	±10%		
Minimum Practical Resistance Tolerance	±5%		
Independent Linearity <sup>2</sup>	±0.25%		
Minimum Practical Independent Linearity	±0.15%		
Power Rating	2.0 Watts at 70°C, derating to 0 at 125°C		
Dielectric Strength	1,000 V rms		
Insulation Resistance	1,000 Megohms minimum		
Output Smoothness	0.05% maximum <= 5 Kohms, 0.03% maximum above 5 Kohms		
Actual Electrical Travel	3600° nominal		
End Voltage	maximum 0.2% of input voltage		
Tap Tolerance (voltage tap only)	± 0.05% of input voltage		
Resolution	essentially infinite		
Temperature Coefficient of Resistance	± 50 ppm/°C typical		
Temperature Coefficient of Output Voltage <sup>3</sup>	±10 ppm/°C typical		

#### **Environmental**

Operating Temperature Range	-40°C to +125°C dynamic, -55°C to +125°C static
Temperature Cycling	5 cycles, -40°C to +125°C, maximum 5% ΔR
Shock	6 ms Saw-tooth, 100 G's, 0.1 ms maximum discontinuity
Vibration	15 G's, 10 to 2,000 Hz, maximum 5% ΔR, 0.1 ms maximum discontinuity
Moisture Resistance	Five 24 hour cycles, maximum 5% $\Delta R$
High Temperature Exposure	1,000 hours at 125°C, maximum 5% ΔR
Rotational Load Life (1 lb side load for 8148)	5 million shaft revolutions + 900 hours at 2.0 Watts & 70°C, maximum 5% $\Delta R$
Ingress Protection Rating (IP Code)	IP50, IP66 available as option (feature code ES)



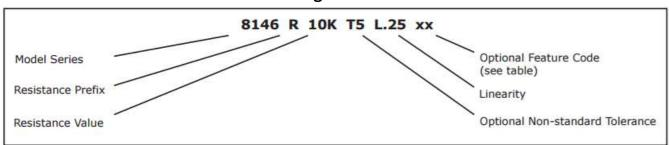
#### Mechanical

	<b></b>			
Total Mechanical Travel			3600° +15° -0°	
Number of Gangs			2 maximum	
Weight (single gang)			0.75 oz. nominal	
Backlash			1° maximum	
	8141	8141, 8144, 8146, 8148 8143		
Static Stop Strength	maximum	48 ozin.	36 ozin.	
Panel Nut Tightening Torque	maximum	25 lbin.	n/a	
Shaft End Play	maximum	0.010"	0.005"	
Shaft Runout	maximum T.I.R.	0.003"	0.002"	
Pilot Diameter Runout	maximum T.I.R.	0.004"	0.002"	
Lateral Runout	maximum T.I.R.	0.005"	0.004"	
Shaft Radial Play	maximum	0.003"	0.002"	
Start/Run Torque (per gang, ES option adds 0.5 ozin.)	maximum	0.8 ozin.	0.6 ozin.	

Specifications subject to change without notice.



#### **Ordering Information**



#### **FEATURE CODES**

Center Tap	СТ
Linearity Tape	LT
Flatted Shaft	FS
Slotted Shaft (standard on single gang 8146 without RS feature)	SS
Rear Shaft Extension (8143, 8146 single cup only)	RS
Shaft Lock (8146 only)	SL
High Torque 2-6 ozin. (8146 only)	НТ
Additional Gang	2G
Gold Plated Solder Lug Terminals (see optional terminal configuration)	FT
Seal (IP66) 8144, 8146, or 8148 only	ES

When multiple Feature codes are used the P/N shall be in the same sequence as listed in this table (top to bottom).

<sup>&</sup>lt;sup>2</sup> Linearity is measured between 1% and 99% of input voltage.

Measured with 10 VDC CW to CCW and slider at 50% of electrical travel.

<sup>\*</sup> Model available in 3 & 5 turn versions.



#### **CIRCUIT DIAGRAM**

# (S)0——(CW)

## STANDARD RESISTANCE VALUES

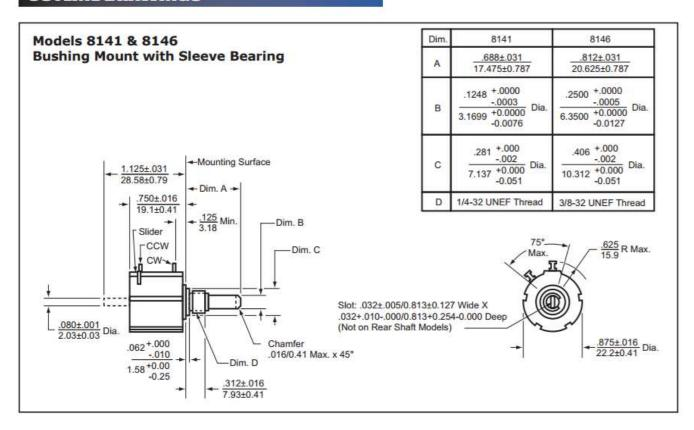
1K 2K 5K 10K 20K 50K 100K

#### **MATCHING TURNS COUNTING DIALS**

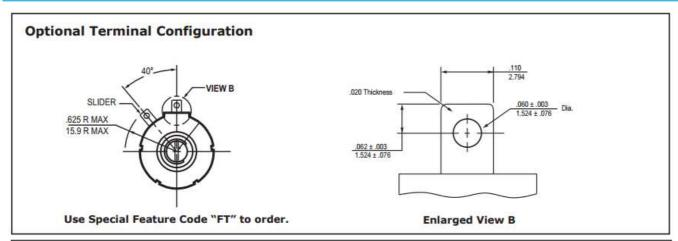
8141: RBJ, 2601, 2641

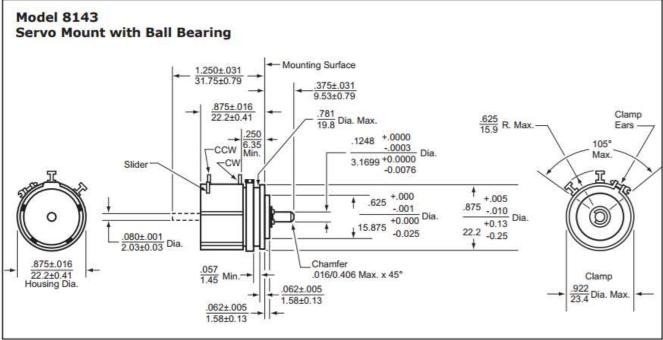
8146: 2606, 2607, 2626, 2627, 2646, 2126, 2606S, 2607S, 2646S, 2647S, RB

#### **OUTLINE DRAWINGS**

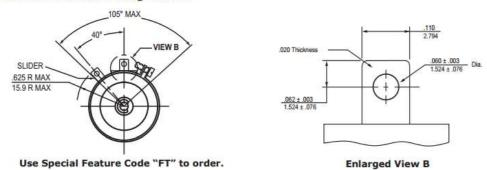








#### **Optional Terminal Configuration**



General Note

TT Electronics reserves the right to make changes in product specification without notice or liability. All information is subject to TT Electronics' own data and is considered accurate at time of going to print.