## imall

Chipsmall Limited consists of a professional team with an average of over 10 year of expertise in the distribution of electronic components. Based in Hongkong, we have already established firm and mutual-benefit business relationships with customers from, Europe, America and south Asia, supplying obsolete and hard-to-find components to meet their specific needs.

With the principle of "Quality Parts, Customers Priority, Honest Operation, and Considerate Service", our business mainly focus on the distribution of electronic components. Line cards we deal with include Microchip, ALPS, ROHM, Xilinx, Pulse, ON, Everlight and Freescale. Main products comprise IC, Modules, Potentiometer, IC Socket, Relay, Connector. Our parts cover such applications as commercial, industrial, and automotives areas.

We are looking forward to setting up business relationship with you and hope to provide you with the best service and solution. Let us make a better world for our industry!



### Contact us

Tel: +86-755-8981 8866 Fax: +86-755-8427 6832 Email & Skype: info@chipsmall.com Web: www.chipsmall.com Address: A1208, Overseas Decoration Building, #122 Zhenhua RD., Futian, Shenzhen, China





### **PCI Express Solutions**



Comprehensive Portfolio from the Leader in PCI Express Solutions

PCI Express Timing Solutions Industry's broadest offering of

PCIe Gen1, Gen2, Gen3 and Gen4 clock generation and buffering solutions

- Clock generators
- · Zero delay buffers
- Fanout buffers and multiplexers

### PCI Express Signal Retimers and Repeaters

Active signal conditioning for applications up to 8 Gbps PCIe Gen 3

- Four, eight and sixteen channels
- Compensates for cable and PCB trace attenuation and ISI jitter
- Configurable receiver equalization
- Configurable transmitter de-emphasis
- On-chip diagnostics support
- Leading edge power minimization in active and shutdown modes

#### **PCI Express Switches**

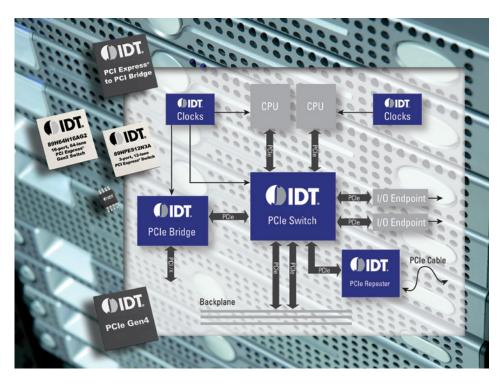
Industry's most comprehensive family of high-performance, scalable PCIe switching solutions

- Extensive portfolio
- Up to 64 lane and 24 port devices
- Highly flexible port configurations
- Unprecedented 8 non-transparent bridging (NTB) functions to enable multi-root applications

#### **PCI Express Bridges**

High performance PCIe bridging to legacy PCI and PCI-X protocols

- Ultra-low power version for consumer applications
- Forward mode buffer optimization
- The only PCI Express bridges with Short Term Caching for significant improvement in PCI Read performance
- Pin-compatible with competitive offerings for dual source solution



PCI Express® (PCIe®) is globally recognized as the general purpose I/O that unifies the component interconnect across many applications including desktop computing, servers, workstations, storage, networking, enterprise router, industrial test and control equipment, defense, aerospace and many more.

IDT provides an extensive product portfolio that tackles design requirements needed to build an entire PCI Express network, including timing solutions, switches, signal integrity and bridges.

#### Timing

- Clock synthesizers and spread spectrum clock generators
- PLL zero-delay buffers (ZDB)
- Non-PLL fanout buffers and multiplexers

### **Signal Integrity Products**

- Retimers
- Repeaters

### Switches

- I/O expansion switches
- System interconnect switches

### Bridges

- PCIe to PCI / PCI-X Bridges
- PCI-X to PCI-X Bridges
- PCI to PCI Bridges

**PCI Express timing** provides the reference-clock while maintaining tight jitter specifications for all components.

**PCI Express signal integrity** is signal conditioning to remove signal noise and correct for trace/cable attenuation.

PCI Express switches provide the switching capacity for the entire PCI Express network.

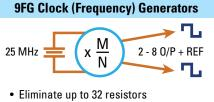
**PCI Express bridges** provide connectivity between PCI Express and a different interconnect protocol.





### Comprehensive Portfolio from the Leader in PCI Express Solutions

### **PCI Express® Timing Solutions**

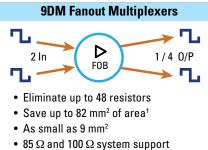


- Save up to 55 mm<sup>2</sup> of area<sup>†</sup>
- As small as 6.25 mm<sup>2</sup>
- 85  $\Omega$  and 100  $\Omega$  system support
- SSC generation

### **9DB Zero-delay Fanout Buffers** ጌ



- · Eliminate up to 76 resistors
- Save up to 130 mm<sup>2</sup> of area<sup>†</sup>
- As small as 16 mm<sup>2</sup>
- 85  $\Omega$  and 100  $\Omega$  system support
- SSC compatible



- SSC compatible

### Full-Featured Low Power PCIe® Timing Solutions

PCIe Clo	ock Generators								
Part Number					PCIe Gen	PCIe Architecture	Spread Spectrum	Package	Deskers
Prefix	Operating Voltage (V)	PCIe Outputs	Zout (W)	Ref Output	Compliance	Support*	Generation	Раскаде Туре	Package Dimensions (mm)
	V = 1.8 U = 1.5		31 = 33 41 = 100	Yes	1, 2, 3	CC	29/	QFN-24 QFN-32 QFN-40 QFN-48	4 x 4 5 x 5
9FG	L = 3.3**	04 06 08	41 = 100 51 = 85 P1 = Prog.		1, 2, 3, 4	CC SRNS SRIS	0% -0.25% -0.5%		5 x 5 5 x 5 6 x 6
	V = 1.8	02	42 = 100	No	1, 2, 3	CC		QFN-16	3 x 3
PCIe Clo	ock Zero-Delay/	Fan-out Buffe	ers***						
	Part N	Number		Pin Control of	PCIe Gen	PCIe Architecture	Spread Spectrum	Package Type	Package Dimensions (mm)
Prefix	Operating Voltage (V)	PCIe Outputs	Zout (W)	PLL Mode	Compliance	Support*	Compatible		
	V = 1.8 U = 1.5	02 04 06 08	31 = 33 41 = 100	Yes	1, 2, 3	CC		QFN-24 QFN-32 QFN-40 QFN-48	4 x 4 5 x 5 5 x 5 6 x 6
9DB	L = 3.3**		41/42 = 100 51/52 = 85		1, 2, 3, 4	CC SRNS SRIS	Yes		
PCIe Clo	ock Fan-out Buff	ers***							
	Part N	Number		Pin Control of	PCIe Gen	PCIe Architecture	Spread Spectrum	Package	Package
Prefix	Operating Voltage (V)	PCIe Outputs	Zout (W)	PLL Mode	Compliance	Support*	Compatible	Гаскаде Туре	Dimensions (mm)
9DB	V = 1.8 U = 1.5	05 07 09	31 = 33 41 = 100	N/A	1, 2, 3, 4	СС	Yes	QFN-32 QFN-40 QFN-48	5 x 5 5 x 5 6 x 6
906	L = 3.3**	07 09	41 = 100 51 = 85			CC SRNS SRIS	Tes	ΩFN-40 ΩFN-48	5 x 5 6 x 6
PCIe Clo	ock Mulitplexer	S		<u>.</u>					
Part Number			C		DCIa Anabita atura	Spread Spectrum	Deekees	Dealassa	
Prefix	Prefix Operating Voltage (V)		Zout (W)	Sync/Async Switch Mode	PCIe Gen Compliance	PCIe Architecture Support*	Compatible	Package Type	Package Dimensions (mm)
	V = 1.8 U = 1.5	01 04	31 = 33 41 = 100	Yes	1, 2, 3	CC		QFN-16 QFN-24	3 x 3 4 x 4
9DM	L = 3.3**	04	41 = 100 51 = 85		1, 2, 3, 4	CC SRNS SRIS	Yes	QFN-24	4 x 4

<sup>†</sup> Compared to traditional HCSL outputs \* CC = Common Clock, SRNS = Separate Reference No Spread, SRIS = Separate Reference Independent Spread

\*\* L devices are factory customizable
\*\*\* For applications requiring more than 9 outputs, see IDT's 9ZXL line of PCIe Buffers



# Comprehensive Portfolio from the Leader in PCI Express Solutions

### **PCI Express Signal Integrity Products**

### PCIe® Gen3 and Gen2 Standards

With the increase of signal speeds in the computing, storage and communications applications, system designers increasingly face signal integrity challenges. Signal Integrity Product (SIP) components provide signal conditioning for applications up to 8 Gbps, PCI Express<sup>®</sup> 3.0, delivering signal quality over extended distances while offering simplified design by alleviating board layout constraints.

These devices incorporate advanced receive equalization and transmit de-emphasis capabilities, as well as diagnostic features that help IDT customers achieve a simplified design with faster time-to-market. Specifically, the devices drive long on-board traces, backplane traces and cables to external devices to ensure optimum system performance. The devices all offer power savings modes for the lowest-possible power consumption.

### FEATURES

- Extends trace over 60 inches, and cable over 10 meters
- Eliminates Deterministic Jitter (Dj), Random Jitter (Rj) and Inter-Symbol Interference (ISI)
- Optimizes system performance by reducing lost packets
- · Better system reliability with increased signal voltage and timing margins
- Simplifies system design and time-to-market

Part Number	Channels	Pin Config	I <sup>2</sup> C Config	Package (mm)	Contact Pitch (mm)					
PCIe 3.0 Retimers										
89HT0808P	8	N	Y	9 x 9 BGA	0.8					
89HT0816P	16	Ν	Y	15 x 15 BGA	1.0					
89HT0816AP	16	N	Y	15 x 15 BGA	1.0					
89HT0832P	32	N	Y	13 x 20 BGA	0.8					
89HT0832P	32	N	Y	16 x 24 BGA	1.0					
PCIe 2.1 Repeaters										
89HP0504P	4	Ν	Y	4 x 7.5 QFN	0.5					
89HP0504P	4	Y	Y	9 x 9 BGA	1.0					
89HP0504PB	4	Y	N	4 x 7.5 QFN	0.5					
89HP0508P	8	N	Y	9 x 9 BGA	1.0					
Additional products and information available idt com/ga/PCIoSIP										

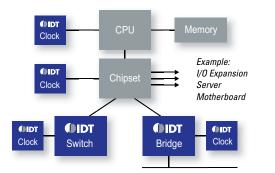
Additional products and information available — idt.com/go/PCIeSIP

### **PCI Express Switches**

Featuring Dual DMA, Multiple NTB, Multicast; Configurations 3 to 64 Lanes and 3 to 24 Ports

IDT provides the industry's most comprehensive family of high performance, scalable PCI Express switching solutions. PCIe switching solutions are optimized by application to maximize performance per watt for the most demanding applications.

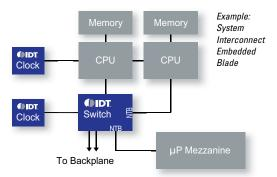
IDT "I/O Expansion PCIe Switches" are commonly used to connect a single Root Complex to I/O devices and add-in cards. In this usage model, the majority of traffic flows between the Root Complex and the I/O devices.



The other primary usage model is using a PCIe switch as an embedded system fabric referred to as "System Interconnect Switch," which utilizes a high degree of peer-to-peer traffic. The System Interconnect Switch is capable of PCIe domain isolation, which may involve connecting multiple processing endpoints or simply providing a redundant backplane architecture.

### FEATURES

- Most advanced switching architecture available
  - Switch partitioning
  - Adaptive cut-through latency
  - Request metering
  - Large flow control credits and buffers
- Enables multi-domain communication in multi-root applications
  - Multiple non-transparent bridge functions
  - Multi-port timing domain and spread spectrum clock support
  - Multicast
  - Dual DMA controllers





## Comprehensive Portfolio from the Leader in PCI Express Solutions

### **PCI Express® Switches**

Part Number	PCIe Specification	Lanes	Ports	Switch Partitions (Multi-root)	NTB Ports	DMA Controllers	Multicast	Multi-Domain Clocking	Package Size (mm)	
89H32NT24AG2	2	32	24	8	8	2		8	23 x 23	
89H32NT8AG2	2	32	8	8	8	2			23 x 23	
89H24NT6AG2	2	24	6	6	6	2		6	23 x 23	
89H24NT24G2	2	24	24	8	8	2	Yes	2	23 x 23	
89H16NT16G2	2	16	16	4	4	2		2	19 x 19	
89H12NT12G2	2	12	12	3	3	2		2	19 x 19	
89HPES64H16G2	2	64	16	16			N/A	N/A	35 x 35	
89HPES48H12G2	2	48	12	12					27 x 27	
89HPES32T8G2	2	32	8			81/4			23 x 23	
89HPES24T6G2	2	24	6						19 x 19	
89HPES24T3G2	2	24	3						19 x 19	
89HPES16T4G2	2	16	4						23 x 23	
89HPES12T3G2	2	12	3	- N/A 	N/A	N/A	N/A	IN/A	N/A	19 x 19
89HPES6T6G2	2	6	6							19 x 19
89HPES8T5A	1	8	5							15 x 15
89HPES5T5	1	5	5							15 x 15
89HPES4T4	1	4	4							
89HPES3T3	1	3	3						10 x 10	

Additional products and information available — idt.com/go/PCleSwitches

### **PCI Express Bridges**

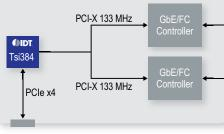
### PCIe® to PCI and PCI-X Bus Standards

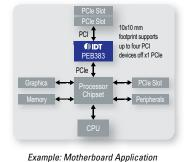
To complement the switch products, IDT offers bridges to connect PCIe<sup>®</sup> to the PCI and PCI-X bus standards. A PCIe bridge is used for bridging devices that use the PCI/X interface to provide a PCIe connection to a host processor or root complex. Applications include PCIe adapter cards, embedded computing, and motherboards to provide connection to PCI/X devices or additional PCI/X expansion slots.

### FEATURES

- Compliant to PCIe 1.1 specification
- Low latency & high throughput features
- Proven interoperability
- Small footprint packages
- Simple power supply requirements
- Comprehensive design tools

Contact an IDT representative for details on pin-compatibility with comparable solutions.





### Example: Storage HBA

Part Number	PCIe I/F	PCI Speed (MHz)	External Master Support	Power	Package (mm)
89HPEB383	x1 Gen1	32/66	4	450 mW	14 x 14 QFP 10 x 10 QFN
Tsi381	x1 Gen1	32/66	4	700 mW	13 x 13 PBGA
Tsi382	x1 Gen1	32/66	4	700 mW	20 x 20 QFP 10 x 10 PBGA
Tsi384	x4 Gen1	64/133	4	1.3 W	17 x 17 PBGA
Tsi340		32/66	4	500 mW	23 x 17 QFP
Tsi350	N/A	32/66	9	1.0 W	31 x 31 QFP 17 x 17 BGA
Tsi352		32/66	4	500 mW	32 x 32 QFP
	89HPEB383 Tsi381 Tsi382 Tsi384 Tsi340 Tsi350	89HPEB383         x1 Gen1           Tsi381         x1 Gen1           Tsi382         x1 Gen1           Tsi384         x4 Gen1           Tsi340	Part Number         PCIe I/F         (MHz)           89HPEB383         x1 Gen1         32/66           Tsi381         x1 Gen1         32/66           Tsi382         x1 Gen1         32/66           Tsi384         x4 Gen1         64/133           Tsi340         32/66         32/66           Tsi350         N/A         32/66	Part Number         PCIe I/F         (MHz)         Master Support           89HPEB383         x1 Gen1         32/66         4           Tsi381         x1 Gen1         32/66         4           Tsi382         x1 Gen1         32/66         4           Tsi382         x1 Gen1         32/66         4           Tsi384         x4 Gen1         64/133         4           Tsi340	Part Number         PCIe I/F         (MHz)         Master Support         Power           89HPEB383         x1 Gen1         32/66         4         450 mW           Tsi381         x1 Gen1         32/66         4         700 mW           Tsi382         x1 Gen1         32/66         4         700 mW           Tsi384         x4 Gen1         64/133         4         1.3 W           Tsi340

Additional products and information available — idt.com/go/PCleBridges

IDT and the IDT Logo are registered trademarks or trademarks of Integrated Device Technology, Inc., in the United States and other countries. All other trademarks are the property of their respective owners. © 2011-2017. Integrated Device Technology, Inc. All Rights Reserved.

### OV\_PCIExpressSolutions\_REVE1\_0417

PCI EXPRESS SOLUTIONS OVERVIEW 4