

Chipsmall Limited consists of a professional team with an average of over 10 year of expertise in the distribution of electronic components. Based in Hongkong, we have already established firm and mutual-benefit business relationships with customers from, Europe, America and south Asia, supplying obsolete and hard-to-find components to meet their specific needs.

With the principle of "Quality Parts, Customers Priority, Honest Operation, and Considerate Service", our business mainly focus on the distribution of electronic components. Line cards we deal with include Microchip, ALPS, ROHM, Xilinx, Pulse, ON, Everlight and Freescale. Main products comprise IC, Modules, Potentiometer, IC Socket, Relay, Connector. Our parts cover such applications as commercial, industrial, and automotives areas.

We are looking forward to setting up business relationship with you and hope to provide you with the best service and solution. Let us make a better world for our industry!



# Contact us

Tel: +86-755-8981 8866 Fax: +86-755-8427 6832

Email & Skype: info@chipsmall.com Web: www.chipsmall.com

Address: A1208, Overseas Decoration Building, #122 Zhenhua RD., Futian, Shenzhen, China







#### Features/Benefits

- Multi-pole and multi-position
- Shorting and non-shorting contacts available
- Low level and power capability
- PCB mounting

#### Typical Applications

- Security alarm systems
- Medical equipment
- Computer servers



c Tus

#### **Specifications**

CONTACT RATING: Q contact material: Switch-2.5 AMPS @ 125 V AC; 350 mA @ 125 V DC (UL/CSA). Carry-5 AMPS continuous. See page L-33 for additional ratings.

ELECTRICAL LIFE: 15,000 make-and-break cycles at full load up to 300,000 detent operations.

CONTACT RESISTANCE: Below 20 m  $\Omega$  typ. initial @ 2-4 V DC, 100 mA, for both silver and gold plated contacts.

INSULATION RESISTANCE:  $10^9~\Omega$  min.

DIELECTRIC STRENGTH: 1,000 Vrms min. @ sea level.

OPERATING TEMPERATURE: -30°C to 85°C.

INDEXING: 30°: 2-4 positions, 45° or 90°: 2-3 positions.

STATIC RESISTANCE: Anti-static models exceed 20 KV DC static resistance @ sea level, lock body to terminals.

#### **Materials**

LOCK: Zinc alloy with stainless steel facing.

KEYS: Two nickel plated brass keys with code number.

SWITCH HOUSING: Glass filled 6/6 nylon (UL 94V-0).

MOVABLE CONTACT: Q contact material: Coin silver, silver plated. See page L-38 for additional contact materials.

STATIONARY CONTACTS & TERMINALS: Q contact material: Brass, silver plated. See page L-33 for additional contact materials.

MOUNTING NUT: Zinc alloy.

DRESS NUT: Brass, nickel plated.

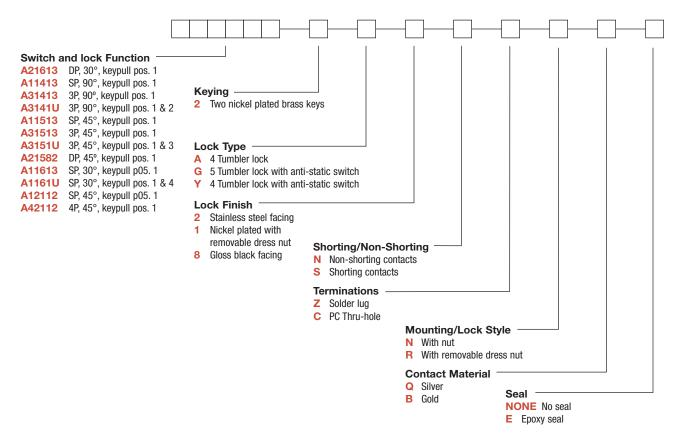
TERMINAL SEAL: Epoxy.

NOTE: Any models supplied with Q or B contact material are RoHS compliant.

**NOTE:** Specifications and materials listed above are for switchlocks with standard options. For information on specific and custom switchlocks, consult Customer Service Center.

#### **Build-A-Switch**

To order, simply select desired option from each category and place in the appropriate box. Available options are shown and described on pages L–30 through L–33. For additional options not shown in catalog, consult Customer Service Center.











## 4 & 5 Tumbler 1-4 Pole Switchlocks

## SWITCH AND LOCK FUNCTION

		CONNECTED TERMINALS						
NO. POLES	MODEL NO.	POS. 1	POS. 2	POS. 3	POS. 4	KEY PULL POSITIONS	LOCK CONFIGURATION	INDEXING
SP 3P	A11413 * A31413	A-1 A-1, B-5, C-9	A-4 A-4, B-8, C-12			Position 1	POS. 1	90°
3P	A3141U	A-1, B-5, C-9	A-4, B-8, C-12			Positions 1 & 2	POS. 1	30
SP 3P	A11513 * A31513	A-1 A-1, B-5, C-9	A-2 A-2, B-6, C-10	A-4 A-4, B-8, C-12		Position 1	POS. 1	
3P	A3151U	A-1, B-5, C-9	A-2, B-6, C-10	A-4, B-8, C-12		Positions 1 & 3	POS. 1	45°
DP	A21582	A-4, C-10	A-5, C-11	A-2, C-8		Position 1	POS. 1	
SP DP	A11613 * A21613	A-1 A-1, C-7	A-2 A-2, C-8	A-3 A-3, C-9	A-4 A-4, C-10	Position 1	POS. 1	30°
SP	A1161U *	A-1	A-2	A-3	A-4	Positions 1 & 4	POS. 1	
SP 4P	A12112 * A42112		A-2 A-2, B-5, C-8, D-11			Position 1	POS. 1	45°

### LEGEND

- = Detent Positions (30°, 45° or 90°)
- Exercise the second of the second of



\*NOTE: Switchlock models A114XX, A115XX, A116XX and A12112 with 'C' terminations have additional terminal no. 8 as switch support only. This terminal is not connected electrically inside switch.

All models c with all options when ordered with 'Q' contact material.

AX14 models not available with 'S' shorting contacts.

#### TERMINAL NUMBERS





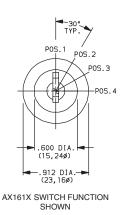
4P MODEL

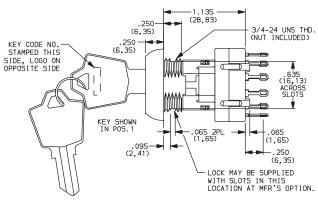
3P MODEL

SP MODEL (omit terminals B, C & D) DP MODEL (omit terminals B & D)

Terminal numbers molded on housing bottom.







1.031 DIA (25,19ø)

TERMINAL NOS.

TERMINAL NOS. MOLDED ON HOUSING

Part number shown: A116132Y2NZNQ

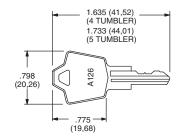






OPTION CODE	KEYING OPTIONS	CODE NO. ON KEY	CODE NO. ON LOCK	
2	2 NICKEL PLATED BRASS KEYS	YES	NO	

NOTE: All orders keyed alike, standard. For more than one key code, replacement keys, or other special features, consult Customer Service Center.



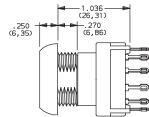
Key part number: 115140126

NOTE: Key head shape subject to change without notice.

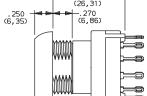
## LOCK TYPE

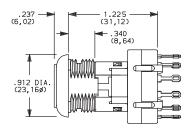
4 TUMBLER LOCK WITH REMOVABLE DRESS NUT

5 TUMBLER LOCK WITH ANTI-STATIC SWITCH



4 TUMBLER LOCK WITH ANTI-STATIC SWITCH





Not available with AX23 models.

.237 —> (6,02)	1.135
.912 DIA. (23,16¢)	.250 (6,35)

AVAILABLE OPTION COMBINATIONS					
LOCK	MOUNTING STYLES				
TYPES	N	R			
G	•				
Α		•			
Υ	•				

NOTE: For available option combinations, see page L-38.

## LOCK FINISH

2 STAINLESS STEEL

1 NICKEL GLOSS BLACK







AVAILABLE OPTION COMBINATIONS						
FINISH	LOCK TYPES			MOUNTING STYLES		
OPTIONS	G	Α	Υ	N	R	
1		•			•	
2	•		•	•		
8	•	•	•		•	

NOTE: For available option combinations, see page M-38.

## **SHORTING/NON-SHORTING**

----

NON-SHORTING CONTACTS (break-before-make)

SHORTING CONTACTS (make-before-break)

Not available with AX14 models.



Dimensions are shown: Inch (mm) Specifications and dimensions subject to change



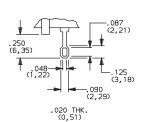
www.ck-components.com

## **A Series**

## 4 & 5 Tumbler 1-4 Pole Switchlocks

### TERMINATIONS ----

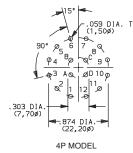
Z SOLDER LUG

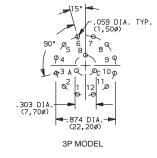


020 THK. (0,51)

PC THRU-HOLE

PC MOUNTING

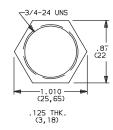




SP MODEL (omit terminals B, C ,D) DP MODEL (omit terminals B & D)

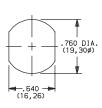
## MOUNTING/LOCK STYLE

WITH NUT



Nut part number: 937C00000

PANEL MOUNTING



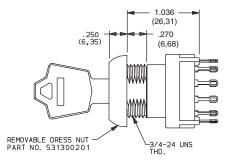
REMOVABLE DRESS NUT



Switchlock





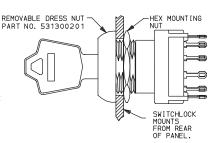




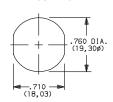
TYPICAL INSTALLATION

Install hex nut with enough clearance to allow for dress nut and panel. Place switch through cutout in rear of panel. Install and tighten dress nut by hand, then tighten hex nut.

Always tighten assembly with back of panel hex nut to avoid damaging front of panel.







Third Angle



### MOUNTING/LOCK STYLE



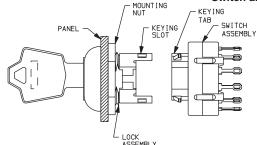


#### **Mounting Information (All Models)**

MOUNTING	PANEL THICKNESS			
STYLES	A & Y LOCK TYPES	G LOCK TYPES		
N	.105 (2,67) max.	.195 (4,95) max.		
R	.125 (3,18) max.	.215 (5,46) max.		

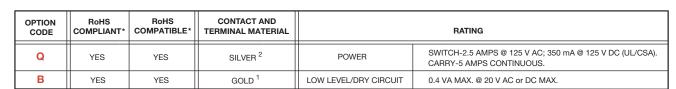
AVAILABLE OPTION COMBINATIONS						
MOUNTING	LOCK FINISHES			LOCK TYPES		
STYLES	1	2	8	G	Α	Υ
N		•	•	•		•
R	•		•		•	

#### **Switch and Lock Assembly Instructions**



- 1. Place lock assembly in mounting hole on panel, secure with mounting nut.
- 2. Align keying tab on switch assembly with keying slot on lock assembly.
- 3. Snap assemblies together.
- 4. Switch installation is permanent. Switch cannot be removed from lock after assembly. Attempting to separate switch and lock may cause damage to switchlock.

### CONTACT MATERIAL



<sup>&</sup>lt;sup>1</sup> MOVABLE CONTACT: Copper alloy, with gold plate over nickel plate. STATIONARY CONTACTS & TERMINALS: Brass, with gold plate over nickel plate.

\* Note: See Technical Data section of this catalog for RoHS compliant and compatible definitions and specifications.

All models

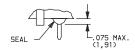


with all options when ordered with 'Q' contact material.

#### SEAL

NONE NO SEAL

FPOXY SEAL



## **AVAILABLE HARDWARE**



Kev Code: A126 4 TUMBLER

PART NO. (ONE KEY) 115140126

Material: Brass Finish: Nickel plate Kev Code: D001 5 TUMBLER

PART NO. (ONE KEY)

115441001

Material: Brass Finish: Nickel plate





Third Anale



MOVABLE CONTACT: Coin silver, silver plated.
 STATIONARY CONTACTS & TERMINALS: Brass, silver plated (standard with all termination options).