imall

Chipsmall Limited consists of a professional team with an average of over 10 year of expertise in the distribution of electronic components. Based in Hongkong, we have already established firm and mutual-benefit business relationships with customers from, Europe, America and south Asia, supplying obsolete and hard-to-find components to meet their specific needs.

With the principle of "Quality Parts, Customers Priority, Honest Operation, and Considerate Service", our business mainly focus on the distribution of electronic components. Line cards we deal with include Microchip, ALPS, ROHM, Xilinx, Pulse, ON, Everlight and Freescale. Main products comprise IC, Modules, Potentiometer, IC Socket, Relay, Connector. Our parts cover such applications as commercial, industrial, and automotives areas.

We are looking forward to setting up business relationship with you and hope to provide you with the best service and solution. Let us make a better world for our industry!



Contact us

Tel: +86-755-8981 8866 Fax: +86-755-8427 6832 Email & Skype: info@chipsmall.com Web: www.chipsmall.com Address: A1208, Overseas Decoration Building, #122 Zhenhua RD., Futian, Shenzhen, China



OMRON Miniature Rocker Switch

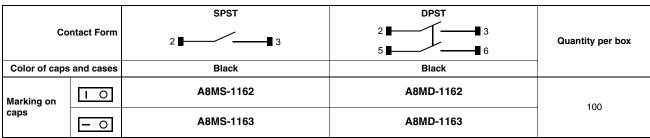
Miniature Rocker Switch for High Capacity Switching

- Miniature size with High current 16A switching.
- Easy to mount by snap fitting.
- UL and cUL standard approved. Conforms to EN standards.

Ro⊦		
^	Caution	

Refer to Precautions

■List of Models



Ratings

Rated load	Non-inductive	Inductive	
	Resistive load	Inductive load	Motor load
125 VAC	16 A	16 A	10 A
250 VAC	16 A	16 A	10 A

Note: 1. The inductive load has a power factor of 0.7 minimum (AC).

2. The motor load has an impulse current 6 times the normal current.

3. The above ratings were tested under the following conditions:

(1) Ambient temperature: 20 ± 2 °C

(2) Ambient humidity: 65±5 %RH(3) Switching frequency: 7 times/min.

■Characteristics

Inductive ■Approved Safety Standards ive load Motor load UL, cUL (UL1054/CSA C22.2 No. 55) 16A 125 VAC, 16A 250 VAC

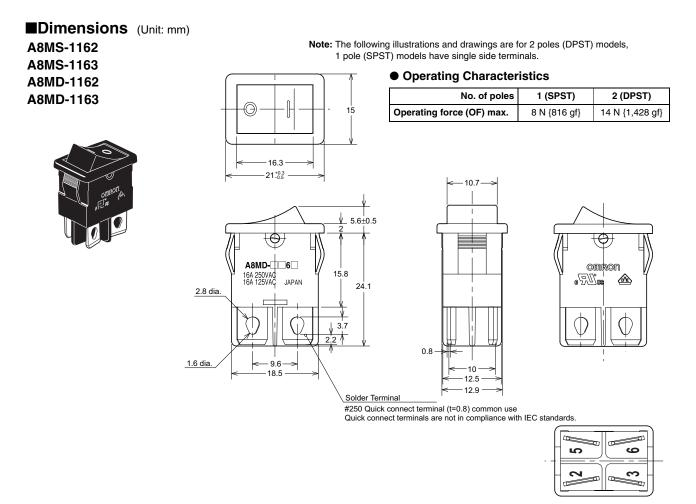
VDE (EN61058-1)

16A 125 VAC, 16A 250 VAC Note: Quick connect terminals are not in compliance with IEC standards.

Permissible operating	Mechanical	20 operations / min max.		
frequency	Electrical	7 operations / min max.		
Insulation resistance		100 M Ω min. (at 500 VDC with insulation tester)		
Contact resistance (initial value)		20 mΩ max. (6 to 8 VDC, 1 A, voltage drop method)		
Dielectric strength	Between terminals of the same polarity	2,000 VAC 50/60Hz, for 1min		
	Between terminal and case ground	4,000 VAC 50/60Hz, for 1min		
Vibration resistance	Malfunction	10 to 55 Hz, 1.5-mm double amplitude		
Shock resistance	Malfunction	1,000 m/s ² max.		
Durability	Mechanical	50,000 operations min.		
	Electrical	10,000 operations min.		
Inrush current		117 A max.		
Degree of protection		IEC IP40		
Ambient operating temperature		- 25 to +55 °C (at ambient humidity of 60 % max.) (with no icing or condensation)		
Ambient operating humidity		25 to 85 %RH (at +15 to 35 °C)		
Weight		4.5 g (SPST), 5.9 g (DPST)		

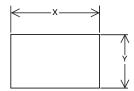


OMRON

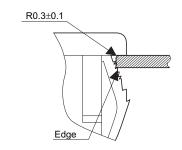


Note: Unless otherwise specified, a tolerance of ±0.3 mm applies to all dimensions.

Panel Cutout



Panel thickness (mm)	X (mm)	Y (mm)
0.75 to 1.25	19.2 ^{+0.1}	
1.26 to 2.00	19.4 ^{+0.1}	12.9 ^{+0.1}
2.01 to 3.00	19.8 ^{+0.1}	



Process the above-mentioned R on the mounting hole side of panel, or be sure that the Play R is on the operation side of panel when using. Be sure that the Edge is on the reverse side of panel when processing.

■Precautions

Be sure to read the Safety precautions common to all Rocker Switches for correct use.

Application examples provided in this document are for reference only. In actual applications, confirm equipment functions and safety before using the product.
Consult your OMRON representative before using the product under conditions which are not described in the manual or applying the product to nuclear control systems, railroad systems, aviation systems, vehicles, combustion systems, medical equipment, amusement machines, safety equipment, and other systems or equipment that may have a serious influence on lives and property if used improperly. Make sure that the ratings and performance characteristics of the product provide a margin of safety for the system or equipment, and be sure to provide the system or equipment with double safety mechanisms.

Note: Do not use this document to operate the Unit.

OMRON Corporation

Electronic and Mechanical Components Company

Contact: www.omron.com/ecb

Cat. No. A175-E1-05 1014(0207)(O)